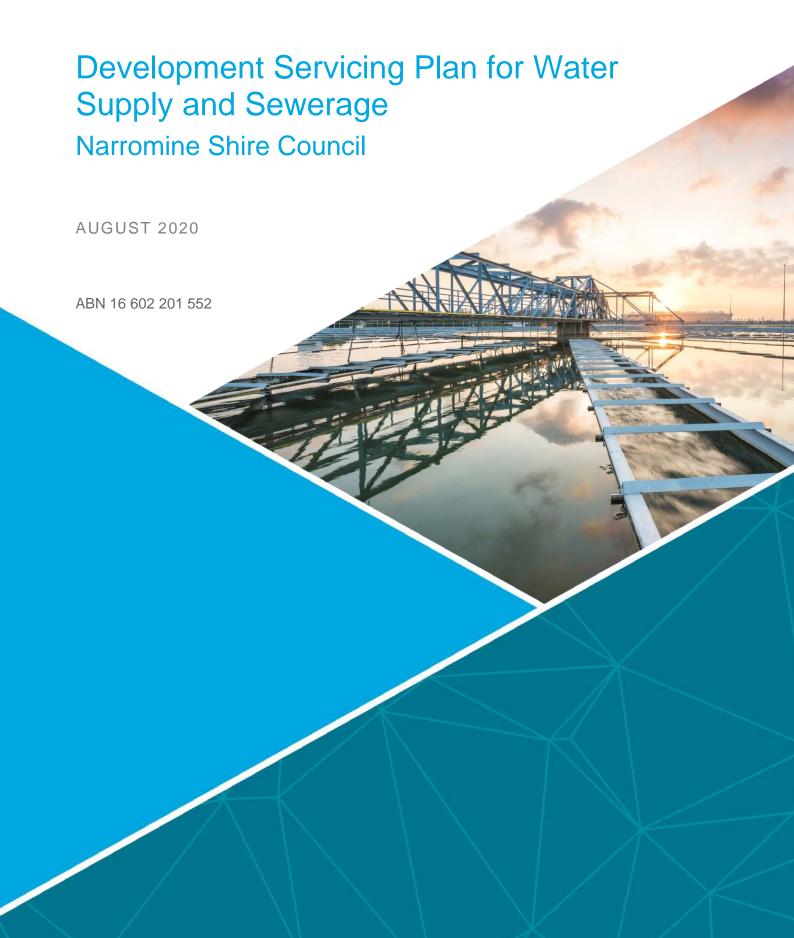
# hunterh<sub>2</sub>0



# **Report Details**

**Report** Development Servicing Plan for Water Supply and Sewerage

Title

Project No. 5375 Status Final

**File** \\ho-fs1\projects\Narromine Shire Council\5375 Development Servicing Plans\2.

**Location** Tasks\6.Report\Narromine DSP (Final).docx

Enquiries Naomi Schipanski

P: (02) 4941 4897

E: info@hunterh2o.com.au

# **Document History and Status**

Revision	Report Status	Prepared by	Reviewed by	Approved by	Issue Date
Α	Draft for Audit	Naomi Schipanski	Angela Dwyer	Angela Dwyer	20/12/2019
В	Final Draft	Naomi Schipanski	Angela Dwyer	Angela Dwyer	13/02/2020
С	Final	Naomi Schipanski	Angela Dwyer	Angela Dwyer	26/08/2020

#### Copyright © Hunter H2O Holdings Pty Limited 2020

The concepts and information contained in this document are the property of Hunter H2O Holdings Pty Limited for the sole use of the nominated client. Use or copying of this document without the written permission of Hunter H2O constitutes an infringement of copyright.



# Summary

This Development Servicing Plan (DSP) covers water supply and sewerage developer charges for the Narromine Shire Council Local Government Area.

This DSP has been prepared in accordance with the 2016 Developer Charges Guidelines for Water Supply, Sewerage and Stormwater issued by the Minister for Lands and Water, pursuant to section 306 (3) of the Water Management Act, 2000.

The area covered by each DSP, and the existing and proposed works serving the area, are shown on the plans in Section 13.

The timing and expenditure for works serving the area covered by each DSP are shown in Section 15 and

Levels of service to be provided in each DSP area are summarised in Section 5.

The water supply and sewerage developer charges for the areas covered by this DSP document have been determined as follows:

	DSP Name	Developer Charge (\$ per ET)	Cross-subsidy: resulting increase in the Typical Residential Bill
Water Supply	Narromine	\$3,000	2.06%
Sewerage	Narromine	\$3,500	3.35%

Developer charges relating to this DSP will be reviewed after a period of 4 to 8 years, in accordance with the guidelines. In the period between any review, developer charges will be adjusted annually on the basis of the movements in the CPI for Sydney, excluding the impact of GST.

The developer shall be responsible for the full cost of the design and construction of water supply and sewerage reticulation works within subdivisions.

Background information containing all the critical data including calculation models behind each DSP is available on request.



# Contents

1	ı	Introduction	1
2	,	Administration	2
	2.1	1 DSP Name and Area Covered	2
	2.2	2 Payment of Developer Charges	2
	2.3	3 Dispute Resolution	2
3	l	Demographic and Land Use Planning Information	3
	3.1	1 Growth Projections	3
	3.2	2 Land Use Information	4
4	١	Water Supply and Sewerage Infrastructure	5
	Wa	/ater Supply	5
	Se	ewerage	5
	4.1	1 Existing Capital Costs	5
	4.2	2 Future Capital Works Program	5
	4.3	3 Reticulation Works	5
5	ı	Levels of Service	6
	5.1	1 Water Supply	6
	5.2	2 Sewerage	8
6	ı	Design Parameters	10
	6.1	1 Water Supply	10
	6.2	2 Sewerage	10
7	ı	Developer Charges Calculation – Water Supply	11
	7.1	1 Summary	11
	7.2	2 Service Areas	11
	7.3	3 Equivalent Tenements (ETs)	11
	7.4	4 Capital Charge	12
	7.5	5 DSP Area	13
	7.6	6 Reduction Amount	13
	7.7	7 Cross-Subsidy	14
8	I	Developer Charges Calculation – Sewerage	16
	8.1	1 Summary	16
	8.2	2 Service Areas	16
	8.3	3 Equivalent Tenements (ETs)	16
	8.4	4 Capital Charge	17
	8.5		
	8.6	6 Reduction Amount	18
	8.7		
9		Reviewing/ Updating of Developer Charges	
1(		Background Document	
1		Other DSPs and Related Contribution Plans	



12	Glossary	24
13	Plans	1
14	Calculation of ETs	2
15	Existing Capital Costs	3
16	Future Capital Works Program	4
17	Calculation of the Capital Charge	5
18	Calculation of the Reduction Amount	6
19	Cross-Subsidy Calculations	7
Та	ables	
Tab	ble 3-1 Growth Projections	3
	ble 5-1 Levels of Service for Water Supply	
Tab	ble 5-2 Levels of Service for Sewerage Schemes	8
Tab	ble 7-1 Summary of Proposed Water Supply Developer Charges (Water Supply)	11
Tab	ole 7-2 ET Projections for Water Supply	11
Tab	ble 7-3 Capital Charge Calculation for Water Supply	13
Tab	ole 7-4 Calculation of the Reduction Amount for Water Supply	13
Tab	ble 7-8 Developer Charge Options and Cross-Subsidy	15
Tab	ble 7-9 Impact of Cross-subsidies on Annual Water Bill	15
Tab	ole 8-1 Summary of Proposed Sewerage Developer Charges	16
Tab	ble 8-2 Basis of Determining Service Areas	16
Tab	ole 8-3 ET Projections for Sewerage	16
Tab	ble 8-4 Capital Charge Calculation for Sewerage	18
Tab	ole 8-7 Calculation of the Reduction Amount for Sewerage	18
Tab	ole 7-8 Developer Charge Options and Cross-Subsidy	20
Tah	nle 8-7 Impact of Cross-subsidies on Appual Sewer Bill	20



# 1 Introduction

Section 64 of the *Local Government Act, 1993* enables a local government council to levy developer charges for water supply, sewerage and stormwater. This derives from a cross-reference in that Act to Section 306 of the *Water Management Act 2000*.

A Development Servicing Plan (DSP) details the water supply, sewerage and/or stormwater developer charges to be levied on development areas utilising a water utility's water supply, sewerage and/or stormwater infrastructure.

This DSP covers water supply and sewerage developer charges for areas served by Narromine Shire Council (NSC). Stormwater charges are covered under a separate plan.

This DSP has been prepared in accordance with the 2016 Developer Charges Guidelines for Water Supply, Sewerage and Stormwater issued by the Minister for Lands and Water, pursuant to section 306 (3) of the *Water Management Act*, 2000.

This DSP document supersedes any other requirements related to water supply and sewerage developer charges for the areas covered by this DSP. This DSP takes precedence over any of Council's code or policies where there are any inconsistences relating to water supply and sewerage developer charges.



# 2 Administration

#### 2.1 DSP Name and Area Covered

The basis for defining the DSP area boundaries is the existing and future development served by the Narromine water supply and sewerage schemes.

Separate DSPs were considered for the water supply schemes which supply the villages of Trangie and Tomingley, and for the sewerage scheme which services the village of Trangie. However, there is minimal expected population growth, and no planned infrastructure works for these areas within the 30-year planning period. As such, it was determined that a DSP was not required for the Trangie and Tomingley water supply and the Trangie STP service area.

There are no development areas of over 500 lots or areas serviced by alternative technologies.

	DSP Name	Area Covered
Water Supply	Narromine	The area covered by this DSP is shown on Plan 1 in Section 13. The basis for defining the DSP boundaries is an area serviced by a separate water supply scheme
Sewerage	Narromine	The area covered by this DSP is shown on Plan 2 in Section 13. The basis for defining the DSP boundaries is an area serviced by a separate sewerage scheme

### 2.2 Payment of Developer Charges

Developer charges will be determined and levied in accordance with the provisions of this DSP document at the time of considering an application for a compliance certificate under Section 305 of the *Water Management Act 2000* or a construction certificate under section 109 of the *Environmental Planning and Assessment Act 1979* or at the time of issuing a notice or other form of written advice, e.g. Under the *SEPP (Exempt and Complying Development Codes) 2008*.

The time limit for payment of developer charges will be included in the notice of determination or will be advised to the developer by a separate notice. The amount of any developer charges not paid within the specified time limit will lapse. Any subsequent determination of developer charges will be made in accordance with Council's then current DSP.

# 2.3 Dispute Resolution

Disputes will be resolved in accordance with Section 2.9 of the Guidelines. NSC is not a member of the Electricity and Water Ombudsman (EWON).

### Demographic and Land Use Planning Information 3

#### **Growth Projections** 3.1

Growth projections for the number of water supply and sewerage ETs are shown in Table 3-1. These projections are from the present year to 2047/48 i.e. a 30-year planning horizon. The number of Equivalent Tenements (ETs) in January 1996 (i.e. year 1995/96) are also indicated. ET calculations are included in Sections 7.3 and 8.3 of the DSP document.

Table 3-1 Growth Projections

	Water Supply		Sewerage	
Year	Number of ETs	Number of new ETs	Number of ETs	Number of new ETs
1995/96	3,542		1,581	
To end of 2018/19	3,542	0	1,581	0
2019/20	3,551	9	1,585	4
2020/21	3,560	9	1,589	4
2021/22	3,569	9	1,593	4
2022/23	3,578	9	1,597	4
2023/24	3,587	9	1,601	4
2024/25	3,596	9	1,605	4
2025/26	3,605	9	1,609	4
2026/27	3,614	9	1,613	4
2027/28	3,623	9	1,617	4
2028/29	3,632	9	1,621	4
2029/30	3,641	9	1,625	4
2030/31	3,650	9	1,629	4
2031/32	3,659	9	1,633	4
2032/33	3,668	9	1,637	4
2033/34	3,678	9	1,641	4
2034/35	3,687	9	1,645	4
2035/36	3,696	9	1,650	4
2036/37	3,705	9	1,654	4
2037/38	3,715	9	1,658	4
2038/39	3,724	9	1,662	4
2039/40	3,733	9	1,666	4

	Water Supply		Sewerage	
2040/41	3,742	9	1,670	4
2041/42	3,752	9	1,675	4
2042/43	3,761	9	1,679	4
2043/44	3,771	9	1,683	4
2044/45	3,780	9	1,687	4
2045/46	3,789	9	1,691	4
2046/47	3,799	9	1,696	4
2047/48	3,808	9	1,700	4
2048/49	3,818	10	1,704	4

#### Land Use Information 3.2

This DSP document should be read in conjunction with the Narromine Local Environmental Plan (LEP) 2011.



# 4 Water Supply and Sewerage Infrastructure

### Water Supply

The Narromine water supply scheme has been in operation since 1930. The scheme draws its water from 5 groundwater bores with a combined capacity of 11.7 ML/day.

The scheme has approximately 47 km of watermains ranging in diameter from 75 mm to 300 mm. Two reservoirs, with a combined capacity of 8.1 ML, supply the town.

# Sewerage

The Narromine sewage treatment plant (STP) consists of a multi-pond oxidation sewage treatment plant (STP), which generates secondary treated effluent using a series of three ponds (two oxidation ponds and one maturation pond), a 160 ML effluent storage pond and an effluent irrigation system consisting of a pump station drawing from the effluent storage pond to supply a 45 ha centre pivot irrigator.

#### **Existing Capital Costs** 4.1

The estimated MEERA capital cost of water supply and sewerage capital works (including backlog works) servicing the areas covered by this DSP document are shown in Section 15. Note that only those assets constructed in the last 30 years are included.

#### 4.2 Future Capital Works Program

The timing and expenditure for water supply and sewerage capital works (including backlog works) servicing the area covered by this DSP document are shown in section 16.

#### **Reticulation Works** 4.3

The developer shall be responsible for the full cost of the design and construction of water supply and sewerage reticulation works within subdivisions.

#### Levels of Service 5

System design and operation are based on providing the following levels of service (LOS). Typical levels of service are outlined below. Further information on levels of service is available from:

- Strategic Business Plan Water Supply and Sewerage Businesses (Narromine Shire Council, 2013);
- NSW Water and Sewerage Strategic Business Planning Guidelines, NSW Office of Water, July 2011, (available at www.water.nsw.gov.au).

Community consultation was undertaken on the current levels of service during the preparation of Council's current strategic business plans.

#### 5.1 Water Supply

The LOS for water supply are outlined in Table 5-1. The LOS that apply to NSC's water supply schemes are the targets that Council aims to meet. Achieving the target LOS is Council's primary objective however they are not intended as a formal customer contract.

Table 5-1 Levels of Service for Water Supply

Description	Unit	Target Level of Service
Availability of Service		
Normal Quantity Available:		
Domestic Peak Day	L/ET/day	<5,000
Domestic Annual Consumption	kL/ET/year	< 215
Total Annual Consumption	ML/year	<660
Total Peak Daily Consumption	ML/day	< 5,000
Service Provision:		
Fire Fighting:		
Compliance with the Water Supply Investigation Manual (AS 2419.1 classifications 2,3,4 & p with floor area less than 1,000m²)	% urban area served	100%
Pressure:		
Minimum pressure when delivering 0.1 L/s	Metres	>12
Consumption Restrictions in Droughts:		
Long run of proportion of time with water restrictions applied	%	<5%
Average frequency of restriction events	< 1 event per 10 years	< 1 event per 10 years
Supply capacity during worst recorded drought	% of normal demand	90%
Response Time to Service Interruptions (defined as time	a to have atoff on aita to a	ammanaa raatifiaatiar

Response Time to Service Interruptions (defined as time to have staff on-site to commence rectification after notification of problem)

Priority 1 (Failure to maintain continuity or quality of supply to a large number of customers or to a critical user at a critical time)



Description	Unit	Target Level of Service
All Customers		
- During working hours	Minutes	60
- Out of working hours	Minutes	120
Priority 2 (Failure to maintain continuity or quality of supply to a small number of customers or to a noritical time)		
All Customers		
- During working hours	Minutes	180
- Out of working hours	Minutes	240
Priority 3 (Failure to maintain continuity or quality of supply	to a single customer)	
- All customers:	Working Days	30
Priority 4 (Minor problem or complaint that can be dealt wit	h at a mutually convenier	nt time)
- All customers	Working Days	14
Catastrophe		
- All customers	Immediate Action	Immediate Action
CUSTOMER FEEDBACK/ COMPLAINTS:		
Response Time for Feedback/ Complaints		
Percentage of calls answered by the operator within 30 seconds	%	100
General complaints and inquiries: - Written complaints - Personal/oral complaints  Note: Times apply for 95% of complaints	Working days Working days	10 1
WATER QUALITY (Potable Water)	I	
(Should meet ADWG, NHMRC & AWRCM 2011)		
Microbiological Parameters:		
Total coliforms	CFU/100 mL	0
E-coliforms	CFU/100 mL	0
Sampling frequency	Samples/week	1
Physio-chemical Parameters:		
рН	Unit	6.5 – 8.5
Colour	HU	< 15
Turbidity	NTU	< 5.0
Fluoride	Mg/L	<1.5



Description	Unit	Target Level of Service
Free available Chlorine (reticulation)	Mg/L	0.6 – 4.1
Iron	Mg/L	< 0.3
Manganese	Mg/L	< 0.5
Sampling and analysis frequency	Samples/Wk	1
Percentage Compliance with ADWG NHMRC & NHMMC 2011		
Zone achieving compliance with:	No./Total No. of zones	
- Physical parameters	%	100
- Chemical parameters	%	100
- Faecal Coliforms	%	100

#### 5.2 Sewerage

The LOS that apply to NSC's sewerage schemes are the targets that Council aims to meet. They are not intended as a formal customer contract. Council's current LOS for sewerage are outlined in Table 5-2.

Table 5-2 Levels of Service for Sewerage Schemes

Table 5-2 Levels of Service for Sewerage Schemes				
Description	Unit	Target Level of Service		
Availability of Service	Availability of Service			
Connections for domestic sewerage		Available to all houses, units or businesses in the defined service area		
Trade waste acceptance		In accordance with approval conditions for each discharger		
Average system failures				
Control, expected (overflows)	Frequency	<2 per year		
Controlled, unexpected (flow relief	Frequency	< 1 per 5 years		
Uncontrolled, unexpected - Private property - Public property –		<1 per 200 allotments / year		
sensitive areas e.g. Main street - Public property – other		< 1 per 5 years		
areas		<1 per 10km main per years		
95 <sup>th</sup> Percentile Response time to system faults				
(defined as time elapsed to have staff onsite to commence rectification of the problem)				
<b>Priority One</b> (Major spill, significant environmental or health impact, or affecting large number of consumers i.e. a major main)				



Description	Unit	Target Level of Service
During working hours	Minutes	60
During after hours	Minutes	120
<b>Priority Two</b> (Moderate spill, some consumers i.e. other mains)	e environmental or health impact, or a	affecting small number of
During working hours	Minutes	180
During after hours	Minutes	240
<b>Priority Three</b> (Minor spill, little endodours)	vironmental or health impact, or affec	cting a single property or as bad
Response time	Days	Next working day
Response time to customer com	plaints & inquiries of a general na	ture
(defined as a minor operational problem, complaint or enquiry, which can be dealt with at a mutually convenient time)		
Time to advise customer of intended action	Working Days	Respond to 95% of written complaints within 10 working days Respond to 95% of personal
		complaints in 2 working days
Odours/Vectors		
No of incidents annually that result in complaints		<2
Impact to STP on surrounding resid	dents	
Max noise level above background noise	dB	<5
Odour not detectable outside the utilities buffer zone around the STP	Yes/No	Yes
Effluent discharge/biosolids manag	ement	
Meets statutory requirements	Yes/No	Yes



#### **Design Parameters** 6

#### Water Supply 6.1

Investigation and design of water supply system components is based on the Water Services Association of Australia "Water Supply Code of Australia WSA 03-2002 Version 2.3" with some modifications to reflect NSC's Levels of Service criteria.

#### 6.2 Sewerage

Investigation and design of sewerage system components is based on:

- Water Services Association of Australia "Gravity Sewerage Code of Australia WSA 02-2002 Version
- Water Services Association of Australia "Sewage Pumping Code of Australia WSA 04-2005 Version



# 7 Developer Charges Calculation - Water Supply

All new properties and properties with change in use which are subject to payment of water supply charges are liable for payment of developer charges for water supply. An ET is the basic unit to determine the demand that the development will place on the water supply system. One ET represents the equivalent demand from a single, detached residential dwelling. NSC uses the NSW Water Directorate's Guidelines for Determining Water ET Figures.

Credit for existing use is applied in the calculation of the ET loadings, as the developer charges are levied for additional ET loading only. For example, the first lot in a residential subdivision is exempt from developer charges where the lot is already connected to the water supply system. Properties not already rated for water supply do not receive the one lot credit.

### 7.1 Summary

The developer charges for the area covered by this DSP document area are summarised in Table 7-1.

Table 7-1 Summary of Proposed Water Supply Developer Charges (Water Supply)

DSP Area	Capital Charge (\$ per ET)	Reduction Amount (\$ per ET)	Calculated Maximum Developer Charge (\$ per ET)	Adopted Developer Charge (\$ per ET)
Narromine	10,762	2,590	8,172	3,000

These amounts have been calculated on the basis of the information presented in Sections 7.2 to 7.6.

### 7.2 Service Areas

The water supply service areas and the basis of determining the service areas are as follows:

Service Area	Basis of Determining the Service Area
Narromine	Area serviced by a separate water supply distribution system

# 7.3 Equivalent Tenements (ETs)

For each service area, the number of ETs to be served has been determined as the estimated annual water to be supplied to the service area divided by the volume of 1 ET. The average annual residential water consumption for 2017/18 was 292 kL per property although average consumption does vary between the towns. ET projections for each service area are shown in Table 7-2. The ETs in January 1996 are also provided.

Table 7-2 ET Projections for Water Supply

*	
Year	Narromine
1995/96	3,542
2018/19	3,542
2019/20	3,551
2020/21	3,560
2021/22	3,569
2022/23	3,578

Year	Narromine
2023/24	3,587
2024/25	3,596
2025/26	3,605
2026/27	3,614
2027/28	3,623
2028/29	3,632
2029/30	3,641
2030/31	3,650
2031/32	3,659
2032/33	3,668
2033/34	3,678
2034/35	3,687
2035/36	3,696
2036/37	3,705
2037/38	3,715
2038/39	3,724
2039/40	3,733
2040/41	3,742
2041/42	3,752
2042/43	3,761
2043/44	3,771
2044/45	3,780
2045/46	3,789
2046/47	3,799
2047/48	3,808
2048/49	3,818

ET calculation details for each service area are shown in Section 14.

#### 7.4 **Capital Charge**

The capital charge for each service area covered by this DSP document has been calculated using the NPV spreadsheet method.



Under the NPV spreadsheet method, the capital cost of relevant assets and projected ETs served in a service area are entered into a spreadsheet. These capital costs are only for the share of the asset capacity used in the service area. The PV of capital cost and the PV of new ETs are calculated, and the capital charge per ET is the PV of the capital cost divided by the PV of the ETs. A 3% discount rate was applied for pre-1996 infrastructure and a 5% discount rate was applied to post 1996 and future assets, in accordance with the DPI guidelines.

Calculation details for PV of ETs and PV of capital costs for each service area are shown in Section 17. The summary of the capital charge calculations is shown in Table 7-3.

Table 7-3 Capital Charge Calculation for Water Supply

Service Area	PV of New ETs for pre- 1996 assets @ 3%	PV of New ETs for post- 1996 assets @ 5%	PV of capital cost for pre-1996 assets @ 3% (\$)	PV of capital cost for post- 1996 assets @ 5% (\$)	Capital charge for pre- 1996 assets per ET (\$)	Capital charge for post-1996 assets per ET (\$)	Capital charge per ET (\$)
Narromine	89	45	2,396	481,417	27	10,735	10,762

#### **DSP** Area 7.5

No agglomeration of service areas is required as there is only one area.

#### 7.6 Reduction Amount

NSC has adopted the NPV of Annual Bills method to calculate the Reduction Amount. This method involves calculation of the PV of the future net income, which is the difference between the revenue from annual bills, and annual OMA cost, projected for new development over the next 30 years. This is divided by the PV of the new ETs over 30 years to give the reduction amount. NSC has a single tariff structure for all towns and villages. The reduction amount calculations are shown in Table 7-4. The annual bill and OMA costs were obtained from the TBL Water Supply Performance Report 2015/16 as this was the most recent available data at the time of preparation of the DSP, and are summarised below:

Annual bill at the commencement of the DSP = \$589 per ET OMA Cost at the commencement of the DSP = \$371 per ET Net income = Annual bill - OMA cost = \$218 per ET

Table 7-4 Calculation of the Reduction Amount for Water Supply

Year	Total ETs	New ETs	Cumulative new ETs	Net income from new ETs (\$)	PV of net income from new ETs (\$)	Reduction Amount (\$ per ET)
2018/19	3,542					
2019/20	3,551	9	9	\$1,929	\$380,629	\$2,590
2020/21	3,560	9	18	\$3,864		
2021/22	3,569	9	27	\$5,803		
2022/23	3,578	9	36	\$7,747		
2023/24	3,587	9	45	\$9,696		
2024/25	3,596	9	53	\$11,649		
2025/26	3,605	9	62	\$13,608		
2026/27	3,614	9	71	\$15,572		

Year	Total ETs	New ETs	Cumulative new ETs	Net income from new ETs (\$)	PV of net income from new ETs (\$)	Reduction Amount (\$ per ET)
2027/28	3,623	9	81	\$17,540		
2028/29	3,632	9	90	\$19,513		
2029/30	3,641	9	99	\$21,492		
2030/31	3,650	9	108	\$23,475		
2031/32	3,659	9	117	\$25,463		
2032/33	3,668	9	126	\$27,456		
2033/34	3,678	9	135	\$29,454		
2034/35	3,687	9	144	\$31,457		
2035/36	3,696	9	154	\$33,465		
2036/37	3,705	9	163	\$35,478		
2037/38	3,715	9	172	\$37,497		
2038/39	3,724	9	181	\$39,520		
2039/40	3,733	9	191	\$41,548		
2040/41	3,742	9	200	\$43,581		
2041/42	3,752	9	209	\$45,620		
2042/43	3,761	9	219	\$47,663		
2043/44	3,771	9	228	\$49,712		
2044/45	3,780	9	238	\$51,766		
2045/46	3,789	9	247	\$53,825		
2046/47	3,799	9	257	\$55,889		
2047/48	3,808	9	266	\$57,958		
2048/49	3,818	10	276	\$60,032		

#### 7.7 **Cross-Subsidy**

The cross-subsidy is the difference (%) between the annual bill with the calculated maximum developer charge and the proposed lower developer charge.

LWUs may elect to cap the developer charges for small villages in order to maintain affordability and to avoid 'stranded' assets in such villages. LWUs may also cap other developer charges to maintain affordability, subject to adopting a commercial developer charge which recovers a significant proportion of the capital cost of the infrastructure. NSC has decided to apply a cross subsidy to reduce the developer charges.

The cross-subsidy, resulting from capping of developer charges must be disclosed in the DSP, the utility's Annual Report, annual Operational Plan and in communication materials for consultation with stakeholders as noted above.

Two options were developed and examined as follows:

Option 1 - No cross subsidy - Calculated maximum developer charge

Option 2 - Cross subsidy - To reduce the developer charge to \$3,000.



A summary of the developer charges option and cross-subsidy is shown in Table 7-5.

Table 7-5 Developer Charge Options and Cross-Subsidy

	DSP Area	Service Area	Capital Charge for Service Area (\$ per ET)	PV of new ETs over 30 years	Weighted component of capital charge for each DSP area (\$ per ET)	Weighted capital charge for each DSP area (\$ per ET)	Reduct- ion Amount (\$ per ET)	Calculated Maximum Developer Charge (\$ per ET)	Proposed Develop- er Charge (\$ per ET)	Weighted average cross- subsidy to developer charge (\$ per ET)
No cross- subsidy	A	Narromine	10,762	147	10,762	10,762	2,590	8,172	8,172	0
Cross- subsidy	А	Narromine	10,762	147	10,762	10,762	2,590	8,172	3,000	5,172

The impact of the cross-subsidies on the annual water supply bill for each option are summarised in Table 7-6 and shown in Figure 7-1.

Table 7-6 Impact of Cross-subsidies on Annual Water Bill

Option	Service Area	Required Annual Water Supply Bill per ET	Resulting Increase in Annual Water Supply Bill
1 – No cross subsidy	Narromine	\$588.97	0.0%
2 – Adopted cross subsidy	Narromine	\$600.98	2.06%

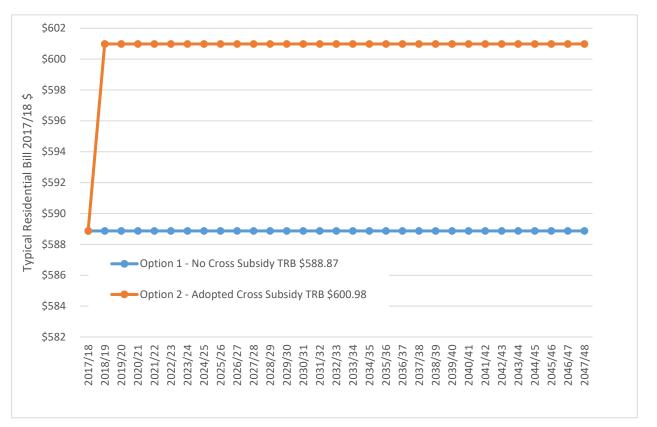


Figure 7-1 Impact of Developer Charges Option on TRB

# 8 Developer Charges Calculation – Sewerage

# 8.1 Summary

The developer charges for the area covered by this DSP document area are summarised in Table 8-1. These amounts have been calculated on the basis of the information presented in the following sections (Sections 8.2 to 8.6).

Table 8-1 Summary of Proposed Sewerage Developer Charges

DSP Area	Capital Charge (\$ per ET)	Reduction Amount (\$ per ET)	Calculated Maximum Developer Charge (\$ per ET)	Adopted Developer Charge (\$ per ET)
Narromine	15,037	2,380	12,657	3,500

### 8.2 Service Areas

The sewerage service areas and the basis of determining the service areas are summarised in Table 8-2.

Table 8-2 Basis of Determining Service Areas

Service Area	Basis of Determining the Service Area
Narromine	Area serviced by a separate sewage treatment works

### 8.3 Equivalent Tenements (ETs)

All new properties and properties with change in use which are subject to payment of sewerage charges are liable for payment of developer charges. An ET is the basic unit to determine the loading that the development will place on the sewerage system. One ET represents the equivalent loading from a single, detached residential dwelling. NSC uses the NSW Water Directorate's Guidelines for Determining Water ET Figures.

Credit for existing use is applied in the calculation of the ET loadings, as the developer charges are levied for additional ET loading only. For example, the first lot in a residential subdivision is exempt from developer charges where the lot is already connected to the sewerage system. Properties not already rated for sewerage do not receive the one lot credit.

ET projections for each service area are shown in Table 8-3. The ETs in January 1996 are also provided.

Table 8-3 ET Projections for Sewerage

Vari	Number of ETs
Year	Narromine
Jan 1996	
2018/19	1,581
2019/20	1,585
2020/21	1,589
2021/22	1,593
2022/23	1,597
2023/24	1,601

Vers	Number of ETs
Year	Narromine
2024/25	1,605
2025/26	1,609
2026/27	1,613
2027/28	1,617
2028/29	1,621
2029/30	1,625
2030/31	1,629
2031/32	1,633
2032/33	1,637
2033/34	1,641
2034/35	1,645
2035/36	1,650
2036/37	1,654
2037/38	1,658
2038/39	1,662
2039/40	1,666
2040/41	1,670
2041/42	1,675
2042/43	1,679
2043/44	1,683
2044/45	1,687
2045/46	1,691
2046/47	1,696
2047/48	1,700
2048/49	1,704

ET calculation details for each service area are shown in Section 14.

#### **Capital Charge** 8.4

The capital charge for each service area covered by this DSP document has been calculated using the NPV spreadsheet method.

Under the NPV spreadsheet method, the capital cost of relevant assets and projected ETs served in a service area are entered into a spreadsheet. These capital costs are only for the share of the asset capacity used in



the service area. The PV of capital cost and the PV of new ETs are calculated, and the capital charge per ET is the PV of the capital cost divided by the PV of the ETs. A 3% discount rate was applied for pre-1996 infrastructure and a 5% discount rate was applied to post 1996 and future assets, in accordance with the DPI guidelines.

Calculation details for PV of ETs and PV of capital costs for each service area are shown in Section 17. The summary of the capital charge calculations is shown in Table 8-4.

Table 8-4 Capital Charge Calculation for Sewerage

Service Area	PV of New ETs for pre- 1996 assets @ 3%	PV of New ETs for post- 1996 assets @ 5%	PV of capital cost for pre-1996 assets @ 3% (\$)	PV of capital cost for post- 1996 assets @ 5% (\$)	Capital charge for pre-1996 assets per ET (\$)	Capital charge for post-1996 assets per ET (\$)	Capital charge per ET (\$)
Narromine	40	20	0	300,290	0	15,037	15,037

#### **DSP** Area 8.5

No agglomeration of service areas is required as there is only one area.

#### Reduction Amount 8.6

NSC has adopted the NPV of Annual Bills method to calculate the Reduction Amount. This method involves calculation of the PV of the future net income, which is the difference between the revenue from annual bills. and annual OMA cost, projected for new development over the next 30 years. This is divided by the PV of the new ETs over 30 years to give the reduction amount. NSC has a single tariff structure for all towns and villages. The reduction amount calculations are shown in Table 8-5. The annual bill and OMA costs were obtained from the TBL Water Supply Performance Report 2015/16 as this was the most recent available data at the time of preparation of the DSP and are summarised below:

Annual bill at the commencement of the DSP = \$600 per ET OMA Cost at the commencement of the DSP = \$400 per ET Net income = Annual bill - OMA cost = \$200 per ET

Table 8-5 Calculation of the Reduction Amount for Sewerage

Year	Total ETs	New ETs	Cumulative new ETs	Net income from new ETs (\$)	PV of net income from new ETs (\$)	Reduction Amount (\$ per ET)
2018/19	1,581				\$156,080	\$2,380
2019/20	1,585	4	4	\$791		
2020/21	1,589	4	8	\$1,584		
2021/22	1,593	4	12	\$2,380		
2022/23	1,597	4	16	\$3,177		
2023/24	1,601	4	20	\$3,976		
2024/25	1,605	4	24	\$4,777		
2025/26	1,609	4	28	\$5,580		
2026/27	1,613	4	32	\$6,385		
2027/28	1,617	4	36	\$7,192		
2028/29	1,621	4	40	\$8,002		

Year	Total ETs	New ETs	Cumulative new ETs	Net income from new ETs (\$)	PV of net income from new ETs (\$)	Reduction Amount (\$ per ET)
2029/30	1,625	4	44	\$8,813		
2030/31	1,629	4	48	\$9,626		
2031/32	1,633	4	52	\$10,441		
2032/33	1,637	4	56	\$11,259		
2033/34	1,641	4	60	\$12,078		
2034/35	1,645	4	64	\$12,899		
2035/36	1,650	4	69	\$13,723		
2036/37	1,654	4	73	\$14,548		
2037/38	1,658	4	77	\$15,376		
2038/39	1,662	4	81	\$16,205		
2039/40	1,666	4	85	\$17,037		
2040/41	1,670	4	89	\$17,871		
2041/42	1,675	4	93	\$18,707		
2042/43	1,679	4	98	\$19,545		
2043/44	1,683	4	102	\$20,385		
2044/45	1,687	4	106	\$21,227		
2045/46	1,691	4	110	\$22,071		
2046/47	1,696	4	114	\$22,918		
2047/48	1,700	4	119	\$23,766		
2048/49	1,704	4	123	\$24,617		

#### 8.7 **Cross-Subsidy**

The cross-subsidy is the difference (%) between the annual bill with the calculated maximum developer charge and the proposed lower developer charge.

LWUs may elect to cap the developer charges for small villages in order to maintain affordability and to avoid 'stranded' assets in such villages. LWUs may also cap other developer charges to maintain affordability, subject to adopting a commercial developer charge which recovers a significant proportion of the capital cost of the infrastructure. NSC has decided to apply a cross subsidy to reduce the developer charges.

The cross-subsidy, resulting from capping of developer charges must be disclosed in the DSP, the utility's Annual Report, annual Operational Plan and in communication materials for consultation with stakeholders as noted above.

Two options were developed and examined as follows:

Option 1 - No cross subsidy - Calculated maximum developer charge

Option 2 – Cross subsidy – To reduce the developer charge to \$3,500.

A summary of the developer charges option and cross-subsidy is shown in Table 8-6.



Table 8-6 Developer Charge Options and Cross-Subsidy

	DSP Area	Service Area	Capital Charge for Service Area (\$ per ET)	PV of new ETs over 30 years	Weighted component of capital charge for each DSP area (\$ per ET)	Weighted capital charge for each DSP area (\$ per ET)	Reduct- ion Amount (\$ per ET)	Calculated Maximum Developer Charge (\$ per ET)	Proposed Develop- er Charge (\$ per ET)	Weighted average cross- subsidy to developer charge (\$ per ET)
No cross- subsidy	А	Narromine	15,037	66	15,037	15,037	2,380	12,657	12,657	0
Cross- subsidy	А	Narromine	15,037	66	15,037	15,037	2,380	12,657	3,500	9,157

The impact of the cross-subsidies on the annual water supply bill for each option are summarised in Table 8-7 and shown in Figure 8-1.

Table 8-7 Impact of Cross-subsidies on Annual Sewer Bill

Option	Service Area	Required Annual Water Supply Bill per ET	Resulting Increase in Annual Water Supply Bill
1 – No cross subsidy	Narromine	\$600.00	0.0%
2 – Adopted cross subsidy	Narromine	\$620.09	3.35%

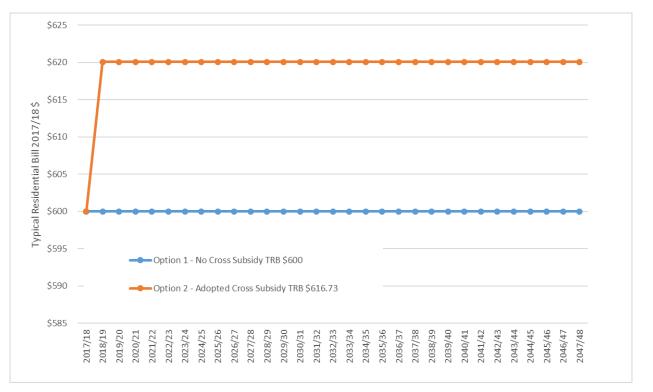


Figure 8-1 Impact of Developer Charges Option on TRB

#### Reviewing/ Updating of Developer Charges 9

Developer charges will be adjusted on 1 July each year on the basis of movements in the CPI for Sydney, in the preceding 12 months to December, excluding the impact of GST.

Developer charges will be reviewed by Council after a period of 4 to 8 years.



# 10 Background Document

A background document containing all the critical data including calculation models behind each DSP is available from Council on request. The contact details are below:

**Doug Moorby** 

Narromine Shire Council

Ph: (02) 6889 9999

The background document lists and references all the other studies that have been used as a source, including NSC's Strategic Business Plan, Financial Plan and the latest TBL Performance Report.



# 11 Other DSPs and Related Contribution Plans

Other related plans include:

Narromine Shire Council Section 94A Developer Contributions Plan (NSC, 2014)

This DSP replaces previous DSPs for water supply and sewerage.



# 12 Glossary

Annual Bill LWU's annual water supply or sewerage bill for an annual demand of 1 ET.

An asset (or part of an asset) including land and headworks assets that directly Asset

provides, or will provide, the developer services to developments within the DSP area

for which the Developer Charge is payable

**ADWF** Average dry weather flow. One of the design parameters for flow in sewers. **BOD** Biochemical oxygen demand. Used as a measure of the 'strength' of sewage.

The Present Value (MEERA basis) of all expenditure on assets used to service the Capital Cost

development.

Capital cost of assets per ET adjusted for commercial return on investment (ROI). Capital Charge

CP Section 94 Contributions Plan.

CPI Consumer price index.

Developer Charge (DC) Charge levied on developers to recover part of the capital cost incurred in providing

infrastructure to new development.

**Development Area** See DSP area.

Discount Rate The rate used to calculate the present value of money arising in the future.

**DSP** Development Servicing Plan

DSP area That part of a water utility's area covered by a particular Development Servicing Plan.

Also referred to as Development Area.

ΕP Equivalent Persons (or equivalent population). Used as a design parameter for

loadings of sewage treatment works.

ET Equivalent tenement. The annual demand a detached residential dwelling will place

on the infrastructure in terms of the water consumption or sewage discharge.

**GST** Goods and services tax.

Headworks Significant assets at the top end of the water systems or the bottom end of the

> wastewater and stormwater system. For example water headworks may comprise a system of storage reservoirs, water treatment works and major supply conduits.

**IPART** The NSW Independent Pricing and Regulatory Tribunal.

kL Kilolitre (1,000 litres).

**LGSA** Local Government and Shires Associations.

LWU Local water utility (NSW). Excludes Sydney Water Corporation, Hunter Water

Corporation, Gosford Council, Wyong Council, Essential Water and Fish River Water

Supply.

**MEERA** Modern Engineering Equivalent Replacement Asset. An asset value calculated on the

> basis that the asset is constructed at the time of valuation in accordance with modern engineering practice and the most economically viable technologies, which provides

similar utility functions to the existing asset in service.

ML Megalitre (1,000,000 litres, or 1,000 kilolitres).

Net income Annual bill minus OMA cost per ET.

NOW **NSW Office of Water** 



NPV Net present value means the difference between the Present Value of a revenue

stream and the Present Value of a cost stream.

**NSC** Narromine Shire Council

**OMA** Operation, maintenance and administration (cost).

Peak Day Demand The maximum demand in any one day of the year. Used to size water treatments

works, service reservoirs, trunk mains and pumping stations in the distribution system.

In relation to a DSP is the operation, maintenance and administration cost (excluding Operating cost

depreciation and interest) of a LWU in providing Customer services to a DSP area.

The periodic bills (generally quarterly) levied by a LWU in accordance with their annual Periodic bills

operational plan.

Post 1996 Asset An asset that was commissioned by a LWU on or after 1 January 1996 or that is yet

to be commissioned.

Pre 1996 Asset An asset that was commissioned by a LWU before 1 January 1996.

PV Present value. The current value of future money or ETs.

**PWWF** Peak wet weather flow. One of the design parameters of flow in sewers.

Real Terms The value of a variable adjusted for inflation by a CPI adjustment

Reduction Amount The amount by which the capital charge is reduced to arrive at the developer charge.

This amount reflects the capital contribution that will be paid by the occupier of a

development as part of future annual bills.

ROI Return on investment. Represents the income that is, or could be, generated by

investing money.

Service Area An area serviced by a separate water supply system, an area served by a separate

STW, a separate small town or village, or a new development of over 500 ETs.

SS Suspended solids, or the concentration of particles in sewage. Used as a measure of

the 'strength' of sewage.

**STW** Sewage treatment works

**TRB** Typical residential bill, which is the principal indicator of the overall cost of a water

supply or sewerage system and is the bill paid by a residential customer using the

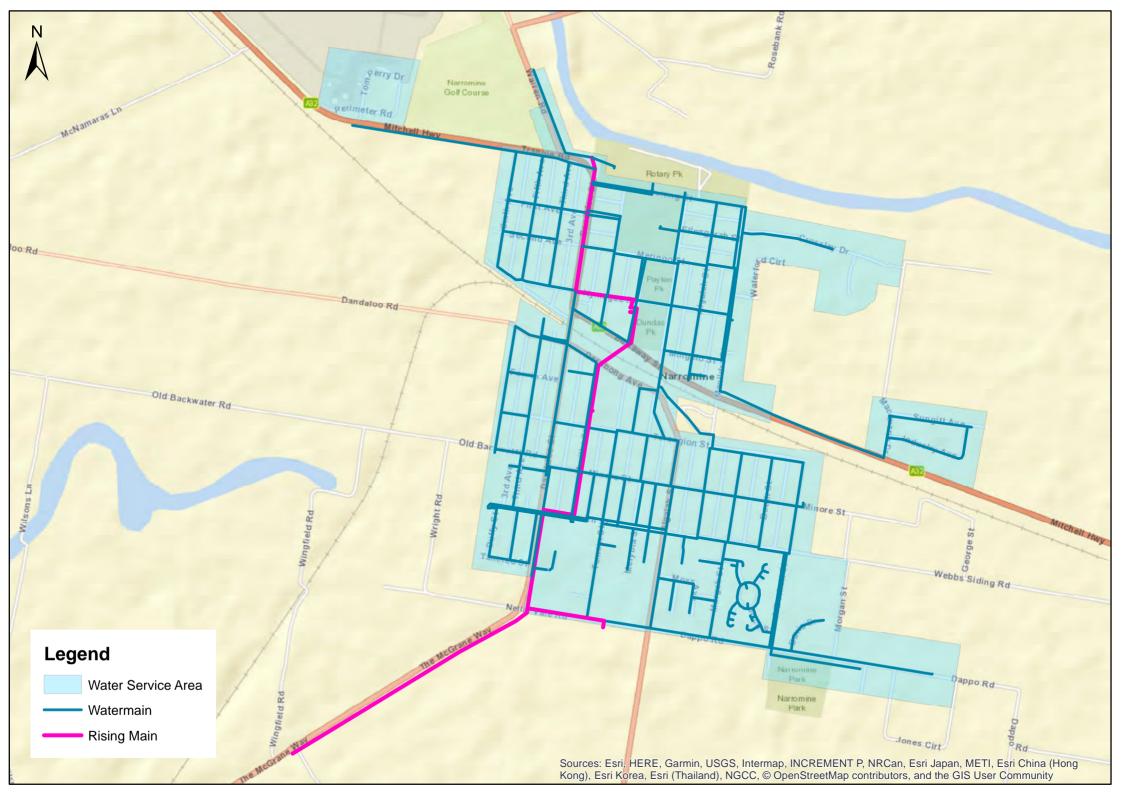
utility's average annual residential water supplied per connected property.

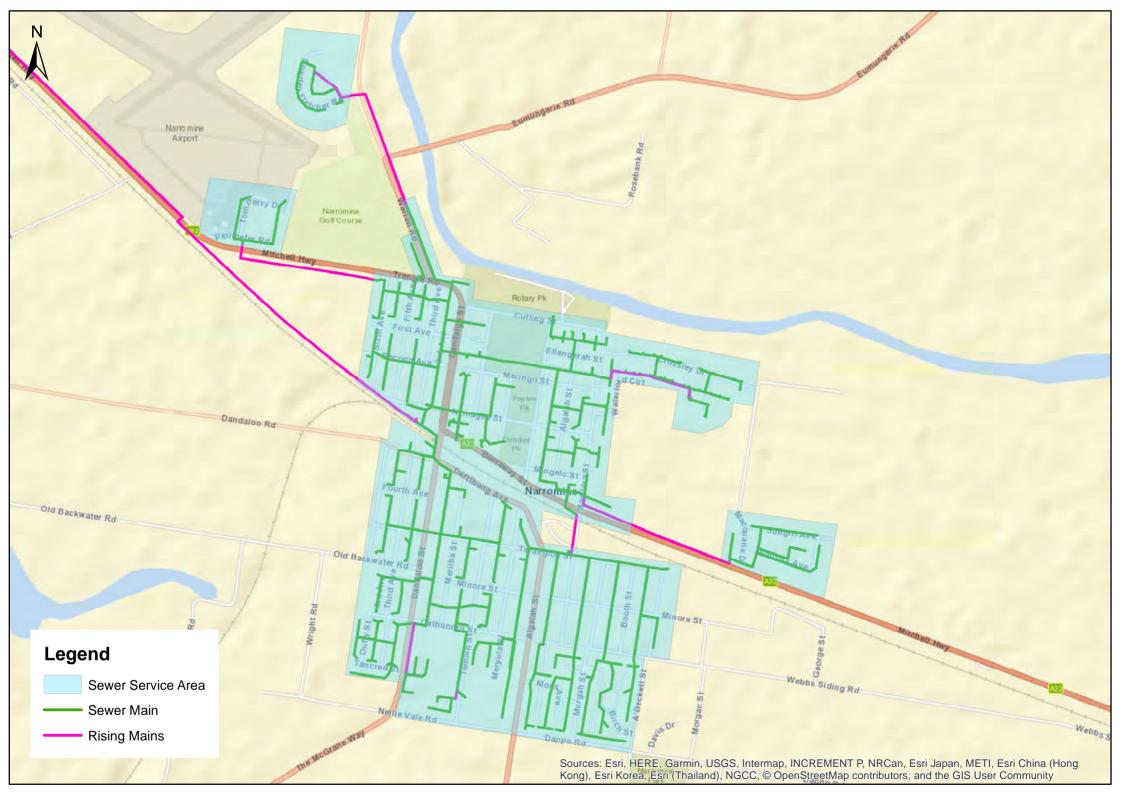
WTW Water treatment works.



# 13 Plans







# 14 Calculation of ETs



### **Water Supply - Equivalent Tenement Estimates**

WTP	Total Water Supplied 2017-18 (kL)	Avg Annual Res Water Supplied 2017-18 (kL/ connected property)	2017/18 ETs
Narromine	1,034,000	291.9	3,542

Notes: Growth rate from 2006-2018 were assumed to be zero rather than negative For future ETs, the average growth rate adopted for the SBPs was applied to the ET projections

	NARROMINE						
		Total Control of the					
Year	Growth	Equivalent	Annual ET				
	% pa	Tenements (ET)	Take-up (ET)				
1995/96	0.00%	3,542	_				
1996/97	0.00%	3,542	0				
1997/98	0.00%	3,542	0				
1998/99	0.00%	3,542	0				
1999/00	0.00%	3,542	0				
2000/01	0.00%	3,542	0				
2001/02	0.00%	3,542	0				
2002/03	0.00%	3,542	0				
2003/04	0.00%	3,542	0				
2004/05	0.00%	3,542	0				
2005/06	0.00%	3,542	0				
2006/07	0.00%	3,542	0				
2007/08	0.00%	3,542	0				
2008/09	0.00%	3,542	0				
2009/10	0.00%	3,542	0				
2010/11	0.00%	3,542	0				
2011/12	0.00%	3,542	0				
2012/13	0.00%	3,542	0				
2013/14	0.00%	3,542	0				
2014/15	0.00%	3,542	0				
2015/16	0.00%	3.542	0				
2016/17	0.00%	3,542	0				
2017/18	0.00%	3,542	0				
2018/19	0.00%	3,542	0				
2019/20	0.25%	3,551	9				
2020/21 2021/22	0.25% 0.25%	3,560 3,569	9 9				
2022/23	0.25%	3,578	9				
2023/24	0.25%	3,587	9				
2024/25	0.25%	3,596	9				
2025/26	0.25%	3,605	9				
2026/27	0.25%	3,614	9				
2027/28 2028/29	0.25% 0.25%	3,623 3,632	9 9				
2029/30	0.25%	3,641	9				
2030/31	0.25%	3,650	9				
2031/32	0.25%	3,659	9				
2032/33	0.25%	3,668	9				
2033/34 2034/35	0.25%	3,678	9 9				
2034/35	0.25% 0.25%	3,687 3,696	9				
2036/37	0.25%	3,705	9				
2037/38	0.25%	3,715	9				
2038/39	0.25%	3,724	9				
2039/40	0.25%	3,733	9				
2040/41 2041/42	0.25% 0.25%	3,742 3,752	9 9				
2041/42	0.25%	3,761	9				
2043/44	0.25%	3,771	9				
2044/45	0.25%	3,780	9				
2045/46	0.25%	3,789	9				
2046/47	0.25%	3,799	9				
2047/48 2048/49	0.25% 0.25%	3,808 3,818	9 10				
2070/40	0.2070	3,010	10				
			<b>A</b> F-				
TOTAL		3,818	276				

### **Sewerage - Equivalent Tenement Estimates**

STP	Measured Average Dry Weather Flow 2017/18 (kL/d)	Occupancy Ratio	Equivalent Tenements (ETs) for 2017-18
Narromine	759	2.4	1,581

Notes:

Growth rate from 2006-2016 were assumed to be zero rather than negative For future ETs, the average growth rate adopted for the SBPs was applied to the ET projections

	Narromine						
	Growth	Equivalent	Annual ET Take-up				
Year	% pa	Tenements (ET)	(ET)				
1995/96	0.00%	1,581					
1996/97	0.00%	1,581	0				
1997/98	0.00%	1,581	0				
1998/99	0.00%	1,581	0				
1999/00	0.00%	1,581	0				
2000/01	0.00%	1,581	0				
2001/02	0.00%	1,581	0				
2002/03	0.00%	1,581	0				
2003/04	0.00%	1,581	0				
2004/05	0.00%	1,581	0				
2005/06	0.00%	1,581	0				
2006/07	0.00%	1,581	0				
2007/08	0.00%	1,581	0				
2008/09	0.00%	1,581	0				
2009/10	0.00%	1,581	0				
2010/11	0.00%	1,581	0				
2011/12	0.00%	1,581	0				
2012/13	0.00%	1,581	0				
2013/14	0.00%	1,581	0				
2014/15	0.00%	1,581	0				
2015/16	0.00%	1,581	0				
2016/17	0.00%	1,581	0				
2017/18	0.00%	1,581	0				
2018/19	0.00%	1,581	0				
2019/20	0.25%	1,585	4				
2020/21	0.25%	1,589	4				
2021/22	0.25%	1,593	4				
2022/23	0.25%	1,597	4				
2023/24	0.25%	1,601	4				
2024/25	0.25%	1,605	4				
2025/26	0.25%	1,609	4				
2026/27	0.25%	1,613	4				
2027/28	0.25%	1,617	4				
2028/29	0.25%	1,621	4				
2029/30	0.25%	1,625	4				
2030/31	0.25%	1,629	4				
2031/32	0.25%	1,633	4				
2032/33	0.25%	1,637	4				
2033/34	0.25%	1,641	4				
2034/35	0.25%	1,645	4				
2035/36	0.25%	1,650	4				
2036/37	0.25%	1,654	4				
2037/38	0.25%	1,658	4				
2038/39	0.25%	1,662	4				
2039/40	0.25%	1,666	4				
2040/41	0.25%	1,670	4				
2041/42	0.25%	1,675	4				
2042/43	0.25%	1,679	4				
2043/44	0.25%	1,683	4				
2044/45	0.25%	1,687	4				
2045/46	0.25%	1,691	4				
2046/47	0.25%	1,696	4				
2047/48	0.25%	1,700	4				
2048/49	0.25%	1,704	4				
		1					
TOTAL		1,704	123				

# 15 Existing Capital Costs



#### Calculation of the Recoverable Proportion:

Areas served by Assets	ET Uptake 1995/96 - 2048/49	Total ET 2048/49	Growth Proportion
Narromine	276	3,818	7.2%

sset Service Area(s)	Asset No.	Asset Type	Asset Details	Commissioning		Description	Inlcude in	Justification	MEERA Value	Recoverable	Recover
(-,				Date	Length (m)	Diameter (mm)	DSP?			Proportion	MEEF
Narromine		Reservoir	Nymagee Street Res Raw Water Storage Reservoir Civil Works	1930			Exclude	Pre 1989 Asset	\$1,208,087	0.0%	\$0
Narromine		Reservoir	Nymagee Street Res Raw Water Storage Reservoir Mechanical	1930			Exclude	Pre 1989 Asset	\$171,925	0.0%	\$0
Narromine	6100000050	Mains	Town Reticulation Water Mains	1930	165.0	100	Exclude	Pre 1989 Asset	\$19,374	0.0%	\$0
Narromine	6100000053	Mains	Town Reticulation Water Mains	1930	105.0	100	Exclude	Pre 1989 Asset	\$12,329	0.0%	\$0
Narromine	6100000057	Mains	Town Reticulation Water Mains	1930	125.0	150	Exclude	Pre 1989 Asset	\$21,630	0.0%	\$0
Narromine	6100000058	Mains	Town Reticulation Water Mains	1930	30.0	100	Exclude	Pre 1989 Asset	\$3,523	0.0%	\$0
Narromine	6100000059	Mains	Town Reticulation Water Mains	1930	220.0	100	Exclude	Pre 1989 Asset	\$25,832	0.0%	\$0
Narromine	6100000063	Mains	Town Reticulation Water Mains	1930	140.0	150	Exclude	Pre 1989 Asset	\$24,226	0.0%	\$0
Narromine	6100000071	Mains	Town Reticulation Water Mains	1930	80.0	100	Exclude	Pre 1989 Asset	\$9,394	0.0%	\$0
Narromine	6100000072	Mains	Town Reticulation Water Mains	1930	35.0	100	Exclude	Pre 1989 Asset	\$4,110	0.0%	\$1
Narromine	6100000078	Mains	Town Reticulation Water Mains	1930	244.2	75	Exclude	Pre 1989 Asset	\$19,619	0.0%	\$1
Narromine	6100000084	Mains	Town Reticulation Water Mains	1930	160.0	150	Exclude	Pre 1989 Asset	\$27,686	0.0%	\$
Narromine	6100000091	Mains	Town Reticulation Water Mains	1930	20.0	100	Exclude	Pre 1989 Asset	\$2,348	0.0%	\$
Narromine	6100000099	Mains	Town Reticulation Water Mains	1930	215.0	100	Exclude	Pre 1989 Asset	\$25,245	0.0%	\$1
Narromine	6100000100	Mains	Town Reticulation Water Mains	1930	70.0	225	Exclude	Pre 1989 Asset	\$19,034	0.0%	\$1
Narromine	6100000101	Mains	Town Reticulation Water Mains	1930	70.0	225	Exclude	Pre 1989 Asset	\$19,034	0.0%	\$
Narromine	6100000102	Mains	Town Reticulation Water Mains	1930	10.0	225	Exclude	Pre 1989 Asset	\$2,719	0.0%	\$
Narromine	6100000103	Mains	Town Reticulation Water Mains	1930	135.0	225	Exclude	Pre 1989 Asset	\$36.709	0.0%	\$
Narromine	6100000106	Mains	Town Reticulation Water Mains	1930	220.0	100	Exclude	Pre 1989 Asset	\$25.832	0.0%	s
Narromine	6100000116	Mains	Town Reticulation Water Mains	1930	121.0	100	Exclude	Pre 1989 Asset	\$14,208	0.0%	\$
Narromine	6100000118	Mains	Town Reticulation Water Mains	1930	125.0	100	Exclude	Pre 1989 Asset	\$14.678	0.0%	\$
Narromine	6100000110	Mains	Town Reticulation Water Mains	1930	120.0	100	Exclude	Pre 1989 Asset	\$14,090	0.0%	s
Narromine	6100000121	Mains	Town Reticulation Water Mains	1930	230.0	100	Exclude	Pre 1989 Asset	\$27,007	0.0%	\$
Narromine	6100000121	Mains	Town Reticulation Water Mains	1930	70.0	225	Exclude	Pre 1989 Asset	\$19,034	0.0%	s
Narromine	6100000122	Mains	Town Reticulation Water Mains Town Reticulation Water Mains	1930	10.0	225	Exclude	Pre 1989 Asset	\$19,034	0.0%	\$
		***************************************	Town Reticulation Water Mains Town Reticulation Water Mains								
Narromine	6100000126	Mains		1930	140.0	225	Exclude	Pre 1989 Asset	\$38,069	0.0%	\$
Narromine	6100000129	Mains	Town Reticulation Water Mains	1930	140.0	150	Exclude	Pre 1989 Asset	\$24,226	0.0%	\$
Narromine	6100000131	Mains	Town Reticulation Water Mains	1930	130.0	150	Exclude	Pre 1989 Asset	\$22,495	0.0%	\$
Narromine	6100000132	Mains	Town Reticulation Water Mains	1930	150.0	100	Exclude	Pre 1989 Asset	\$17,613	0.0%	\$
Narromine	6100000133	Mains	Town Reticulation Water Mains	1930	15.0	225	Exclude	Pre 1989 Asset	\$4,079	0.0%	\$
Narromine	6100000134	Mains	Town Reticulation Water Mains	1930	155.0	225	Exclude	Pre 1989 Asset	\$42,148	0.0%	\$
Narromine	6100000137	Mains	Town Reticulation Water Mains	1930	140.0	75	Exclude	Pre 1989 Asset	\$11,248	0.0%	\$
Narromine	6100000139	Mains	Town Reticulation Water Mains	1930	235.0	100	Exclude	Pre 1989 Asset	\$27,594	0.0%	\$
Narromine	6100000140	Mains	Town Reticulation Water Mains	1930	235.0	225	Exclude	Pre 1989 Asset	\$63,901	0.0%	\$
Narromine	6100000144	Mains	Town Reticulation Water Mains	1930	85.0	150	Exclude	Pre 1989 Asset	\$14,708	0.0%	\$
Narromine	6100000145	Mains	Town Reticulation Water Mains	1930	155.0	150	Exclude	Pre 1989 Asset	\$26,821	0.0%	\$
Narromine	6100000156	Mains	Town Reticulation Water Mains	1930	215.0	100	Exclude	Pre 1989 Asset	\$25,245	0.0%	\$
Narromine	6100000158	Mains	Town Reticulation Water Mains	1930	160.0	150	Exclude	Pre 1989 Asset	\$27.686	0.0%	\$
Narromine	6100000160	Mains	Town Reticulation Water Mains	1930	150.0	150	Exclude	Pre 1989 Asset	\$25,956	0.0%	\$
Narromine	6100000161	Mains	Town Reticulation Water Mains	1930	230.0	100	Exclude	Pre 1989 Asset	\$27,007	0.0%	\$
Narromine	6100000161	Mains	Town Reticulation Water Mains	1930	230.0	100	Exclude	Pre 1989 Asset	\$27,007	0.0%	9
Narromine	6100000163	Mains	Town Reticulation Water Mains	1930	215.0	100	Exclude	Pre 1989 Asset	\$25,245	0.0%	\$
Narromine		Mains	Town Reticulation Water Mains Town Reticulation Water Mains	1930	12.0	100	Exclude	Pre 1989 Asset	\$25,245 \$1,409	0.0%	\$
Narromine Narromine	6100000193	Mains Mains	Town Reticulation Water Mains Town Reticulation Water Mains	1930		100	Exclude	Pre 1989 Asset	\$1,409	0.0%	, ,
	6100000195				25.0						\$
Narromine	6100000196	Mains	Town Reticulation Water Mains	1930	100.0	100	Exclude	Pre 1989 Asset	\$11,742	0.0%	\$
Narromine	6100000198	Mains	Town Reticulation Water Mains	1930	85.0	100	Exclude	Pre 1989 Asset	\$9,981	0.0%	\$
Narromine	6100000199	Mains	Town Reticulation Water Mains	1930	225.0	100	Exclude	Pre 1989 Asset	\$26,420	0.0%	\$
Narromine	6100000200	Mains	Town Reticulation Water Mains	1930	82.0	100	Exclude	Pre 1989 Asset	\$9,628	0.0%	\$
Narromine	6100000201	Mains	Town Reticulation Water Mains	1930	240.0	100	Exclude	Pre 1989 Asset	\$28,181	0.0%	\$
Narromine	6100000202	Mains	Town Reticulation Water Mains	1930	80.0	100	Exclude	Pre 1989 Asset	\$9,394	0.0%	\$
Narromine	6100000204	Mains	Town Reticulation Water Mains	1930	70.0	100	Exclude	Pre 1989 Asset	\$8,219	0.0%	\$
Narromine	6100000205	Mains	Town Reticulation Water Mains	1930	220.0	100	Exclude	Pre 1989 Asset	\$25,832	0.0%	\$
Narromine	6100000207	Mains	Town Reticulation Water Mains	1930	230.0	100	Exclude	Pre 1989 Asset	\$27,007	0.0%	\$
Narromine	6100000208	Mains	Town Reticulation Water Mains	1930	80.0	150	Exclude	Pre 1989 Asset	\$13,843	0.0%	\$
Narromine	6100000209	Mains	Town Reticulation Water Mains	1930	235.0	100	Exclude	Pre 1989 Asset	\$27,594	0.0%	\$
Narromine	6100000210	Mains	Town Reticulation Water Mains	1930	85.0	150	Exclude	Pre 1989 Asset	\$14,708	0.0%	\$
Narromine	6100000212	Mains	Town Reticulation Water Mains	1930	70.0	150	Exclude	Pre 1989 Asset	\$12,113	0.0%	\$
Narromine	6100000214	Mains	Town Reticulation Water Mains	1930	75.0	150	Exclude	Pre 1989 Asset	\$12,978	0.0%	\$
Narromine	6100000214	Mains	Town Reticulation Water Mains	1930	10.0	150	Exclude	Pre 1989 Asset	\$1,730	0.0%	\$
Narromine	6100000210	Mains	Town Reticulation Water Mains	1930	150.0	150	Exclude	Pre 1989 Asset	\$25.956	0.0%	9
Narromine Narromine	6100000217	Mains Mains	Town Reticulation Water Mains Town Reticulation Water Mains	1930	160.0	150	Exclude	Pre 1989 Asset	\$25,956	0.0%	\$
		mano	Town Househall Water Maine	1000					4		,
Narromine	6100000222	Mains	Town Reticulation Water Mains	1930	75.0	100	Exclude	Pre 1989 Asset	\$8,807	0.0%	\$
Narromine	6100000224	Mains	Town Reticulation Water Mains	1930	80.0	100	Exclude	Pre 1989 Asset	\$9,394	0.0%	\$
Narromine	6100000227	Mains	Town Reticulation Water Mains	1930	90.0	100	Exclude	Pre 1989 Asset	\$10,568	0.0%	\$
Narromine	6100000234	Mains	Town Reticulation Water Mains	1930	140.0	75	Exclude	Pre 1989 Asset	\$11,248	0.0%	\$
Narromine	6100000246	Mains	Town Reticulation Water Mains	1930	80.0	100	Exclude	Pre 1989 Asset	\$9,394	0.0%	

				Commissioning	Accet	Description	Inleudo in			Pacayarable	Pagge
Asset Service Area(s)	Asset No.	Asset Type	Asset Details	Commissioning Date			Inlcude in DSP?	Justification	MEERA Value	Recoverable Proportion	Recove
Managaria	6100000249	Mala	Town Reticulation Water Mains	1930	Length (m)	Diameter (mm)		Pre 1989 Asset	\$11.742		0.0
Narromine		Mains			100.0	100	Exclude		¥ · · · , · · · =	0.0%	\$0
Narromine	6100000250	Mains	Town Reticulation Water Mains	1930	10.0	100	Exclude	Pre 1989 Asset	\$1,174	0.0%	\$0
Narromine	6100000252	Mains	Town Reticulation Water Mains	1930	120.0	150	Exclude	Pre 1989 Asset	\$20,765	0.0%	\$0
Narromine	6100000253	Mains	Town Reticulation Water Mains	1930	190.0	100	Exclude	Pre 1989 Asset	\$22,310	0.0%	\$0
Narromine	6100000255	Mains	Town Reticulation Water Mains	1930	130.0	100	Exclude	Pre 1989 Asset	\$15,265	0.0%	\$1
Narromine	6100000258	Mains	Town Reticulation Water Mains	1930	200.0	100	Exclude	Pre 1989 Asset	\$23,484	0.0%	\$
Narromine	6100000263	Mains	Town Reticulation Water Mains	1930	185.0	100	Exclude	Pre 1989 Asset	\$21,723	0.0%	\$
Narromine	6100000265	Mains	Town Reticulation Water Mains	1930	260.0	100	Exclude	Pre 1989 Asset	\$30,529	0.0%	\$
Narromine	6100000268	Mains	Town Reticulation Water Mains	1930	140.0	100	Exclude	Pre 1989 Asset	\$16,439	0.0%	\$
Narromine	6100000271	Mains	Town Reticulation Water Mains	1930	120.0	100	Exclude	Pre 1989 Asset	\$14,090	0.0%	
Narromine	6100000274	Mains	Town Reticulation Water Mains	1930	10.0	100	Exclude	Pre 1989 Asset	\$1,174	0.0%	\$
Narromine	6100000275	Mains	Town Reticulation Water Mains	1930	150.0	150	Exclude	Pre 1989 Asset	\$25,956	0.0%	1
Narromine	6100000278	Mains	Town Reticulation Water Mains	1930	75.0	150	Exclude	Pre 1989 Asset	\$12,978	0.0%	9
Narromine	6100000279	Mains	Town Reticulation Water Mains	1930	210.0	100	Exclude	Pre 1989 Asset	\$24.658	0.0%	
Narromine	6100000280	Mains	Town Reticulation Water Mains	1930	75.0	150	Exclude	Pre 1989 Asset	\$12.978	0.0%	
Narromine	6100000049	Mains	Town Reticulation Water Mains	1950	150.0	150	Exclude	Pre 1989 Asset	\$25,956	0.0%	
Narromine	6100000051	Mains	Town Reticulation Water Mains	1950	125.0	150	Exclude	Pre 1989 Asset	\$21,630	0.0%	9
Narromine	6100000055	Mains	Town Reticulation Water Mains	1950	105.0	100	Exclude	Pre 1989 Asset	\$12,329	0.0%	9
Narromine	6100000056	Mains	Town Reticulation Water Mains	1950	165.0	100	Exclude	Pre 1989 Asset	\$19,374	0.0%	9
	6100000056					100					9
Narromine		Mains	Town Reticulation Water Mains	1950	125.0		Exclude	Pre 1989 Asset	\$14,678	0.0%	3
Narromine	6100000061	Mains	Town Reticulation Water Mains	1950	230.0	75	Exclude	Pre 1989 Asset	\$18,478	0.0%	
Narromine	6100000064	Mains	Town Reticulation Water Mains	1950	15.0	150	Exclude	Pre 1989 Asset	\$2,596	0.0%	
Narromine	6100000068	Mains	Town Reticulation Water Mains	1950	30.0	300	Exclude	Pre 1989 Asset	\$11,866	0.0%	
Narromine	6100000069	Mains	Town Reticulation Water Mains	1950	140.0	150	Exclude	Pre 1989 Asset	\$24,226	0.0%	5
Narromine	6100000070	Mains	Town Reticulation Water Mains	1950	140.0	150	Exclude	Pre 1989 Asset	\$24,226	0.0%	
Narromine	6100000073	Mains	Town Reticulation Water Mains	1950	70.0	100	Exclude	Pre 1989 Asset	\$8,219	0.0%	5
Narromine	6100000076	Mains	Town Reticulation Water Mains	1950	552.0	150	Exclude	Pre 1989 Asset	\$95,518	0.0%	
Narromine	6100000079	Mains	Town Reticulation Water Mains	1950	290.0	150	Exclude	Pre 1989 Asset	\$50,182	0.0%	
Narromine	6100000080	Mains	Town Reticulation Water Mains	1950	115.0	100	Exclude	Pre 1989 Asset	\$13,503	0.0%	
Narromine	6100000081	Mains	Town Reticulation Water Mains	1950	75.0	150	Exclude	Pre 1989 Asset	\$12,978	0.0%	
Narromine	6100000082	Mains	Town Reticulation Water Mains	1950	165.0	150	Exclude	Pre 1989 Asset	\$28.552	0.0%	
Narromine	6100000085	Mains	Town Reticulation Water Mains	1950	150.0	100	Exclude	Pre 1989 Asset	\$17,613	0.0%	
Narromine	6100000086	Mains	Town Reticulation Water Mains	1950	140.0	100	Exclude	Pre 1989 Asset	\$16,439	0.0%	3
Narromine	6100000087	Mains	Town Reticulation Water Mains	1950	155.0	150	Exclude	Pre 1989 Asset	\$26,821	0.0%	9
Narromine	6100000087	Mains	Town Reticulation Water Mains	1950	20.0	150	Exclude	Pre 1989 Asset	\$3,461	0.0%	
Narromine		Mains	Town Reticulation Water Mains	1950			Exclude	Pre 1969 Asset	\$24,658	0.0%	9
	6100000095				210.0	100			\$24,658 \$28,552		,
Narromine	6100000096	Mains	Town Reticulation Water Mains	1950	165.0	150	Exclude	Pre 1989 Asset	4-0,00-	0.0%	\$
Narromine	6100000097	Mains	Town Reticulation Water Mains	1950	220.0	100	Exclude	Pre 1989 Asset	\$25,832	0.0%	\$
Narromine	6100000098	Mains	Town Reticulation Water Mains	1950	20.0	150	Exclude	Pre 1989 Asset	\$3,461	0.0%	\$
Narromine	6100000105	Mains	Town Reticulation Water Mains	1950	210.0	100	Exclude	Pre 1989 Asset	\$24,658	0.0%	\$
Narromine	6100000107	Mains	Town Reticulation Water Mains	1950	155.0	100	Exclude	Pre 1989 Asset	\$18,200	0.0%	\$
Narromine	6100000109	Mains	Town Reticulation Water Mains	1950	170.0	100	Exclude	Pre 1989 Asset	\$19,961	0.0%	\$
Narromine	6100000111	Mains	Town Reticulation Water Mains	1950	112.0	100	Exclude	Pre 1989 Asset	\$13,151	0.0%	\$
Narromine	6100000112	Mains	Town Reticulation Water Mains	1950	230.0	100	Exclude	Pre 1989 Asset	\$27,007	0.0%	\$
Narromine	6100000113	Mains	Town Reticulation Water Mains	1950	2.0	100	Exclude	Pre 1989 Asset	\$235	0.0%	\$
Narromine	6100000114	Mains	Town Reticulation Water Mains	1950	682.0	100	Exclude	Pre 1989 Asset	\$80.080	0.0%	
Narromine	6100000115	Mains	Town Reticulation Water Mains	1950	580.0	75	Exclude	Pre 1989 Asset	\$46.597	0.0%	9
Narromine	6100000117	Mains	Town Reticulation Water Mains	1950	240.0	150	Exclude	Pre 1989 Asset	\$41.530	0.0%	9
Narromine	6100000117	Mains	Town Reticulation Water Mains	1950	50.0	225	Exclude	Pre 1989 Asset	\$13,596	0.0%	3
Narromine		Mains	Town Reticulation Water Mains	1950	330.0	150	Exclude	Pre 1989 Asset	\$57.103	0.0%	
	6100000124						1				,
Narromine	6100000127	Mains	Town Reticulation Water Mains	1950	130.0	150	Exclude	Pre 1989 Asset	\$22,495	0.0%	9
Narromine Narromine	6100000128	Mains Mains	Town Reticulation Water Mains Town Reticulation Water Mains	1950 1950	150.0	100	Exclude Exclude	Pre 1989 Asset	\$17,613 \$29,942	0.0%	9
rearronnino	6100000136	INIGINO	Town readdlaton water mane	1000	255.0	100	Litolado	Pre 1989 Asset	ΨL0,0 1L	0.0%	
Narromine	6100000146	Mains	Town Reticulation Water Mains	1950	130.0	100	Exclude	Pre 1989 Asset	\$15,265	0.0%	
Narromine	6100000147	Mains	Town Reticulation Water Mains	1950	36.0	100	Exclude	Pre 1989 Asset	\$4,227	0.0%	:
Narromine	6100000148	Mains	Town Reticulation Water Mains	1950	83.0	100	Exclude	Pre 1989 Asset	\$9,746	0.0%	
Narromine	6100000149	Mains	Town Reticulation Water Mains	1950	67.0	100	Exclude	Pre 1989 Asset	\$7,867	0.0%	
Narromine	6100000150	Mains	Town Reticulation Water Mains	1950	45.0	100	Exclude	Pre 1989 Asset	\$5,284	0.0%	
Narromine	6100000151	Mains	Town Reticulation Water Mains	1950	71.5	100	Exclude	Pre 1989 Asset	\$8,396	0.0%	
Narromine	6100000152	Mains	Town Reticulation Water Mains	1950	360.0	100	Exclude	Pre 1989 Asset	\$42,271	0.0%	
Narromine	6100000154	Mains	Town Reticulation Water Mains	1950	160.0	100	Exclude	Pre 1989 Asset	\$18,787	0.0%	
Narromine	6100000155	Mains	Town Reticulation Water Mains	1950	215.0	100	Exclude	Pre 1989 Asset	\$25,245	0.0%	
Narromine	6100000159	Mains	Town Reticulation Water Mains	1950	230.0	100	Exclude	Pre 1989 Asset	\$27.007	0.0%	
Narromine	6100000164	Mains	Town Reticulation Water Mains	1950	50.0	150	Exclude	Pre 1989 Asset	\$8,652	0.0%	3
Narromine	6100000167	Mains	Town Reticulation Water Mains	1950	150.0	75	Exclude	Pre 1989 Asset	\$12,051	0.0%	
	6100000167		Town Reticulation Water Mains Town Reticulation Water Mains		150.0	150	1	Pre 1989 Asset Pre 1989 Asset	\$12,051	0.0%	3
Narromine		Mains		1950			Exclude		,		
Narromine	6100000169	Mains	Town Reticulation Water Mains	1950	12.0	150	Exclude	Pre 1989 Asset	\$2,076	0.0%	
Narromine	6100000171	Mains	Town Reticulation Water Mains	1950	100.0	100	Exclude	Pre 1989 Asset	\$11,742	0.0%	
Narromine	6100000172	Mains	Town Reticulation Water Mains	1950	185.0	150	Exclude	Pre 1989 Asset	\$32,012	0.0%	\$
Narromine	6100000173	Mains	Town Reticulation Water Mains	1950	85.0	150	Exclude	Pre 1989 Asset	\$14,708	0.0%	
Narromine	6100000177	Mains	Town Reticulation Water Mains	1950	10.0	150	Exclude	Pre 1989 Asset	\$1,730	0.0%	5
Narromine	6100000178	Mains	Town Reticulation Water Mains	1950	250.0	100	Exclude	Pre 1989 Asset	\$29,355	0.0%	\$
Narromine	6100000179	Mains	Town Reticulation Water Mains	1950	125.0	150	Exclude	Pre 1989 Asset	\$21,630	0.0%	
Narromine	6100000180	Mains	Town Reticulation Water Mains	1950	100.0	150	Exclude	Pre 1989 Asset	\$17.304	0.0%	\$
Narromine	6100000181	Mains	Town Reticulation Water Mains	1950	85.0	150	Exclude	Pre 1989 Asset	\$14,708	0.0%	

sset Service Area(s)	Asset No.	Asset Type	Asset Details	Commissioning Date		Description	Inlcude in DSP?	Justification	MEERA Value	Recoverable Proportion	Recove
Narromine	6100000182	Mains	Town Reticulation Water Mains	1950	Length (m) 56.0	Diameter (mm) 100	Exclude	Pre 1989 Asset	\$6,576	0.0%	\$0
Narromine	6100000183	Mains	Town Reticulation Water Mains	1950	96.0	150	Exclude	Pre 1989 Asset	\$16.612	0.0%	\$0
Narromine	6100000184	Mains	Town Reticulation Water Mains	1950	95.0	150	Exclude	Pre 1989 Asset	\$16,439	0.0%	\$0
Narromine	6100000185	Mains	Town Reticulation Water Mains	1950	144.0	150	Exclude	Pre 1989 Asset	\$24,918	0.0%	\$0
Narromine	6100000185	Mains	Town Reticulation Water Mains	1950	110.0	100	Exclude	Pre 1989 Asset	\$12,916	0.0%	\$0
Narromine	6100000186	Mains	Town Reticulation Water Mains	1950	92.0	150	Exclude	Pre 1989 Asset	\$12,916	0.0%	\$0
									+,		
Narromine	6100000188	Mains	Town Reticulation Water Mains	1950	65.0	150	Exclude	Pre 1989 Asset	\$11,248	0.0%	\$1
Narromine	6100000189	Mains	Town Reticulation Water Mains	1950	128.0	150	Exclude	Pre 1989 Asset	\$22,149	0.0%	\$
Narromine	6100000190	Mains	Town Reticulation Water Mains	1950	83.0	100	Exclude	Pre 1989 Asset	\$9,746	0.0%	\$
Narromine	6100000191	Mains	Town Reticulation Water Mains	1950	70.0	150	Exclude	Pre 1989 Asset	\$12,113	0.0%	\$
Narromine	6100000192	Mains	Town Reticulation Water Mains	1950	11.0	150	Exclude	Pre 1989 Asset	\$1,903	0.0%	\$
Narromine	6100000197	Mains	Town Reticulation Water Mains	1950	390.0	150	Exclude	Pre 1989 Asset	\$67,486	0.0%	
Narromine	6100000203	Mains	Town Reticulation Water Mains	1950	230.0	100	Exclude	Pre 1989 Asset	\$27,007	0.0%	\$
Narromine	6100000206	Mains	Town Reticulation Water Mains	1950	155.0	100	Exclude	Pre 1989 Asset	\$18,200	0.0%	\$
Narromine	6100000213	Mains	Town Reticulation Water Mains	1950	175.0	150	Exclude	Pre 1989 Asset	\$30,282	0.0%	
Narromine	6100000215	Mains	Town Reticulation Water Mains	1950	230.0	150	Exclude	Pre 1989 Asset	\$39.799	0.0%	9
Narromine	6100000218	Mains	Town Reticulation Water Mains	1950	235.0	150	Exclude	Pre 1989 Asset	\$40,664	0.0%	
Narromine	6100000210	Mains	Town Reticulation Water Mains	1950	250.0	250	Exclude	Pre 1989 Asset	\$77.250	0.0%	
Narromine	6100000221	Mains	Town Reticulation Water Mains	1950	120.0	150	Exclude	Pre 1989 Asset	\$20.765	0.0%	
Narromine	6100000225	Mains	Town Reticulation Water Mains	1950	65.0	100	Exclude	Pre 1989 Asset	\$7.632	0.0%	
Narromine	6100000226	Mains	Town Reticulation Water Mains	1950	160.0	150	Exclude	Pre 1989 Asset	\$27,686	0.0%	
Narromine	6100000228	Mains	Town Reticulation Water Mains	1950	165.0	150	Exclude	Pre 1989 Asset	\$28,552	0.0%	
Narromine	6100000229	Mains	Town Reticulation Water Mains	1950	20.0	150	Exclude	Pre 1989 Asset	\$3,461	0.0%	
Narromine	6100000230	Mains	Town Reticulation Water Mains	1950	90.0	100	Exclude	Pre 1989 Asset	\$10,568	0.0%	5
Narromine	6100000231	Mains	Town Reticulation Water Mains	1950	220.0	150	Exclude	Pre 1989 Asset	\$38,069	0.0%	
Narromine	6100000232	Mains	Town Reticulation Water Mains	1950	60.0	100	Exclude	Pre 1989 Asset	\$7,045	0.0%	
Narromine	6100000233	Mains	Town Reticulation Water Mains	1950	140.0	100	Exclude	Pre 1989 Asset	\$16,439	0.0%	
Narromine	6100000235	Mains	Town Reticulation Water Mains	1950	85.0	100	Exclude	Pre 1989 Asset	\$9,981	0.0%	
Narromine	6100000236	Mains	Town Reticulation Water Mains	1950	390.0	150	Exclude	Pre 1989 Asset	\$67,486	0.0%	
Narromine	6100000237	Mains	Town Reticulation Water Mains	1950	90.0	100	Exclude	Pre 1989 Asset	\$10,568	0.0%	
Narromine	6100000238	Mains	Town Reticulation Water Mains	1950	260.0	150	Exclude	Pre 1989 Asset	\$44,990	0.0%	
Narromine	6100000239	Mains	Town Reticulation Water Mains	1950	170.0	100	Exclude	Pre 1989 Asset	\$19.961	0.0%	
Narromine	6100000240	Mains	Town Reticulation Water Mains	1950	135.0	100	Exclude	Pre 1989 Asset	\$15.852	0.0%	
Narromine	6100000240	Mains	Town Reticulation Water Mains	1950	110.0	100	Exclude	Pre 1989 Asset	\$12,916	0.0%	
Narromine	6100000241	Mains	Town Reticulation Water Mains	1950	80.0	100	Exclude	Pre 1989 Asset	\$9.394	0.0%	
Narromine	6100000242	Mains	Town Reticulation Water Mains Town Reticulation Water Mains	1950	70.0	300	Exclude	Pre 1989 Asset	\$9,394	0.0%	
									, ,		
Narromine	6100000244	Mains	Town Reticulation Water Mains	1950	240.0	150	Exclude	Pre 1989 Asset	\$41,530	0.0%	
Narromine	6100000245	Mains	Town Reticulation Water Mains	1950	300.0	150	Exclude	Pre 1989 Asset	\$51,912	0.0%	
Narromine	6100000247	Mains	Town Reticulation Water Mains	1950	40.0	75	Exclude	Pre 1989 Asset	\$3,214	0.0%	
Narromine	6100000248	Mains	Town Reticulation Water Mains	1950	225.0	100	Exclude	Pre 1989 Asset	\$26,420	0.0%	\$
Narromine	6100000251	Mains	Town Reticulation Water Mains	1950	120.0	150	Exclude	Pre 1989 Asset	\$20,765	0.0%	
Narromine	6100000256	Mains	Town Reticulation Water Mains	1950	137.1	100	Exclude	Pre 1989 Asset	\$16,098	0.0%	\$
Narromine	6100000259	Mains	Town Reticulation Water Mains	1950	115.0	100	Exclude	Pre 1989 Asset	\$13,503	0.0%	\$
Narromine	6100000261	Mains	Town Reticulation Water Mains	1950	121.9	100	Exclude	Pre 1989 Asset	\$14,313	0.0%	
Narromine	6100000262	Mains	Town Reticulation Water Mains	1950	185.0	100	Exclude	Pre 1989 Asset	\$21,723	0.0%	
Narromine	6100000264	Mains	Town Reticulation Water Mains	1950	160.0	150	Exclude	Pre 1989 Asset	\$27.686	0.0%	
Narromine	6100000266	Mains	Town Reticulation Water Mains	1950	150.0	150	Exclude	Pre 1989 Asset	\$25,956	0.0%	
Narromine	6100000269	Mains	Town Reticulation Water Mains	1950	80.0	100	Exclude	Pre 1989 Asset	\$9,394	0.0%	
Narromine	6100000270	Mains	Town Reticulation Water Mains	1950	2.0	100	Exclude	Pre 1989 Asset	\$235	0.0%	
Narromine	6100000276	Mains	Town Reticulation Water Mains	1950	230.0	100	Exclude	Pre 1989 Asset	\$27.007	0.0%	1
Narromine Narromine	6100000276	Mains Mains	Town Reticulation Water Mains Town Reticulation Water Mains	1950	230.0	300	Exclude	Pre 1989 Asset	\$27,007 \$94,925	0.0%	
Narromine Narromine	6100000281	Mains Mains	Town Reticulation Water Mains Town Reticulation Water Mains	1950	70.0	100	Exclude	Pre 1989 Asset Pre 1989 Asset	\$94,925 \$8,219	0.0%	3
							Exclude				
Narromine	6100000283	Mains	Town Reticulation Water Mains	1950	10.0	150		Pre 1989 Asset	\$1,730	0.0%	
Narromine	6100000284	Mains	Town Reticulation Water Mains	1950	90.0	100	Exclude	Pre 1989 Asset	\$10,568	0.0%	
Narromine	6100000285	Mains	Town Reticulation Water Mains	1950	205.0	100	Exclude	Pre 1989 Asset	\$24,071	0.0%	
Narromine	6100000286	Mains	Town Reticulation Water Mains	1950	40.0	100	Exclude	Pre 1989 Asset	\$4,697	0.0%	:
Narromine	6100000287	Mains	Town Reticulation Water Mains	1950	100.0	100	Exclude	Pre 1989 Asset	\$11,742	0.0%	
Narromine	6100000288	Mains	Town Reticulation Water Mains	1950	240.0	100	Exclude	Pre 1989 Asset	\$28,181	0.0%	:
Narromine	6100000289	Mains	Town Reticulation Water Mains	1950	20.0	100	Exclude	Pre 1989 Asset	\$2,348	0.0%	
Narromine	6100000290	Mains	Town Reticulation Water Mains	1950	240.0	150	Exclude	Pre 1989 Asset	\$41,530	0.0%	
Narromine	6100000291	Mains	Town Reticulation Water Mains	1950	150.0	100	Exclude	Pre 1989 Asset	\$17,613	0.0%	
Narromine	6100000293	Mains	Town Reticulation Water Mains	1950	150.0	300	Exclude	Pre 1989 Asset	\$59.328	0.0%	1
Narromine	6100000294	Mains	Town Reticulation Water Mains	1950	263.5	150	Exclude	Pre 1989 Asset	\$45.596	0.0%	1
Narromine	6100000295	Mains	Town Reticulation Water Mains	1950	100.0	150	Exclude	Pre 1989 Asset	\$17,304	0.0%	
Narromine	6100000296	Mains	Town Reticulation Water Mains	1950	94.2	150	Exclude	Pre 1989 Asset	\$16,300	0.0%	
Narromine	6100000296	Mains	Town Reticulation Water Mains	1950	180.0	100	Exclude	Pre 1989 Asset	\$10,300	0.0%	1 3
	6100000297			1950		100			<b>4</b> ,	0.0%	3
Narromine		Mains	Town Reticulation Water Mains		50.0		Exclude	Pre 1989 Asset	\$5,871		
Narromine	6100000299	Mains	Town Reticulation Water Mains	1950	300.0	300	Exclude	Pre 1989 Asset	\$118,656	0.0%	:
Narromine	6100000300	Mains	Town Reticulation Water Mains	1950	480.0	300	Exclude	Pre 1989 Asset	\$189,850	0.0%	
Narromine	6100000301	Mains	Town Reticulation Water Mains	1950	700.0	300	Exclude	Pre 1989 Asset	\$276,864	0.0%	
Narromine	6100000302	Mains	Town Reticulation Water Mains	1950	120.0	150	Exclude	Pre 1989 Asset	\$20,765	0.0%	
Narromine	6100000303	Mains	Town Reticulation Water Mains	1950	10.0	200	Exclude	Pre 1989 Asset	\$2,348	0.0%	;
Narromine	6100000304	Mains	Town Reticulation Water Mains	1950	260.0	300	Exclude	Pre 1989 Asset	\$102,835	0.0%	1
Narromine	6100000304	Mains	Town Reticulation Water Mains	1950	700.0	300	Exclude	Pre 1989 Asset	\$276.864	0.0%	9
	0100000000	ividilia	TOWN INCUMUNITY WATER WAITS		100.0	300	LAUIUUC	1 10 1003 M33CL	Ψ41 U,UU4	0.070	

sset Service Area(s)	Asset No.	Asset Type	Asset Details	Commissioning Date	Asset [ Length (m)	Description Diameter (mm)	Inlcude in DSP?	Justification	MEERA Value	Recoverable Proportion	Recove MEE
Narromine	6100000307	Mains	Town Reticulation Water Mains	1950	4.0	150	Exclude	Pre 1989 Asset	\$692	0.0%	\$0
Narromine	6100000308	Mains	Town Reticulation Water Mains	1950	630.0	300	Exclude	Pre 1989 Asset	\$249.178	0.0%	\$0
Narromine	6100000309	Mains	Town Reticulation Water Mains	1950	5.0	300	Exclude	Pre 1989 Asset	\$1.978	0.0%	\$0
Narromine	6100000310	Mains	Town Reticulation Water Mains	1950	530.0	300	Exclude	Pre 1989 Asset	\$209,626	0.0%	\$0
Narromine	6100000311	Mains	Town Reticulation Water Mains	1950	60.0	300	Exclude	Pre 1989 Asset	\$23,731	0.0%	\$
Narromine	6100000311	Mains	Town Reticulation Water Mains	1950	20.0	300	Exclude	Pre 1989 Asset	\$7.910	0.0%	\$
		Mains	Town Reticulation Water Mains	1950			Exclude	Pre 1989 Asset	4.,		
Narromine	6100000313				630.0	300			\$249,178	0.0%	\$
Narromine	6100000314	Mains	Town Reticulation Water Mains	1950	20.0	300	Exclude	Pre 1989 Asset	\$7,910	0.0%	\$
Narromine	6100000315	Mains	Town Reticulation Water Mains	1950	20.0	300	Exclude	Pre 1989 Asset	\$7,910	0.0%	\$
Narromine	6100000316	Mains	Town Reticulation Water Mains	1950	630.0	300	Exclude	Pre 1989 Asset	\$249,178	0.0%	\$
Narromine	6100000035	Mains	Town Reticulation Raw Water Mains	1950	130.0	225	Exclude	Pre 1989 Asset	\$35,350	0.0%	1
Narromine		Bore	Bore 3 Raw Water Supply Bore Civil Works	31/05/1905			Exclude	Pre 1989 Asset	\$65,000	0.0%	
Narromine		Bore	Bore 3 Raw Water Supply Bore Electrical	31/05/1905			Exclude	Pre 1989 Asset	\$29.250	0.0%	
Narromine		Bore	Bore 3 Raw Water Supply Bore Mechanical	31/05/1905			Exclude	Pre 1989 Asset	\$51,350	0.0%	
									+,		
Narromine		Building	Bore 3 Raw Water Supply Building Civil Works	31/05/1905			Exclude	Pre 1989 Asset	\$13,910	0.0%	5
Narromine		Building	Bore 3 Raw Water Supply Building Mechanical	31/05/1905			Exclude	Pre 1989 Asset	\$1,950	0.0%	
Narromine		Chlorine Dosing	Bore 3 Raw Water Supply Chlorine Dosing	31/05/1905			Exclude	Pre 1989 Asset	\$3,250	0.0%	
Narromine	6100000011	Bore	Bore 6 Raw Water Supply Bore Civil Works	1978			Exclude	Pre 1989 Asset	\$64,350	0.0%	
Narromine	6100000012	Bore	Bore 7 Raw Water Supply Bore Civil Works	1979			Exclude	Pre 1989 Asset	\$65.000	0.0%	
Narromine	6100000012	Bore	Bore 8 Raw Water Supply Bore Civil Works	1979			Exclude	Pre 1989 Asset	\$65,000	0.0%	3
	0100000013								,		
Narromine	1	Balance Tank	Narromine High Lift PS Pump Stations Balance Tank Civil Works	1980			Exclude	Pre 1989 Asset	\$183,625	0.0%	
Narromine	1	Building	Narromine High Lift PS Pump Stations Building Civil Works	1980			Exclude	Pre 1989 Asset	\$131,040	0.0%	1 3
Narromine	1	Building	Narromine High Lift PS Pump Stations Building Electrical	1980			Exclude	Pre 1989 Asset	\$23,400	0.0%	
Narromine		Building	Narromine High Lift PS Pump Stations Building Mechanical	1980			Exclude	Pre 1989 Asset	\$14,040	0.0%	
Narromine		Chlorine Dosing	Narromine High Lift PS Pump Stations Chlorine Dosing Mechanical	1980			Exclude	Pre 1989 Asset	\$16,250	0.0%	1 :
Narromine		Building	Nymagee Street Res Potable Water Storage Building Civil Works	1984			Exclude	Pre 1989 Asset	\$4.550	0.0%	
Narromine		Building	Nymagee Street Res Potable Water Storage Building Electrical	1984			Exclude	Pre 1989 Asset	\$14.300	0.0%	
			.,						4,		
Narromine		Building	Nymagee Street Res Potable Water Storage Building Mechanical	1984			Exclude	Pre 1989 Asset	\$3,250	0.0%	
Narromine		Process Systems	Nymagee Street Res Potable Water Storage Process Systems Electrical	1984			Exclude	Pre 1989 Asset	\$149,500	0.0%	5
Narromine		Process Systems	Nymagee Street Res Potable Water Storage Process Systems Mechanical	1984			Exclude	Pre 1989 Asset	\$208,000	0.0%	:
Narromine	6100000017	Reservoir	Nymagee Street Res Potable Water Storage Reservoir Civil Works	1984			Exclude	Pre 1989 Asset	\$1,682,540	0.0%	
Narromine		Reservoir	Nymagee Street Res Potable Water Storage Reservoir Electrical	1984			Exclude	Pre 1989 Asset	\$71.500	0.0%	
Narromine		Reservoir	Nymagee Street Res Potable Water Storage Reservoir Mechanical	1984			Exclude	Pre 1989 Asset	\$454.824	0.0%	
Narromine		Siteworks		1984			Exclude	Pre 1989 Asset	\$113,750	0.0%	1
			Nymagee Street Res Potable Water Storage Siteworks Civil Works						4,		
Narromine		Siteworks	Nymagee Street Res Potable Water Storage Siteworks Electrical	1984			Exclude	Pre 1989 Asset	\$32,500	0.0%	5
Narromine		Siteworks	Nymagee Street Res Potable Water Storage Siteworks Mechanical	1984			Exclude	Pre 1989 Asset	\$54,600	0.0%	
Narromine	6100000015	Bore	Bore 9 Raw Water Supply Bore Civil Works	1987			Exclude	Pre 1989 Asset	\$65,000	0.0%	
Narromine	6100000153	Mains	Town Reticulation Water Mains	1998	801.0	75	Exclude	Reticulation Asset	\$64,352	0.0%	
Narromine	6100000041	Mains	Town Reticulation Raw Water Mains	1989	75.3	100	Exclude	Reticulation Asset	\$8,842	0.0%	
Narromine	6100000043	Mains	Town Reticulation Raw Water Mains	1989	146.3	100	Exclude	Reticulation Asset	\$17.179	0.0%	1
									. , .		
Narromine	6100000037	Mains	Town Reticulation Raw Water Mains	1996	192.0	100	Exclude	Reticulation Asset	\$22,545	0.0%	
Narromine	6100000038	Mains	Town Reticulation Raw Water Mains	1996	63.6	100	Exclude	Reticulation Asset	\$7,471	0.0%	5
Narromine	6100000039	Mains	Town Reticulation Raw Water Mains	1996	228.2	100	Exclude	Reticulation Asset	\$26,795	0.0%	
Narromine	6100000040	Mains	Town Reticulation Raw Water Mains	1996	264.4	100	Exclude	Reticulation Asset	\$31,046	0.0%	
Narromine	6100000042	Mains	Town Reticulation Raw Water Mains	1996	133.3	100	Exclude	Reticulation Asset	\$15,652	0.0%	
Narromine	6100000044	Mains	Town Reticulation Raw Water Mains	1996	33.6	100	Exclude	Reticulation Asset	\$3.945	0.0%	
Narromine	6100000044	Mains	Town Reticulation Water Mains	1989	80.0	150	Include	Trunk Watermain, Post 1989 asset	\$13.843	7.2%	s
									+ ,		-
Narromine	6100000220	Mains	Town Reticulation Water Mains	1996	235.0	150	Include	Trunk Watermain, Post 1989 asset	\$40,664	7.2%	\$2
Narromine	6100000045	Mains	Town Reticulation Raw Water Mains	2006	299.0	150	Include	Trunk Watermain, Post 1989 asset	\$51,739	7.2%	\$3
Narromine	6100000046	Mains	Town Reticulation Raw Water Mains	2006	72.0	150	Include	Trunk Watermain, Post 1989 asset	\$12,459	7.2%	\$
Narromine	6100000047	Mains	Town Reticulation Raw Water Mains	2006	428.5	150	Include	Trunk Watermain, Post 1989 asset	\$74,148	7.2%	\$5
Narromine	6100000048	Mains	Town Reticulation Raw Water Mains	2006	42.0	150	Include	Trunk Watermain, Post 1989 asset	\$7.268	7.2%	s
Narromine	6100000077	Mains	Town Reticulation Water Mains	2007	605.0	150	Include	Trunk Watermain, Post 1989 asset	\$104.689	7.2%	\$7
Narromine	6100000077	Mains	Town Reticulation Water Mains	2007	570.0	150	Include	Trunk Watermain, Post 1989 asset	\$98,633	7.2%	\$7
									+,		***
Narromine	6100000176	Mains	Town Reticulation Water Mains	2007	150.0	150	Include	Trunk Watermain, Post 1989 asset	\$25,956	7.2%	\$1
Narromine	6100000119	Mains	Town Reticulation Water Mains	2008	245.0	150	Include	Trunk Watermain, Post 1989 asset	\$42,395	7.2%	\$3
Narromine	6100000130	Mains	Town Reticulation Water Mains	2008	150.0	150	Include	Trunk Watermain, Post 1989 asset	\$25,956	7.2%	\$1
Narromine	6100000157	Mains	Town Reticulation Water Mains	2008	150.0	150	Include	Trunk Watermain, Post 1989 asset	\$25,956	7.2%	\$1
Narromine	6100000165	Mains	Town Reticulation Water Mains	2008	65.0	150	Include	Trunk Watermain, Post 1989 asset	\$11.248	7.2%	\$
Narromine	6100000138	Mains	Town Reticulation Water Mains	2008	250.0	150	Include	Trunk Watermain, Post 1989 asset	\$43,260	7.2%	\$3
	6100000138		Town Reticulation Water Mains Town Reticulation Water Mains					, , , , , , , , , , , , , , , , , , , ,	,		
Narromine		Mains		2008	155.0	150	Include	Trunk Watermain, Post 1989 asset	\$26,821	7.2%	\$1
Narromine	6100000211	Mains	Town Reticulation Water Mains	2008	55.0	150	Include	Trunk Watermain, Post 1989 asset	\$9,517	7.2%	\$1
Narromine	6100000175	Mains	Town Reticulation Water Mains	2008	500.0	150	Include	Trunk Watermain, Post 1989 asset	\$86,520	7.2%	\$6
Narromine	6100000135	Mains	Town Reticulation Water Mains	2009	150.0	150	Include	Trunk Watermain, Post 1989 asset	\$25,956	7.2%	\$1
Narromine	6100000260	Mains	Town Reticulation Water Mains	2009	265.0	150	Include	Trunk Watermain, Post 1989 asset	\$45,856	7.2%	\$3
Narromine	6100000104	Mains	Town Reticulation Water Mains	2009	165.0	150	Include	Trunk Watermain, Post 1989 asset	\$28.552	7.2%	\$2
Narromine	6100000104	Mains	Town Reticulation Water Mains	2009	275.0	150	Include	Trunk Watermain, Post 1969 asset	\$47.586	7.2%	\$3
									+,		
Narromine	6100000272	Mains	Town Reticulation Water Mains	2009	65.0	150	Include	Trunk Watermain, Post 1989 asset	\$11,248	7.2%	\$
Narromine	6100000273	Mains	Town Reticulation Water Mains	2009	45.0	150	Include	Trunk Watermain, Post 1989 asset	\$7,787	7.2%	\$
Narromine	6100000074	Mains	Town Reticulation Water Mains	2009	550.0	150	Include	Trunk Watermain, Post 1989 asset	\$95,172	7.2%	\$6
Narromine	6100000065	Mains	Town Reticulation Water Mains	2010	27.0	150	Include	Trunk Watermain, Post 1989 asset	\$4.672	7.2%	s
Narromine	6100000066	Mains	Town Reticulation Water Mains	2010	195.0	150	Include	Trunk Watermain, Post 1989 asset	\$33,743	7.2%	\$2
									400,		
Narromine	6100000067	Mains	Town Reticulation Water Mains	2010	355.0	150	Include	Trunk Watermain, Post 1989 asset	\$61,429	7.2%	\$4
Narromine	6100000257	Mains	Town Reticulation Water Mains	2010	225.0	150	Include	Trunk Watermain, Post 1989 asset	\$38,934	7.2%	\$2,
Narromine	6100000108	Mains	Town Reticulation Water Mains	2010	185.0	150	Include	Trunk Watermain, Post 1989 asset	\$32.012	7.2%	\$2

Memoriss   100000002   Main   The Politication Was flown   The Politicat	Asset Service Area(s)	Asset No.	Asset Type	Asset Details	Commissioning Date	Asset [ Length (m)	Description Diameter (mm)	Inlcude in DSP?	Justification	MEERA Value	Recoverable Proportion	Recovera MEERA
Marcon   M	Narromine	6100000062	Mains	Town Reticulation Water Mains	2010			Include	Trunk Watermain, Post 1989 asset	\$24,226	7.2%	\$1,748
Marches   (1900)  Mark	Narromine	6100000174	Mains	Town Reticulation Water Mains	2011	190.0	150	Include	Trunk Watermain, Post 1989 asset	\$32,878	7.2%	\$2,373
Number   100000000000000000000000000000000000	Narromine	6100000254	Mains	Town Reticulation Water Mains	2011	230.0	150	Include	Trunk Watermain, Post 1989 asset	\$39,799	7.2%	\$2,872
Marcellane   Colorogo   Colorog	Narromine	6100000170	Mains	Town Reticulation Water Mains	2011	390.0	150	Include	Trunk Watermain, Post 1989 asset	\$67,486	7.2%	\$4,870
Montrollane   Colonomic   Montrollane   Colonomic	Narromine	6100000267	Mains	Town Reticulation Water Mains	2011	225.0	150	Include	Trunk Watermain, Post 1989 asset	\$38,934	7.2%	\$2,810
Nome	Narromine	6100000277	Mains	Town Reticulation Water Mains	2011	92.0	150	Include	Trunk Watermain, Post 1989 asset	\$15,920	7.2%	\$1,149
Name	Narromine	6100000093	Mains	Town Reticulation Water Mains	2011	230.0	150	Include	Trunk Watermain, Post 1989 asset	\$39,799	7.2%	\$2,872
Section   Marie   Town Residence from Village   Marie   Town Village   Town V	Narromine	6100000092	Mains	Town Reticulation Water Mains	2012	150.0	150	Include	Trunk Watermain, Post 1989 asset	\$25,956	7.2%	\$1,873
Section   Marie   Town Residence from Village   Marie   Town Village   Town V	Narromine		Mains	Town Reticulation Water Mains	2016		150	Include	Trunk Watermain, Post 1989 asset	\$0	7.2%	\$0
Newtonian   Strict   Main		6100000036		Town Reticulation Raw Water Mains		82.4			Trunk Watermain, Post 1989 asset	\$19.351		\$1,397
Non-combo	Narromine	6100000194	Mains	Town Reticulation Water Mains	2011	70.0	200	Include	Trunk Watermain, Post 1989 asset		7.2%	\$1,186
Noncoming   100000000000000000000000000000000000	Narromine		Mains	Town Reticulation Water Mains	2016	1200.0	250	Include	Trunk Watermain, Post 1989 asset	\$370.800		\$26.76
Name	Narromine	6100000052	Mains	Town Reticulation Water Mains			300					\$1.855
Namework   6100000000   Name	Narromine	6100000054	Mains	Town Reticulation Water Mains	1998	65.0		Include	Trunk Watermain, Post 1989 asset	\$25,709	7.2%	\$1.855
Marconian   \$1000000000   Maria   Town Endocation Water Nature   1998   40.0   300   Notable Notable Notable Nation   1998   40.0   300   Notable Notable Notable Nation   1998	Narromine	6100000083	Mains					Include		\$39.552		\$2,854
Marconice   400000016   Marco   Tron Relatation Water Marco   1990   60.0   300   Incide   Tron Water Marconice   1990   60.0   100.0   Incide   Tron Relatation Water Marconice   1990   60.0   100.0   Incide   Tron Relatation Water Marconice   1990   60.0   100.0   Incide   Tron Relatation Water Marconice   1990   100.0   Incide   1990												\$1,142
Marconice   6100000104										T		\$1,142
Namework   410000154   Mark   True Reforable Name Name   1902   46.5   500   Include   Name Name   10000000   Mark   Name   10000000   Mark   Name Name   10000000   Mark   Name Name   10000000   Mark   Name Name Name Name   10000000   Name Name Name Name Name Name Name Name												\$1,898
Namerome												
Namonice   Maria												\$1,898
Narrome									, , , , , , , , , , , , , , , , , , , ,			\$1,898
Nameronice   Bor   Bow Neet Supply Bore Electrical   1979   Eclusies   Per 1889 Acade   502,000   D.N.   Nameronice   Bor   Eclusies   Per 1889 Acade   502,000   D.N.   Nameronice   Bor   Bow Neet Supply Bore Electrical   1979   Eclusies   Per 1889 Acade   502,000   D.N.   Nameronice   Bor   Bow Neet Supply Bore Electrical   1970   Eclusies   Per 1889 Acade   502,000   D.N.   Nameronice   Building   Bor   Files Water Elegany Bore Electrical   1970   Eclusies   Per 1889 Acade   502,000   D.N.   Nameronice   Building   Bor   Files Water Elegany Bore Electrical   1970   Eclusies   Per 1889 Acade   502,000   D.N.   Nameronice   Building   Bor   Files Water Elegany Bore Electrical   1970   Eclusies   Per 1889 Acade   502,000   D.N.   Nameronice   Building   Bor   Files Water Elegany Building   Files Wate		6100000090				70.0				4		\$1,998
Namonine   Building   Bore   Raw Wiser Supply Detail Style   Wides   Style   Wides   Style   Wides   Style   Wides   Style							300			,		\$8,563
Dubling   Dubl						1				+,		\$0
Namerime	Narromine									+,		\$0
Namerinale   Bore   Bore Alex Water Supply Board Cod Works   D079   Existing   Per 1999 Austral   \$72,00   O75												\$0
Namorome   Bore   Bore   Real Water Supply Bore Electrical   1979   Electrical   Pr 1999 Asset   523-250   0.0%   Namorome   Burling   Bore   Real Water Supply Bore   1970   Clubbe   Pr 1999 Asset   513-510   0.0%   Namorome   Bore   Bore   Real Water Supply Bore   1970   Clubbe   Pr 1999 Asset   513-510   0.0%   Namorome   Bore   Bore   A Real Water Supply Bore   1970   Clubbe   Pr 1999 Asset   513-510   0.0%   Namorome   Bore   Bore   A Real Water Supply Bore   1970   Clubbe   Pr 1999 Asset   513-510   0.0%   Namorome   Bore   Bore   A Real Water Supply Bore   1970   Clubbe   Pr 1999 Asset   1990   7.2%   Namorome   Bore   Bore   A Real Water Supply Bore   1970   Clubbe   Pr 1999 Asset   1990   7.2%   Namorome   Bore   Bore   A Real Water Supply Bore   Electrical   1979   Clubbe   Pr 1999 Asset   1990   7.2%   Namorome   Bore   Bore   Real Water Supply Bore   Electrical   1979   Clubbe   Pr 1999 Asset   1990   7.2%   Namorome   Burling   Bore   Real Water Supply Bore   Electrical   1970   Clubbe   Pr 1999 Asset   1990   7.2%   Namorome   Burling   Burling   Bore   Real Water Supply Bore   Electrical   1970   Clubbe   Pr 1999 Asset   1990   19	Narromine		Building	Bore 6 Raw Water Supply Building Mechanical	1978			Exclude	Pre 1989 Asset	\$4,550	0.0%	\$0
Noncombe   Bore   Bore   Faw Water Supply Burding (pull Votes   1979   Exclude   Pro 1999 Asset   \$31,300   O.7%   Noncombe   Building   Bore   Faw Water Supply Burding (pull Votes   1979   Exclude   Pro 1999 Asset   \$32,000   O.7%   Noncombe   Bore   Bore   An analysis   Supply Burding (pull Votes   1979   Exclude   Pro 1999 Asset   \$32,000   O.7%   Noncombe   Bore   Bore   An analysis   Supply Burding (pull Votes   1979   Exclude   Pro 1999 Asset   \$32,000   O.7%   Noncombe   Bore   Bore   Bore   Bore   An analysis   Supply Burding (pull Votes   1979   Exclude   Pro 1999 Asset   \$32,000   O.7%   Noncombe   Bore   Bore   Bore   An analysis   Supply Burding (pull Votes   1979   Exclude   Pro 1999 Asset   \$32,000   O.7%   Noncombe   Bore	Narromine		Bore	Bore 6A Raw Water Supply Bore Civil Works	2016			Include	Trunk asset, post 1989	\$102,700	7.2%	\$7,4
Building	Narromine		Bore	Bore 7 Raw Water Supply Bore Electrical	1979			Exclude	Pre 1989 Asset	\$29,250	0.0%	\$0
Namonine   Bulding   Bior F Rew Water Supply Bulding Section(s)   1979   Exclude   Pin 1989 Asset   \$13,910   0.0%   Namonine   Bulding   Bior F Rew Water Supply Bom Cell Works   2016   Include   Pin 1989 Asset   \$13,200   0.0%   Namonine   Bior   Bior F A Rew Water Supply Bom Cell Works   2016   Include   Pin 1989 Asset   1,000   0.0%   Namonine   Bior   Bior A Rew Water Supply Bom Evel Wat	Narromine		Bore	Bore 7 Raw Water Supply Bore Mechanical	1979			Exclude	Pre 1989 Asset	\$51,350	0.0%	\$0
Nomerome   Building   Bore   Flaw Water Supply Bucklang Mechanical   1979   Exclude   Trank asset, post 1989   580   20	Narromine		Building		1979			Exclude	Pre 1989 Asset	\$13,910	0.0%	\$0
Bore   Bore   Bore   A Row Valer Supply Bow Cell Works   2016   Include   Trank asset post 1989   587,100   7.2%   Narromine   Bore   Bore   Row Valer Supply Bow Electrical   2018   Include   Trank asset, post 1990   551,700   7.2%   Narromine   Bore   Bore   Row Valer Supply Bow Electrical   1177   Ended   Ph 1906 Asset   202.200   0.7%   Narromine   Building   Bone Rew Waler Supply Building Cell Works   1979   Ended   Ph 1906 Asset   33.200   0.7%   Narromine   Building   Bone Rew Waler Supply Bow Electrical   1987   Ended   Ph 1906 Asset   33.200   0.7%   Narromine   Building   Bone Rew Waler Supply Bow Electrical   1987   Ended   Ph 1906 Asset   33.200   0.7%   Narromine   Building   Bone Rew Waler Supply Bow Electrical   1987   Ended   Ph 1906 Asset   33.200   0.7%   Narromine   Building   Bone Rew Waler Supply Bow Electrical   1987   Ended   Ph 1906 Asset   33.200   0.7%   Narromine   Building   Bone Rew Waler Supply Bow Electrical   1987   Ended   Ph 1906 Asset   33.200   0.7%   Narromine   Building   Bone Rew Waler Supply Bow Electrical   1987   Ended   Ph 1906 Asset   313.200   0.7%   Narromine   Building   Bone Rew Waler Supply Bow Electrical   1987   Ended   Ph 1906 Asset   313.200   0.7%   Narromine   Building   Bone Rew Waler Supply Bow Electrical   1987   Ended   Ph 1906 Asset   313.200   0.7%   Narromine   Arration-System   Duly Steer Polable Waler Rew Polabl	Narromine				1979			Exclude	Pre 1989 Asset	\$3.250	0.0%	\$0
Namonime   Bore   Bore / Raw Water Supply Some Exclusional   2016   Include   Trusk asset, post 1989   551.250   7.2%   Namonime   Bore   Bore / Raw Water Supply Bore Mechanical   1979   Eculdor   Per 1990 Asset   522.250   0.0%   Namonime   Bore   Bore / Raw Water Supply Bore Mechanical   1979   Eculdor   Per 1990 Asset   522.250   0.0%   Namonime   Per 1990 Asset   522.500   0.0%   Per 1990 Asset   522.000   0.0%   Per 1990 Asset   522.500   0.0%   Per 1990 Asset   522.000   0.0%   Per 1990 A	Narromine		Bore		2016			Include	Trunk asset nost 1989	\$87 100	7.2%	\$6,28
Bore   Bore   Bore   Raw Water Supply Bore Beckeding   2016   Include   Trush asset, post 1989   \$51,350   7-7/6										+,		\$4,4
Namoranine   Bore   Bore   Bore   Bore   Bore   Bore   Bore   Raw Water Supply Bord   Bore						-						\$3,7
Narromine   Bore   Bore   Baw Water Supply Building (						-				+,		\$3,70
Narromine   Building   Bore 8 Raw Water Supply Building Activity Only						-						\$0
Narromine   Building   Bore SRaw Water Supply Building Mechanical   1979   Exclude   Pre 1989 Asset   \$3,250   0.0%   Narromine   Bore   Bore   Bore   Raw Water Supply Bore Mechanical   1987   Exclude   Pre 1989 Asset   \$32,250   0.0%   Narromine   Building   Bore Raw Water Supply Bore Mechanical   1987   Exclude   Pre 1989 Asset   \$33,300   0.0%   Narromine   Building   Bore Raw Water Supply Building (and Works   1987   Exclude   Pre 1989 Asset   \$13,310   0.0%   Narromine   Building   Bore Raw Water Supply Building (and Works   1987   Exclude   Pre 1989 Asset   \$13,300   0.0%   Narromine   Aeration System   Duffy Steet Potable Water Raw Patable Wat												
Narromine   Bore   Bo												\$0
Narromine   Bore   Bo												\$0
Building   Bore   Raw Water Supply Building (mill Mechanical   1987   1987   1987   1987   1987   1987   1988										,		\$0
Building   Bore 9 Raw Water Supply Building Mechanical   1997												\$0
Narromine   Bore   Bore   Bore   Bore   State   Stat				117						+ ,		\$0
Narromine   Aeralion System   Duffy Street Potable Water Res Pot										+-,		\$0
Acration System   Building   Duffy Street Potable Water Storage Aeration System Mechanical   1965   Exclude   Pre 1989 Asset   \$14,750   0.0%   Narromine   Building   Duffy Street Potable Water Res Potable Water Storage Building Cliff Works   1965   Exclude   Pre 1989 Asset   \$14,000   0.0%   Narromine   Storage Building   Duffy Street Potable Water Res Potable Water Storage Building Bettinal   1965   Exclude   Pre 1989 Asset   \$3,250   0.0%   Narromine   Storage Building Bettinal   1965   Exclude   Pre 1989 Asset   \$3,250   0.0%   Narromine   Storage Building Bettinal   1965   Exclude   Pre 1989 Asset   \$3,250   0.0%   Narromine   Storage Building Bettinal   1965   Exclude   Pre 1989 Asset   \$3,250   0.0%   Narromine   Storage Bettinal   Storage Reservoir Colf Works   1965   Exclude   Pre 1989 Asset   \$1,653,777   0.0%   Narromine   Storage Potable Water Res Potable Water Storage Reservoir Coulting   Duffy Steret Potable Water Res Potable Water Storage Reservoir Coulting   Duffy Steret Potable Water Res Potable Water Res Potable Water Storage Reservoir Electrical   1965   Exclude   Pre 1989 Asset   \$1,653,777   0.0%   Narromine   Steworks   Duffy Steret Potable Water Res Potable												\$8,9
Building   Duffy Street Potable Water Res Potable Water Storage Building Determination   1995   19	Narromine		Aeration System		1965			Exclude	Pre 1989 Asset	\$70,200	0.0%	\$0
Narromine   Building   Duffy Street Potable Water Res Potable Water Storage Building Electrical   1965   Exclude   Pre 1988 Asset   \$3.250   0.0%	Narromine		Aeration System	Duffy Street Potable Water Res Potable Water Storage Aeration System Mechanical	1965			Exclude	Pre 1989 Asset	\$74,750	0.0%	\$0
Narromine   Sudding   Duffy Street Potable Water Res Potable Water Res Reservoir Unffy Street Potable Water Res Reservoir Unffy Street Potable Water Res P	Narromine		Building	Duffy Street Potable Water Res Potable Water Storage Building Civil Works	1965			Exclude	Pre 1989 Asset	\$14,300	0.0%	\$0
Narromine   G10000016   Reservoir   Duffy Street Potable Water Res Potable Water Storage Reservoir Coating   2018   Exclude   Pre 1889 Asset   \$1,683,777   0.0%   Narromine   Reservoir   Duffy Street Potable Water Res Potable Water Storage Reservoir Coating   2018   Exclude   Reservoir   Duffy Street Potable Water Res Potable Water Storage Reservoir Coating   2018   Exclude   Reservoir   Duffy Street Potable Water Res Potable Water Storage Reservoir Coating   2018   Exclude   Pre 1889 Asset   \$1,92,972   0.0%   Narromine   Reservoir   Duffy Street Potable Water Res Potable Water Storage Reservoir Mechanical   1965   Exclude   Pre 1989 Asset   \$1,95,00   0.0%   Narromine   Steworks   Duffy Street Potable Water Res Potable Water Storage Steworks Civil Works   1965   Exclude   Pre 1989 Asset   \$1,95,00   0.0%   Narromine   Steworks   Duffy Street Potable Water Storage Steworks Civil Works   1965   Exclude   Pre 1989 Asset   \$1,95,00   0.0%   Narromine   Steworks   Duffy Street Potable Water Storage Steworks Electrical   1965   Exclude   Pre 1989 Asset   \$1,95,00   0.0%   Narromine   Steworks   Duffy Street Potable Water Storage Steworks Mechanical   1965   Exclude   Pre 1989 Asset   \$30,420   0.0%   Narromine   Steworks   Duffy Street Potable Water Storage Steworks Mechanical   1965   Include   Pre 1989 Asset   \$30,420   0.0%   Narromine   Aeration System   Narromine High Lift PS Pump Stations Aeration System Electrical   2010   Include   Trunk asset, post 1989   \$57,200   7.2%   Narromine   Steworks   Narromine High Lift PS Pump Stations Balance Tank Mechanical   1980   Exclude   Pre 1989 Asset   \$9,850   0.0%   Narromine   High Lift PS Pump Stations Balance Tank Mechanical   1980   Exclude   Pre 1989 Asset   \$182,000   0.0%   Narromine   High Lift PS Pump Stations Bigling File Electrical   1980   Exclude   Pre 1989 Asset   \$182,000   0.0%   Narromine   River PS Pump Stations Bigling File Electrical   1980   Exclude   Pre 1989 Asset   \$182,000   0.0%   Narromine   River PS Pump Stations River PS Mechanical   19	Narromine		Building	Duffy Street Potable Water Res Potable Water Storage Building Electrical	1965			Exclude	Pre 1989 Asset	\$3,250	0.0%	\$0
Narromine   Reservoir   Duffy Street Potable Water Res Potable Water Storage Reservoir Civil Works   1965   Exclude   Per 1989 Asset   \$1,663,773   0.0%   Narromine   Reservoir   Duffy Street Potable Water Res Potable Water Storage Reservoir Coating   2018   Exclude   Maintenance Item   \$192,972   0.0%   Narromine   Reservoir   Duffy Street Potable Water Res Potable Water Storage Reservoir Coating   2018   Exclude   Per 1989 Asset   \$1,603,773   0.0%   Narromine   Reservoir   Duffy Street Potable Water Res Potable Water Storage Reservoir Electrical   1965   Exclude   Per 1989 Asset   \$435,578   0.0%   Narromine   Siteworks   Duffy Street Potable Water Storage Reservoir Mechanical   1965   Exclude   Per 1989 Asset   \$435,578   0.0%   Narromine   Siteworks   Duffy Street Potable Water Res Potable Water Storage Siteworks Civil Works   1965   Exclude   Per 1989 Asset   \$435,578   0.0%   Narromine   Siteworks   Duffy Street Potable Water Res Potable Water Storage Siteworks Civil Works   1965   Exclude   Per 1989 Asset   \$19,500   0.0%   Narromine   Siteworks   Duffy Street Potable Water Res Potable Water Storage Siteworks Mechanical   1965   Exclude   Per 1989 Asset   \$19,500   0.0%   Narromine   Narro	Narromine		Building	Duffy Street Potable Water Res Potable Water Storage Building Mechanical	1965			Exclude	Pre 1989 Asset	\$4.550	0.0%	\$0
Narromine   Reservoir   Duffy Street Potable Water Res Potable Water Storage Reservoir Coating   2018   Exclude   Maintenance Item   \$347,350   0.0%   Narromine   Reservoir   Duffy Street Potable Water Res Potable Water Storage Reservoir Coating   2018   Exclude   Maintenance Item   \$192,972   0.0%   Narromine   Reservoir   Duffy Street Potable Water Res Potable Water Storage Reservoir Electrical   1985   Exclude   Pre 1999 Asset   \$371,500   0.0%   Narromine   Reservoir   Duffy Street Potable Water Res Potable Water Storage Reservoir Mechanical   1995   Exclude   Pre 1999 Asset   \$435,578   0.0%   Narromine   Siteworks   Duffy Street Potable Water Storage Siteworks   Coll Works   1995   Exclude   Pre 1999 Asset   \$435,578   0.0%   Narromine   Siteworks   Duffy Street Potable Water Res Potable Water Storage Siteworks   1995   Exclude   Pre 1999 Asset   \$435,578   0.0%   Narromine   Siteworks   Duffy Street Potable Water Res Potable Water Storage Siteworks   1995   Exclude   Pre 1999 Asset   \$435,578   0.0%   Narromine   Siteworks   Duffy Street Potable Water Res Potable Water Storage Siteworks   1995   Exclude   Pre 1999 Asset   \$435,578   0.0%   Narromine   Siteworks   Duffy Street Potable Water Storage Siteworks   Solage Sit	Narromine	6100000016										\$0
Narromine   Reservoir   Duffy Street Potable Water Res Potable Water Storage Reservoir Celectrical   1965   Exclude   Reservoir   Duffy Street Potable Water Res Potable Water Storage Reservoir Electrical   1965   Exclude   Pre 1989 Asset   \$435,578   0.0%   Narromine   Siteworks   Duffy Street Potable Water Res Potable Water Storage Reservoir Mechanical   1965   Exclude   Pre 1989 Asset   \$435,578   0.0%   Narromine   Siteworks   Duffy Street Potable Water Res Potable Water Storage Siteworks Civil Works   1965   Exclude   Pre 1989 Asset   \$435,678   0.0%   Narromine   Siteworks   Duffy Street Potable Water Res Pota	Narromine		Reservoir	Duffy Street Potable Water Res Potable Water Storage Reservoir Coating	2018			Exclude	Maintenance Item		0.0%	\$0
Narromine   Reservoir   Duffy Street Potable Water Res Potable Water Storage Reservoir Electrical   1965   Exclude   Pre 1989 Asset   \$435,578   0.0%   Narromine   Siteworks   Duffy Street Potable Water Res Potable Water Storage Siteworks Civil Works   1965   Narromine   Siteworks   Duffy Street Potable Water Res Potable Water Storage Siteworks Civil Works   1965   Narromine   Siteworks   Duffy Street Potable Water Res Potable Water Storage Siteworks Civil Works   1965   Narromine   Siteworks   Duffy Street Potable Water Storage Siteworks Mechanical   1965   Narromine   Siteworks   Duffy Street Potable Water Storage Siteworks Mechanical   1965   Narromine   Bore   Duffy Street Potable Water Storage Siteworks Mechanical   1965   Narromine   Bore   Monitoring Hole It Raw Water Supply Bore Civil Works   2015   Narromine   Aeration System   Aeration System Mechanical   2010   Narromine   Aeration System   Narromine High Lift PS Pump Stations Aeration System Mechanical   2010   Narromine   Balance Tank   Narromine High Lift PS Pump Stations Balance Tank Electrical   1980   Narromine   Balance Tank   Narromine High Lift PS Pump Stations Balance Tank Electrical   1980   Narromine   High Lift PS   Narromine High Lift PS Pump Stations High Lift PS Electrical   1980   Narromine   High Lift PS   Narromine High Lift PS Pump Stations Building Pump Pump Pump Pump Pump Pump Pump Pump	Narromine		Reservoir	Duffy Street Potable Water Res Potable Water Storage Reservoir Coating	2018			Exclude	Maintenance Item		0.0%	\$0
Narromine   Reservoir   Duffy Street Potable Water Res Potable Water Storage Reservoir Mechanical   1965   Exclude   Pre 1989 Asset   \$435,578   0.0%   Narromine   Siteworks   Duffy Street Potable Water Res Potable Water Storage Siteworks   1965   Exclude   Pre 1989 Asset   \$19,500   0.0%   Narromine   Siteworks   Duffy Street Potable Water Res Potable Water Storage Siteworks Cit Works	Narromine		Reservoir		1965			Exclude	Pre 1989 Asset	\$71.500	0.0%	SC
Narromine   Siteworks   Duffy Street Potable Water Res Potable Water Res Potable Water Storage Siteworks Civil Works   1965										+,		\$0
Narromine   Siteworks   Duffy Street Potable Water Res Potable Water Storage Siteworks Electrical   1965   Exclude   Pre 1989 Asset   \$19,500   0.0%												\$0
Narromine   Siteworks   Duffy Street Potable Water Res Potable Water Storage Siteworks Mechanical   1965   Exclude   Pre 1989 Asset   \$30,420   0.0%   Narromine   Bore   Monitoring Hole   Raw Water Supply Bore Civil Works   2015   Include   Trunk asset, post 1989   \$52,000   7.2%   Narromine   River PS   Uniform Stations Aeration System   Narromine High Lift PS Pump Stations Aeration System Mechanical   2010   Include   Trunk asset, post 1989   \$57,200   7.2%   Narromine   River PS   Pump Stations Aeration System Mechanical   2010   Include   Trunk asset, post 1989   \$57,200   7.2%   Narromine   River PS   Pump Stations Aeration System Mechanical   1980   Exclude   Pre 1989 Asset   \$84,60   0.0%   Narromine   River PS   Pump Stations Balance Tank   Rectical   1980   Exclude   Pre 1989 Asset   \$88,80   0.0%   Narromine   Riph Lift PS   Pump Stations High Lift PS   Pump Stations High Lift PS   Pump Stations Riph Lift PS   Raw Riph Lift PS   Pump Stations Riph Riph Lift PS   Pump Stations Riph Riph Lift PS   Pump Stations Riph Riph Riph Riph Riph Riph Riph Riph										,		\$0
Narromine   Bore												\$0
Narromine   Aeration System   Narromine High Lift PS Pump Stations Aeration System Electrical   2010   Include   Trunk asset, post 1989   \$26,000   7.2%										, .		\$3,7
Narromine         Aeration System         Narromine High Lift PS Pump Stations Aeration System Mechanical         2010         Include         Trunk asset, post 1989         \$57,200         7.2%           Narromine         Balance Tank         Narromine High Lift PS Pump Stations Balance Tank Kechanical         1980         Exclude         Pre 1989 Asset         \$89,830         0.0%           Narromine         High Lift PS         Narromine High Lift PS Pump Stations High Lift PS Electrical         1980         Exclude         Pre 1989 Asset         \$89,830         0.0%           Narromine         High Lift PS         Narromine High Lift PS Pump Stations Pu				9 117					/ /	+,		
Narromine         Balance Tank         Narromine High Lift PS Pump Stations Balance Tank Electrical         1980         Exclude         Pre 1989 Asset         \$8,450         0.0%           Narromine         Balance Tank         Narromine High Lift PS Pump Stations Balance Tank Mechanical         1980         Exclude         Pre 1989 Asset         \$89,830         0.0%           Narromine         High Lift PS         Narromine High Lift PS Pump Stations High PS Pump Stations High Lift PS Pump Stations High Lift PS Pump Stations High Lift PS Pump Stations High PS										,		\$1,8
Narromine         Balance Tank         Narromine High Lift PS Pump Stations Balance Tank Mechanical         1980         Exclude         Pre 1989 Asset         \$89,830         0.0%           Narromine High Lift PS         Narromine High Lift PS Electrical         1980         Exclude         Pre 1989 Asset         \$189,150         0.0%           Narromine         High Lift PS         Narromine High Lift PS Electrical         1980         Exclude         Pre 1989 Asset         \$182,000         0.0%           Narromine         Building         Narromine River PS Pump Stations Building Celorical         1980         Exclude         Pre 1989 Asset         \$182,000         0.0%           Narromine         Building         Narromine River PS Pump Stations Building Electrical         1980         Exclude         Pre 1989 Asset         \$182,000         0.0%           Narromine         Building         Narromine River PS Pump Stations Building Electrical         1980         Exclude         Pre 1989 Asset         \$32,500         0.0%           Narromine         River PS         Narromine River PS Pump Stations River PS Celivil Works         1980         Exclude         Pre 1989 Asset         \$404,300         0.0%           Narromine         River PS         Narromine River PS Pump Stations River PS Electrical         1980         Exclude         Pre 1									//	,		\$4,1
Narromine         High Lift PS         Narromine High Lift PS Pump Stations High Lift PS Electrical         1980         Exclude         Pre 1989 Asset         \$189,150         0.0%           Narromine         High Lift PS         Narromine High Lift PS Pump Stations High Lift PS Mechanical         1980         Exclude         Pre 1989 Asset         \$182,000         0.0%           Narromine         Building         Narromine River PS Pump Stations Building Electrical         1980         Exclude         Pre 1989 Asset         \$182,000         0.0%           Narromine         Building         Narromine River PS Pump Stations Building Electrical         1980         Exclude         Pre 1989 Asset         \$19,500         0.0%           Narromine         Building         Narromine River PS Pump Stations Building Mechanical         1980         Exclude         Pre 1989 Asset         \$32,500         0.0%           Narromine         River PS         Narromine River PS Pump Stations River PS Civil Works         1980         Exclude         Pre 1989 Asset         \$32,500         0.0%           Narromine         River PS         Narromine River PS Pump Stations River PS Electrical         1980         Exclude         Pre 1989 Asset         \$56,550         0.0%           Narromine         River PS         Narromine River PS Pump Stations River PS Mechanical						1	1			+-,		\$0
Narromine         High Lift PS         Narromine High Lift PS Pump Stations High Lift PS Mechanical         1980         Exclude         Pre 1989 Asset         \$182,000         0.0%           Narromine         Building         Narromine River PS Pump Stations Building Electrical         1980         Exclude         Pre 1989 Asset         \$182,000         0.0%           Narromine         Building         Narromine River PS Pump Stations Building Mechanical         1980         Exclude         Pre 1989 Asset         \$19,500         0.0%           Narromine         River PS         Narromine River PS Pump Stations River PS Civil Works         1980         Exclude         Pre 1989 Asset         \$32,500         0.0%           Narromine         River PS         Narromine River PS Pump Stations River PS Clicitical         1980         Exclude         Pre 1989 Asset         \$404,300         0.0%           Narromine         River PS         Narromine River PS Pump Stations River PS Electrical         1980         Exclude         Pre 1989 Asset         \$404,300         0.0%           Narromine         River PS         Narromine River PS Pump Stations River PS Mechanical         1980         Exclude         Pre 1989 Asset         \$97,500         0.0%           Narromine         Mains         Town Reticulation Raw Water Mains Replacement         2009						1	1					\$1
Narromine         Building         Narromine River PS Pump Stations Building Civil Works         1980         Exclude         Pre 1989 Asset         \$182,000         0.0%           Narromine         Building         Narromine River PS Pump Stations Building Mechanical         1980         Exclude         Pre 1989 Asset         \$32,500         0.0%           Narromine         River PS         Narromine River PS Pump Stations River PS Civil Works         1980         Exclude         Pre 1989 Asset         \$32,500         0.0%           Narromine         River PS         Narromine River PS Pump Stations River PS Civil Works         1980         Exclude         Pre 1989 Asset         \$404,300         0.0%           Narromine         River PS         Narromine River PS Pump Stations River PS Mechanical         1980         Exclude         Pre 1989 Asset         \$404,300         0.0%           Narromine         River PS         Narromine River PS Pump Stations River PS Mechanical         1980         Exclude         Pre 1989 Asset         \$97,500         0.0%           Narromine         Mains         Town Reticulation Raw Water Mains Replacement         2009         Exclude         Pre 1989 Asset         \$0         0.0%           Narromine         Mains         Town Reticulation Raw Water Mains Replacement         2010         Exclude							1					\$0
Narromine         Building         Narromine River PS Pump Stations Building Electrical         1980         Exclude         Pre 1989 Asset         \$19,500         0.0%           Narromine         Building         Narromine River PS Pump Stations Building Mechanical         1980         Exclude         Pre 1989 Asset         \$32,500         0.0%           Narromine         River PS         Narromine River PS Pump Stations River PS February         1980         Exclude         Pre 1989 Asset         \$404,300         0.0%           Narromine         River PS         Narromine River PS Pump Stations River PS Electrical         1980         Exclude         Pre 1989 Asset         \$56,550         0.0%           Narromine         River PS         Narromine River PS Pump Stations River PS Bechanical         1980         Exclude         Pre 1989 Asset         \$56,550         0.0%           Narromine         Mains         Town Reticulation Raw Water Mains Replacement         2009         Exclude         Pre 1989 Asset         \$0         0.0%           Narromine         Mains         Town Reticulation Raw Water Mains Replacement         2010         Exclude         \$0         0.0%	Narromine		High Lift PS	Narromine High Lift PS Pump Stations High Lift PS Mechanical	1980	j		Exclude	Pre 1989 Asset	\$182,000	0.0%	\$0
Narromine         Building         Narromine River PS Pump Stations Building Electrical         1980         Exclude         Pre 1989 Asset         \$19,500         0.0%           Narromine         Building         Narromine River PS Pump Stations Building Mechanical         1980         Exclude         Pre 1989 Asset         \$32,500         0.0%           Narromine         River PS         Narromine River PS Pump Stations River PS February         1980         Exclude         Pre 1989 Asset         \$404,300         0.0%           Narromine         River PS         Narromine River PS Pump Stations River PS Electrical         1980         Exclude         Pre 1989 Asset         \$56,550         0.0%           Narromine         River PS         Narromine River PS Pump Stations River PS Bechanical         1980         Exclude         Pre 1989 Asset         \$56,550         0.0%           Narromine         Mains         Town Reticulation Raw Water Mains Replacement         2009         Exclude         Pre 1989 Asset         \$0         0.0%           Narromine         Mains         Town Reticulation Raw Water Mains Replacement         2010         Exclude         \$0         0.0%	Narromine		Building	Narromine River PS Pump Stations Building Civil Works	1980	1		Exclude	Pre 1989 Asset	\$182,000	0.0%	\$0
Narromine         Building         Narromine River PS Pump Stations Building Mechanical         1980         Exclude         Pre 1989 Asset         \$32,500         0.0%           Narromine         River PS         Narromine River PS Pump Stations River PS Pump	Narromine		Building		1980	1		Exclude			0.0%	\$0
Narromine         River PS         Narromine River PS Pump Stations River PS Civil Works         1980         Exclude         Pre 1989 Asset         \$404,300         0.0%           Narromine         River PS         Narromine River PS Pump Stations River PS Electrical         1980         Exclude         Pre 1989 Asset         \$56,550         0.0%           Narromine         River PS         Narromine River PS Pump Stations River PS Mechanical         1980         Exclude         Pre 1989 Asset         \$97,500         0.0%           Narromine         Mains         Town Reticulation Raw Water Mains Replacement         2009         Exclude         Exclude         \$0         0.0%           Narromine         Mains         Town Reticulation Raw Water Mains Replacement         2010         Exclude         \$0         0.0%						1	1					\$
Narromine         River PS         Narromine River PS Pump Stations River PS Electrical         1980         Exclude         Pre 1989 Asset         \$56,550         0.0%           Narromine         River PS         Narromine River PS Pump Stations River PS Mechanical         1980         Exclude         Pre 1989 Asset         \$97,500         0.0%           Narromine         Mains         Town Reticulation Raw Water Mains Replacement         2009         Exclude         Exclude         \$0         0.0%           Narromine         Mains         Town Reticulation Raw Water Mains Replacement         2010         Exclude         \$0         0.0%						1						\$
Narromine         River PS         Narromine River PS Pump Stations River PS Mechanical         1980         Exclude         Pre 1989 Asset         \$97,500         0.0%           Narromine         Mains         Town Reticulation Raw Water Mains Replacement         2009         Exclude         Exclude         \$0         0.0%           Narromine         Mains         Town Reticulation Raw Water Mains Replacement         2010         Exclude         \$0         0.0%				· ·		1				,		\$
Narromine         Mains         Town Reticulation Raw Water Mains Replacement         2009         Exclude         \$0         0.0%           Narromine         Mains         Town Reticulation Raw Water Mains Replacement         2010         Exclude         \$0         0.0%						-				+,		\$
Narromine         Mains         Town Reticulation Raw Water Mains Replacement         2010         Exclude         \$0         0.0%						1			Pre 1989 Asset	,		
						4	1					\$0
Narromine Mains Town Reticulation Raw Water Mains Replacement 2011 Exclude \$0 0.0%						1	1					\$1
Narromine Chlorine Dosing Narromine High Lift PS 2018 Include Trunk asset, post 1989 \$250,000 7.2%	Narromine	1	Mains	Town Reticulation Raw Water Mains Replacement	2011		1					\$18

Calculation of the Recoverable Portion:

Areas served by Assets	ET Uptake 1995/96 - 2048/49	Total ET 2048/49	Growth Proportion
Narromine	123	1,704	7.2%

Exisiting Assets -	Sewerage										
Asset Service Area(s)	Asset No.	Asset Type	Asset Details	Commissioning Date	Asset De Length (m)	scription Dia (mm)	Inlcude in DSP?	Justification	MEERA Value	Recoverable Proportion	Recoverable MEERA
Narromine	7100000001	Pump Stations	PS 1 Nymagee Street West / Coles Lane Pump Stations Dry Well Civil Work	1966	NA NA	NA	Exclude	Pre 1989 asset	\$616,821	0.0%	\$0
Narromine		Pump Stations	SPS 1 Nymagee Street West / Coles Lane Pump Stations Dry Well Electrical	1966	NA	NA	Exclude	Pre 1989 asset	\$19,500	0.0%	\$0
Narromine		Pump Stations	SPS 1 Nymagee Street West / Coles Lane Pump Stations Electrical RTU	1966	NA	NA	Exclude	Pre 1989 asset	\$18,200	0.0%	\$0
Narromine		Pump Stations	SPS 1 Nymagee Street West / Coles Lane Pump Stations Electrical	1966	NA	NA	Exclude	Pre 1989 asset	\$76,700	0.0%	\$0
Narromine		Pump Stations	PS 1 Nymagee Street West / Coles Lane Pump Stations Dry Well Mechanica	1966	NA	NA	Exclude	Pre 1989 asset	\$32,500	0.0%	\$0
Narromine		Pump Stations	SPS 1 Nymagee Street West / Coles Lane Pump Stations Pipework	1966	NA	NA	Exclude	Pre 1989 asset	\$84,500	0.0%	\$0
Narromine		Pump Stations	SPS 1 Nymagee Street West / Coles Lane Pump Stations Valves	1966	NA	NA	Exclude	Pre 1989 asset	\$36,400	0.0%	\$0
Narromine		Pump Stations	SPS 1 Nymagee Street West / Coles Lane Pump Stations Siteworks	1966	NA	NA	Exclude	Pre 1989 asset	\$11,375	0.0%	\$0
Narromine		Pump Stations	SPS 1 Nymagee Street West / Coles Lane Pump Stations Pump 1	2009	NA	NA	Include	Trunk Asset, Post 1989	\$67,600	7.2%	\$4,879
Narromine		Pump Stations	SPS 1 Nymagee Street West / Coles Lane Pump Stations Pump 2	1966 1986	NA NA	NA NA	Exclude	Pre 1989 asset	\$67,600	0.0%	\$0 \$0
Trangle		Pump Stations	SPS 1 Mitchell Highway Pump Stations Pipework	1986	NA NA	NA NA	Exclude Exclude	Pre 1989 asset Pre 1989 asset	\$23,400	0.0%	\$0 \$0
Trangie Trangie		Pump Stations Pump Stations	SPS 1 Mitchell Highway Pump Stations Valves SPS 1 Mitchell Highway Pump Stations Electrical	1986	NA NA	NA NA	Exclude	Pre 1989 asset	\$11,700 \$56,680	0.0%	\$0
Trangle		Pump Stations Pump Stations	SPS 1 Mitchell Highway Pump Stations Siteworks	1986	NA NA	NA NA	Exclude	Pre 1989 asset	\$11.375	0.0%	\$0
Trangle		Pump Stations	SPS 1 Mitchell Highway Pump Stations Siteworks	1986	NA NA	NA.	Exclude	Pre 1989 asset	\$15,600	0.0%	\$0
Trangle	720000016	Pump Stations	SPS 1 Mitchell Highway Pump Stations Wet Well Civil Works	1986	NA NA	NA.	Exclude	Pre 1989 asset	\$40,950	0.0%	\$0
Trangle	720000010	Pump Stations	SPS 1 Mitchell Highway Pump Stations Wet Well Civil Works	1986	NA NA	NA NA	Exclude	Pre 1989 asset	\$5,850	0.0%	\$0
Trangle		Pump Stations	SPS 1 Mitchell Highway Pump Stations Pump 1	1986	NA NA	NA NA	Exclude	Pre 1989 asset	\$15,600	0.0%	\$0
Trangle		Pump Stations	SPS 1 Mitchell Highway Pump Stations Pump 2	1986	NA NA	NA.	Exclude	Pre 1989 asset	\$15,600	0.0%	\$0
Trangle		Pump Stations	SPS 2 Mungery Street Pump Stations Pipework	1986	NA NA	NA NA	Exclude	Pre 1989 asset	\$15,600	0.0%	\$0
Trangle		Pump Stations	SPS 2 Mungery Street Pump Stations Valves	1986	NA.	NA.	Exclude	Pre 1989 asset	\$6,500	0.0%	\$0
Trangle		Pump Stations	SPS 2 Mungery Street Pump Stations Electrical	1986	NA NA	NA.	Exclude	Pre 1989 asset	\$56.680	0.0%	\$0
Trangle		Pump Stations	SPS 2 Mungery Street Pump Stations Siteworks	1986	NA.	NA.	Exclude	Pre 1989 asset	\$7.800	0.0%	\$0
Trangle		Pump Stations	SPS 2 Mungery Street Pump Stations Electrical RTU	1986	NA.	NA.	Exclude	Pre 1989 asset	\$15.600	0.0%	\$0
Trangle	720000017	Pump Stations	SPS 2 Mungery Street Pump Stations Wet Well Civil Works	1986	NA.	NA.	Exclude	Pre 1989 asset	\$57,850	0.0%	\$0
Trangle	1200000011	Pump Stations	SPS 2 Mungery Street Pump Stations Wet Well Mechanical	1986	NA.	NA.	Exclude	Pre 1989 asset	\$5.850	0.0%	\$0
Trangle		Pump Stations	SPS 2 Mungery Street Pump Stations Pump 1	1986	NA.	NA.	Exclude	Pre 1989 asset	\$14,300	0.0%	\$0
Trangle		Pump Stations	SPS 2 Mungery Street Pump Stations Pump 2	1986	NA.	NA.	Exclude	Pre 1989 asset	\$14,300	0.0%	\$0
Trangle		Pump Stations	SPS 3 Nicholas Street Pump Stations Pipework	1986	NA	NA	Exclude	Pre 1989 asset	\$15,600	0.0%	\$0
Trangle		Pump Stations	SPS 3 Nicholas Street Pump Stations Valves	1986	NA	NA	Exclude	Pre 1989 asset	\$7.800	0.0%	\$0
Trangle		Pump Stations	SPS 3 Nicholas Street Pump Stations Electrical	1986	NA	NA	Exclude	Pre 1989 asset	\$21,060	0.0%	\$0
Trangle		Pump Stations	SPS 3 Nicholas Street Pump Stations Electrical RTU	1986	NA	NA	Exclude	Pre 1989 asset	\$15,600	0.0%	\$0
Trangie	7200000018	Pump Stations	SPS 3 Nicholas Street Pump Stations Wet Well Civil Works	1986	NA	NA	Exclude	Pre 1989 asset	\$57,850	0.0%	\$0
Trangie		Pump Stations	SPS 3 Nicholas Street Pump Stations Wet Well Mechanical	1986	NA	NA	Exclude	Pre 1989 asset	\$5,850	0.0%	\$0
Trangie		Pump Stations	SPS 3 Nicholas Street Pump Stations Pump 1	1986	NA	NA	Exclude	Pre 1989 asset	\$5.850	0.0%	\$0
Trangle		Pump Stations	SPS 3 Nicholas Street Pump Stations Pump 2	1986	NA	NA	Exclude	Pre 1989 asset	\$5,850	0.0%	\$0
Trangie		Pump Stations	SPS 4 Allen Street / Poincare Street Pump Stations Pipework	1986	NA	NA	Exclude	Pre 1989 asset	\$19,500	0.0%	\$0
Trangie		Pump Stations	SPS 4 Allen Street / Poincare Street Pump Stations Valves	1986	NA	NA	Exclude	Pre 1989 asset	\$7,800	0.0%	\$0
Trangie		Pump Stations	SPS 4 Allen Street / Poincare Street Pump Stations Electrical	1986	NA	NA	Exclude	Pre 1989 asset	\$34,840	0.0%	\$0
Trangie		Pump Stations	SPS 4 Allen Street / Poincare Street Pump Stations Electrical RTU	1986	NA	NA	Exclude	Pre 1989 asset	\$15,600	0.0%	\$0
Trangie	7200000019	Pump Stations	SPS 4 Allen Street / Poincare Street Pump Stations Wet Well Civil Works	1986	NA	NA	Exclude	Pre 1989 asset	\$49,400	0.0%	\$0
Trangie		Pump Stations	SPS 4 Allen Street / Poincare Street Pump Stations Wet Well Mechanical	1986	NA	NA	Exclude	Pre 1989 asset	\$5,850	0.0%	\$0
Trangie		Pump Stations	SPS 4 Allen Street / Poincare Street Pump Stations Pump 1	1986	NA	NA	Exclude	Pre 1989 asset	\$6,760	0.0%	\$0
Trangie		Pump Stations	SPS 4 Allen Street / Poincare Street Pump Stations Pump 2	1986	NA	NA	Exclude	Pre 1989 asset	\$6,760	0.0%	\$0
Narromine		Pump Stations	SPS 2 Manildra Street Pump Stations Pipework	1966	NA	NA	Exclude	Pre 1989 asset	\$58,500	0.0%	\$0
Narromine		Pump Stations	SPS 2 Manildra Street Pump Stations Valves	1966	NA	NA	Exclude	Pre 1989 asset	\$28,600	0.0%	\$0
Narromine		Pump Stations	SPS 2 Manildra Street Pump Stations Electrical	1966	NA	NA	Exclude	Pre 1989 asset	\$74,100	0.0%	\$0
Narromine		Pump Stations	SPS 2 Manildra Street Pump Stations Siteworks	1966	NA	NA	Exclude	Pre 1989 asset	\$11,375	0.0%	\$0
Narromine		Pump Stations	SPS 2 Manildra Street Pump Stations Electrical RTU	1966	NA	NA	Exclude	Pre 1989 asset	\$15,600	0.0%	\$0
Narromine	7100000002	Pump Stations	SPS 2 Manildra Street Pump Stations Wet Well Civil Works	1966	NA	NA	Exclude	Pre 1989 asset	\$151,450	0.0%	\$0
Narromine		Pump Stations	SPS 2 Manildra Street Pump Stations Wet Well Mechanical	1966	NA	NA	Exclude	Pre 1989 asset	\$61,750	0.0%	\$0
Narromine		Pump Stations	SPS 2 Manildra Street Pump Stations Pump 1	1966	NA	NA	Exclude	Pre 1989 asset	\$14,300	0.0%	\$0
Narromine	1	Pump Stations	SPS 2 Manildra Street Pump Stations Pump 2	1966	NA	NA	Exclude	Pre 1989 asset	\$14,300	0.0%	\$0
Narromine		Pump Stations	SPS 3 Third Avenue (South) Pump Stations Pipework	2010	NA	NA	Include	Trunk Asset, Post 1989	\$15,600	7.2%	\$1,126
Narromine Narromine		Pump Stations	SPS 3 Third Avenue (South) Pump Stations Valves	2010 2010	NA NA	NA NA	Include Include	Trunk Asset, Post 1989 Trunk Asset, Post 1989	\$7,800	7.2% 7.2%	\$563 \$1,970
Narromine Narromine		Pump Stations Pump Stations	SPS 3 Third Avenue (South) Pump Stations Electrical SPS 3 Third Avenue (South) Pump Stations Siteworks	2010	NA NA	NA NA	Include	Trunk Asset, Post 1989 Trunk Asset, Post 1989	\$27,300 \$11,375	7.2%	\$1,970 \$821
Narromine Narromine	7100000003	Pump Stations Pump Stations	SPS 3 Third Avenue (South) Pump Stations Electrical RTU SPS 3 Third Avenue (South) Pump Stations Wet Well Civil Works	2010 2010	NA NA	NA NA	Include Include	Trunk Asset, Post 1989 Trunk Asset, Post 1989	\$15,600 \$49,400	7.2% 7.2%	\$1,126 \$3.565
Narromine Narromine	, 100000003			2010	NA NA	NA NA	Include	Trunk Asset, Post 1989 Trunk Asset, Post 1989	\$49,400 \$5,850	7.2%	\$3,565 \$422
Narromine Narromine		Pump Stations Pump Stations	SPS 3 Third Avenue (South) Pump Stations Wet Well Mechanical SPS 3 Third Avenue (South) Pump Stations Pump 1	2010	NA NA	NA NA	Include	Trunk Asset, Post 1989 Trunk Asset, Post 1989	\$5,850 \$6,500	7.2%	\$422 \$469
Narromine		Pump Stations	SPS 3 Third Avenue (South) Pump Stations Pump 1 SPS 3 Third Avenue (South) Pump Stations Pump 2	2010	NA NA	NA NA	Include	Trunk Asset, Post 1989	\$6,500 \$7.150	7.2%	\$469 \$516
Narromine		Pump Stations	SPS 4 Narromine Aerodrome Pump Stations Pipework	1996	NA NA	NA.	Include	Trunk Asset, Post 1989	\$11.050	7.2%	\$797
Narromine	1	Pump Stations Pump Stations	SPS 4 Narromine Aerodrome Pump Stations Pipework SPS 4 Narromine Aerodrome Pump Stations Valves	1996	NA NA	NA NA	Include	Trunk Asset, Post 1989	\$11,050	7.2%	\$797 \$563
Narromine		Pump Stations	SPS 4 Narromine Aerodrome Pump Stations Electrical	1996	NA NA	NA.	Include	Trunk Asset, Post 1989	\$21,060	7.2%	\$1.520
Narromine	1	Pump Stations Pump Stations	SPS 4 Narromine Aerodrome Pump Stations Electrical SPS 4 Narromine Aerodrome Pump Stations Siteworks	1996	NA NA	NA NA	Include	Trunk Asset, Post 1989	\$21,060	7.2%	\$1,520
Narromine		Pump Stations	SPS 4 Narromine Aerodrome Pump Stations Electrical RTU	1996	NA NA	NA NA	Include	Trunk Asset, Post 1989	\$15,600	7.2%	\$1,126
Narromine	7100000004	Pump Stations	SPS 4 Narromine Aerodrome Pump Stations Wet Well Civil Works	1996	NA NA	NA.	Include	Trunk Asset, Post 1989	\$49,400	7.2%	\$3,565
Narromine		Pump Stations	SPS 4 Narromine Aerodrome Pump Stations Wet Well Mechanical	1996	NA NA	NA.	Include	Trunk Asset, Post 1989	\$5,850	7.2%	\$422
Narromine		Pump Stations	SPS 4 Narromine Aerodrome Pump Stations Pump 1	1996	NA.	NA.	Include	Trunk Asset, Post 1989	\$5.850	7.2%	\$422
Narromine		Pump Stations	SPS 4 Narromine Aerodrome Pump Stations Pump 2	1996	NA.	NA	Include	Trunk Asset, Post 1989	\$5.850	7.2%	\$422
Narromine		Pump Stations	SPS 5 Mitchell Highway Industrial Estate Pump Stations Pipework	2012	NA.	NA	Include	Trunk Asset, Post 1989	\$19,500	7.2%	\$1,407
Narromine		Pump Stations	SPS 5 Mitchell Highway Industrial Estate Pump Stations Valves	2012	NA	NA	Include	Trunk Asset, Post 1989	\$10,400	7.2%	\$751
•	•	•			•	•	•			•	

Asset Service Area(s)	Asset No.	Asset Type	Asset Details	Commissioning	Asset Des		Inloude in	Justification	MEERA Value	Recoverable Proportion	Recoverable MEERA
Narromine	About No.	Pump Stations	SPS 5 Mitchell Highway Industrial Estate Pump Stations Electrical	Date 2012	Length (m) NA	Dia (mm) NA	DSP?	Trunk Asset Post 1989	\$56,680	7.2%	\$4 091
Narromine		Pump Stations Pump Stations	SPS 5 Mitchell Highway Industrial Estate Pump Stations Electrical SPS 5 Mitchell Highway Industrial Estate Pump Stations Siteworks	2012	NA NA	NA NA	Include	Trunk Asset, Post 1989	\$11,375	7.2%	\$821
Narromine		Pump Stations	SPS 5 Mitchell Highway Industrial Estate Pump Stations Electrical RTU	2012	NA	NA	Include	Trunk Asset, Post 1989	\$15,600	7.2%	\$1,126
Narromine	7100000005	Pump Stations	SPS 5 Mitchell Highway Industrial Estate Pump Stations Wet Well Civil Works	2012	NA	NA	Include	Trunk Asset, Post 1989	\$66,300	7.2%	\$4,785
Narromine		Pump Stations	SPS 5 Mitchell Highway Industrial Estate Pump Stations Wet Well Mechanica	2012	NA	NA	Include	Trunk Asset, Post 1989	\$5,850	7.2%	\$422
Narromine		Pump Stations	SPS 5 Mitchell Highway Industrial Estate Pump Stations Pump 1	2012	NA NA	NA NA	Include	Trunk Asset, Post 1989	\$9,750 \$9,750	7.2% 7.2%	\$704 \$704
Narromine Narromine		Pump Stations Pump Stations	SPS 5 Mitchell Highway Industrial Estate Pump Stations Pump 2 SPS 6 Dandaloo Street / Commodore Crescent Pump Stations Pipework	2012 1986	NA NA	NA NA	Include Exclude	Trunk Asset, Post 1989 Pre 1989 asset	\$9,750 \$11,050	7.2% 0.0%	\$704 \$0
Narromine		Pump Stations	SPS 6 Dandaloo Street / Commodore Crescent Pump Stations Valves	1986	NA NA	NA.	Exclude	Pre 1989 asset	\$7,800	0.0%	\$0
Narromine		Pump Stations	SPS 6 Dandaloo Street / Commodore Crescent Pump Stations Electrical	1986	NA	NA	Exclude	Pre 1989 asset	\$27,300	0.0%	\$0
Narromine		Pump Stations	SPS 6 Dandaloo Street / Commodore Crescent Pump Stations Siteworks	1986	NA	NA	Exclude	Pre 1989 asset	\$11,375	0.0%	\$0
Narromine		Pump Stations	SPS 6 Dandaloo Street / Commodore Crescent Pump Stations Electrical RTU	1986	NA	NA	Exclude	Pre 1989 asset	\$15,600	0.0%	\$0
Narromine	7100000006	Pump Stations	6 Dandaloo Street / Commodore Crescent Pump Stations Wet Well Civil We	1986 1986	NA NA	NA	Exclude Exclude	Pre 1989 asset	\$40,950	0.0%	\$0
Narromine Narromine		Pump Stations Pump Stations	6 Dandaloo Street / Commodore Crescent Pump Stations Wet Well Mechar SPS 6 Dandaloo Street / Commodore Crescent Pump Stations Pump 1	1986 1986	NA NA	NA NA	Exclude Exclude	Pre 1989 asset Pre 1989 asset	\$5,850 \$5.850	0.0%	\$0 \$0
Narromine		Pump Stations	SPS 6 Dandaloo Street / Commodore Crescent Pump Stations Pump 2	1986	NA NA	NA NA	Exclude	Pre 1989 asset	\$5,850 \$5,850	0.0%	\$0
Narromine		Pump Stations	SPS 7 Wattle Crescent Pump Stations Pipework	1996	NA.	NA.	Include	Trunk Asset, Post 1989	\$11,050	7.2%	\$797
Narromine		Pump Stations	SPS 7 Wattle Crescent Pump Stations Valves	1996	NA	NA	Include	Trunk Asset, Post 1989	\$7,800	7.2%	\$563
Narromine		Pump Stations	SPS 7 Wattle Crescent Pump Stations Electrical	1996	NA	NA	Include	Trunk Asset, Post 1989	\$27,300	7.2%	\$1,970
Narromine		Pump Stations	SPS 7 Wattle Crescent Pump Stations Siteworks	1996	NA	NA	Include	Trunk Asset, Post 1989	\$11,375	7.2%	\$821
Narromine	7100000007	Pump Stations	SPS 7 Wattle Crescent Pump Stations Electrical RTU	1996	NA NA	NA	Include	Trunk Asset, Post 1989	\$15,600	7.2% 7.2%	\$1,126 \$3.565
Narromine Narromine	710000007	Pump Stations Pump Stations	SPS 7 Wattle Crescent Pump Stations Wet Well Civil Works SPS 7 Wattle Crescent Pump Stations Wet Well Mechanical	1996 1996	NA NA	NA NA	Include Include	Trunk Asset, Post 1989 Trunk Asset, Post 1989	\$49,400 \$5,850	7.2%	\$3,565 \$422
Narromine		Pump Stations	SPS 7 Wattle Crescent Pump Stations Pump 1	1996	NA NA	NA.	Include	Trunk Asset, Post 1989	\$5,850	7.2%	\$422
Narromine		Pump Stations	SPS 7 Wattle Crescent Pump Stations Pump 2	1996	NA	NA	Include	Trunk Asset, Post 1989	\$5,850	7.2%	\$422
Narromine		Pump Stations	SPS 8 Skypark Estate Pump Stations Pipework	1996	NA	NA	Include	Trunk Asset, Post 1989	\$15,600	7.2%	\$1,126
Narromine		Pump Stations	SPS 8 Skypark Estate Pump Stations Valves	1996	NA	NA	Include	Trunk Asset, Post 1989	\$7,800	7.2%	\$563
Narromine		Pump Stations	SPS 8 Skypark Estate Pump Stations Electrical	1996	NA	NA	Include	Trunk Asset, Post 1989	\$49,400	7.2%	\$3,565
Narromine Narromine		Pump Stations	SPS 8 Skypark Estate Pump Stations Siteworks	1996 1996	NA NA	NA NA	Include Include	Trunk Asset, Post 1989 Trunk Asset, Post 1989	\$11,375 \$15.600	7.2% 7.2%	\$821 \$1.126
Narromine	7100000008	Pump Stations Pump Stations	SPS 8 Skypark Estate Pump Stations Electrical RTU SPS 8 Skypark Estate Pump Stations Wet Well Civil Works	1996	NA NA	NA NA	Include	Trunk Asset, Post 1969 Trunk Asset. Post 1989	\$15,600	7.2%	\$1,126 \$3.565
Narromine	710000000	Pump Stations	SPS 8 Skypark Estate Pump Stations Wet Well Mechanical	1996	NA.	NA.	Include	Trunk Asset, Post 1989	\$5.850	7.2%	\$422
Narromine		Pump Stations	SPS 8 Skypark Estate Pump Stations Pump 1	1996	NA	NA	Include	Trunk Asset, Post 1989	\$5,850	7.2%	\$422
Narromine		Pump Stations	SPS 8 Skypark Estate Pump Stations Pump 2	1996	NA	NA	Include	Trunk Asset, Post 1989	\$5,850	7.2%	\$422
Narromine		Pump Stations	SPS 9 Crossley Drive Pump Stations Pipework	1998	NA	NA	Include	Trunk Asset, Post 1989	\$19,500	7.2%	\$1,407
Narromine Narromine		Pump Stations	SPS 9 Crossley Drive Pump Stations Valves	1998 1998	NA NA	NA NA	Include Include	Trunk Asset, Post 1989 Trunk Asset, Post 1989	\$7,800 \$27.300	7.2% 7.2%	\$563 \$1.970
Narromine Narromine		Pump Stations Pump Stations	SPS 9 Crossley Drive Pump Stations Electrical SPS 9 Crossley Drive Pump Stations Siteworks	1998	NA NA	NA NA	Include	Trunk Asset, Post 1989 Trunk Asset, Post 1989	\$27,300 \$11.375	7.2%	\$1,970 \$821
Narromine		Pump Stations	SPS 9 Crossley Drive Pump Stations Sileworks	1998	NA NA	NA NA	Include	Trunk Asset, Post 1989	\$15,600	7.2%	\$1.126
Narromine	7100000009	Pump Stations	SPS 9 Crossley Drive Pump Stations Wet Well Civil Works	1998	NA	NA	Include	Trunk Asset, Post 1989	\$116,350	7.2%	\$8,397
Narromine		Pump Stations	SPS 9 Crossley Drive Pump Stations Wet Well Mechanical	1998	NA	NA	Include	Trunk Asset, Post 1989	\$11,050	7.2%	\$797
Narromine		Pump Stations	SPS 9 Crossley Drive Pump Stations Pump 1	1998	NA	NA	Include	Trunk Asset, Post 1989	\$5,850	7.2%	\$422
Narromine	7400000044 TDF47	Pump Stations	SPS 9 Crossley Drive Pump Stations Pump 2	1998	NA	NA	Include	Trunk Asset, Post 1989	\$5,850	7.2%	\$422
Narromine Narromine	7100000014 TREAT	Biological Treatment Biological Treatment	Narromine WWTP Biological Treatment Effluent Lagoons Civil Works  Narromine WWTP Biological Treatment Effluent Lagoons Electrical	2007 2007	NA NA	NA NA	Include Include	Trunk Asset, Post 1989 Trunk Asset. Post 1989	\$3,687,840 \$19.500	7.2% 7.2%	\$266,150 \$1.407
Narromine		Biological Treatment	Narromine WWTP Biological Treatment Effluent Lagoons Mechanical	2007	NA NA	NA NA	Include	Trunk Asset, Post 1989	\$52,000	7.2%	\$3.753
Narromine		Effluent Reuse	Narromine WWTP Effluent Reuse Irrigation System Civil Works	2007	NA	NA	Include	Trunk Asset, Post 1989	\$45,500	7.2%	\$3,284
Narromine		Effluent Reuse	Narromine WWTP Effluent Reuse Irrigation System Electrical	2007	NA	NA	Include	Trunk Asset, Post 1989	\$26,000	7.2%	\$1,876
Narromine		Effluent Reuse	Narromine WWTP Effluent Reuse Irrigation System Mechanical	2007	NA	NA	Include	Trunk Asset, Post 1989	\$325,000	7.2%	\$23,455
Narromine		Effluent Reuse	Narromine WWTP Effluent Reuse Effluent Reuse PS Civil Works	2007	NA	NA	Include	Trunk Asset, Post 1989	\$13,000	7.2%	\$938
Narromine Narromine		Effluent Reuse	Narromine WWTP Effluent Reuse Effluent Reuse PS Electrical Narromine WWTP Effluent Reuse Effluent Reuse PS Mechanical	2007 2007	NA NA	NA NA	Include Include	Trunk Asset, Post 1989 Trunk Asset, Post 1989	\$52,650 \$124.800	7.2% 7.2%	\$3,800 \$9.007
Narromine	7100000010 TREAT	Biological Treatment	omine WWTP Biological Treatment Aeration & Recirculation System Civil W	2007	NA NA	NA NA	Include	Trunk Asset, Post 1989	\$13,000	7.2%	\$938
Narromine	11000000101111211	Biological Treatment	romine WWTP Biological Treatment Aeration & Recirculation System Electr	2007	NA.	NA.	Include	Trunk Asset, Post 1989	\$26,000	7.2%	\$1,876
Narromine	1	Biological Treatment	omine WWTP Biological Treatment Aeration & Recirculation System Mechan	2007	NA	NA	Include	Trunk Asset, Post 1989	\$107,250	7.2%	\$7,740
Narromine	7100000012	Preliminary Treatment	Narromine WWTP Preliminary Treatment Inlet Works Civil Works	2007	NA	NA	Include	Trunk Asset, Post 1989	\$19,500	7.2%	\$1,407
Narromine	7100000013	Preliminary Treatment	Narromine WWTP Preliminary Treatment Inlet Works Mechanical	2007	NA NA	NA NA	Include	Trunk Asset, Post 1989	\$5,850	7.2%	\$422
Narromine Narromine	7100000015 TREAT	Process Siteworks	Narromine WWTP Process Process Systems Mechanical Narromine WWTP Siteworks Buildings Civil Works	2007 2007	NA NA	NA NA	Include Include	Trunk Asset, Post 1989 Trunk Asset, Post 1989	\$266,500 \$81,250	7.2% 7.2%	\$19,233 \$5.864
Narromine Narromine	, 100000013 IREAI	Siteworks	Narromine WWTP Siteworks Buildings Civil Works  Narromine WWTP Siteworks Buildings Electrical	2007	NA NA	NA NA	Include	Trunk Asset, Post 1989 Trunk Asset, Post 1989	\$81,250 \$16,250	7.2%	\$5,864 \$1,173
Narromine		Siteworks	Narromine WWTP Siteworks Buildings Mechanical	2007	NA NA	NA.	Include	Trunk Asset, Post 1989	\$50,310	7.2%	\$3,631
Narromine		Siteworks	Narromine WWTP Siteworks Services Civil Works	2007	NA	NA	Include	Trunk Asset, Post 1989	\$125,840	7.2%	\$9,082
Narromine		Siteworks	Narromine WWTP Siteworks Services Electrical	2007	NA	NA	Include	Trunk Asset, Post 1989	\$58,500	7.2%	\$4,222
Narromine		Siteworks	Narromine WWTP Siteworks Services Mechanical	2007	NA	NA	Include	Trunk Asset, Post 1989	\$154,700	7.2%	\$11,165
Trangie Trangie	7200000026	Siteworks Siteworks	Triangie WWTP Siteworks Buildings Civil Works Triangie WWTP Siteworks Buildings Electrical	1983 1983	NA NA	NA NA	Exclude Exclude	Pre 1989 asset Pre 1989 asset	\$72,800 \$13,000	0.0% 0.0%	\$0 \$0
Trangle Trangle		Siteworks Siteworks	Triangle WWTP Siteworks Buildings Electrical Triangle WWTP Siteworks Buildings Mechanical	1983 1983	NA NA	NA NA	Exclude Exclude	Pre 1989 asset Pre 1989 asset	\$13,000 \$7,800	0.0%	\$0 \$0
Trangle	7200000024 TREAT	Effluent Storage	Triangle WWTP Effluent Storage Effluent Lagoons Civil Works	1983	NA NA	NA.	Exclude	Pre 1989 asset	\$281,938	0.0%	\$0
Trangle		Effluent Storage	Triangie WWTP Effluent Storage Effluent Lagoons Mechanical	1983	NA	NA	Exclude	Pre 1989 asset	\$19,500	0.0%	\$0
Trangie	7200000020 TREAT	Biological Treatment	Triangle WWTP Biological Treatment Pasveer Channel Civil Works	1983	NA	NA	Exclude	Pre 1989 asset	\$384,530	0.0%	\$0
Trangle	7200000023	Biological Treatment	Triangie WWTP Biological Treatment Pasveer Channel Electrical	1983	NA	NA	Exclude	Pre 1989 asset	\$29,250	0.0%	\$0
Trangle	7200000022	Biological Treatment	Triangie WWTP Biological Treatment Pasveer Channel Mechanical	1983	NA NA	NA NA	Exclude	Pre 1989 asset	\$175,500	0.0%	\$0 *0
Trangie Trangie		Process Process	Triangie WWTP Process Process Systems Civil Works Triangie WWTP Process Process Systems Electrical	1983	NA NA	NA NA	Exclude Exclude	Pre 1989 asset Pre 1989 asset	\$19,500 \$65,000	0.0%	\$0 \$0
Trangie Trangie	1	Process	Triangle WWTP Process Process Systems Electrical Triangle WWTP Process Process Systems Mechanical	1983	NA NA	NA NA	Exclude	Pre 1989 asset Pre 1989 asset	\$65,000 \$52.000	0.0%	\$0 \$0
									,000		
Trangie		Siteworks	Triangie WWTP Siteworks Services Civil Works	1983	NA	NA	Exclude	Pre 1989 asset	\$25,740	0.0%	\$0
Trangie Trangie		Siteworks Siteworks		1983 1983	NA NA	NA NA	Exclude Exclude	Pre 1989 asset Pre 1989 asset Pre 1989 asset	\$25,740 \$26,000	0.0% 0.0%	\$0 \$0

Asset Service Area(s)	Asset No.	Asset Type	Asset Details	Commissioning	Asset Des		Inlcude in	Justification	MEERA Value	Recoverable Proportion	Recoverable MEERA
	ASSEL NO.			Date	Length (m)	Dia (mm)	DSP?				
Trangie		Sludge Treatment	Triangie WWTP Sludge Treatment Sludge Lagoons Civil Works	1983	NA	NA	Exclude	Pre 1989 asset	\$29,120	0.0%	\$0
Trangie		Preliminary Treatment	Triangie WWTP Preliminary Treatment Inlet Works Civil Works	1983	NA	NA	Exclude	Pre 1989 asset	\$23,400	0.0%	\$0
Trangie		Preliminary Treatment	Triangie WWTP Preliminary Treatment Inlet Works Mechanical	1983	NA	NA	Exclude	Pre 1989 asset	\$9,750	0.0%	\$0
Narromine	7100000008	Mains	Rising Mains Channel Crossing	1921	25.0	300	Exclude	Pre 1989 asset	\$54,000	0.0%	\$0
Narromine	7100000436	Mains	Town Reticulation Rising Sewer Main 2	1957	215.0	150	Exclude	Pre 1989 asset	\$23,220	0.0%	\$0
Narromine	7100000430	Mains	Town Reticulation Rising Sewer Main 1	1957	1230.0	200	Exclude	Pre 1989 asset	\$162,360	0.0%	\$0
Narromine	7100000205	Mains	Town Reticulation Gravity Sewer Mains	1958	26.7	150	Exclude	Pre 1989 asset	\$5,455	0.0%	\$0
Narromine	7100000109	Mains	Town Reticulation Gravity Sewer Mains	1958	27.0	150	Exclude	Pre 1989 asset	\$5,522	0.0%	\$0
Narromine	7100000111	Mains	Town Reticulation Gravity Sewer Mains	1958	58.0	150	Exclude	Pre 1989 asset	\$11,863	0.0%	\$0
Narromine	7100000113	Mains	Town Reticulation Gravity Sewer Mains	1958	32.0	150	Exclude	Pre 1989 asset	\$6,545	0.0%	\$0
Narromine	7100000114	Mains	Town Reticulation Gravity Sewer Mains	1958	37.0	150	Exclude	Pre 1989 asset	\$7.568	0.0%	\$0
Narromine	7100000081	Mains	Town Reticulation Gravity Sewer Mains	1958	73.0	150	Exclude	Pre 1989 asset	\$23,953	0.0%	\$0
Narromine	7100000001	Mains	Town Reticulation Gravity Sewer Mains	1958	59.2	150	Exclude	Pre 1989 asset	\$12,108	0.0%	\$0
									. ,		\$0
Narromine	7100000120	Mains	Town Reticulation Gravity Sewer Mains	1958	61.6	150	Exclude	Pre 1989 asset	\$12,593	0.0%	**
Narromine	7100000121	Mains	Town Reticulation Gravity Sewer Mains	1958	69.0	150	Exclude	Pre 1989 asset	\$14,112	0.0%	\$0
Narromine	7100000123	Mains	Town Reticulation Gravity Sewer Mains	1958	88.7	150	Exclude	Pre 1989 asset	\$18,142	0.0%	\$0
Narromine	7100000124	Mains	Town Reticulation Gravity Sewer Mains	1958	27.7	150	Exclude	Pre 1989 asset	\$5,674	0.0%	\$0
Narromine	7100000197	Mains	Town Reticulation Gravity Sewer Mains	1958	27.1	150	Exclude	Pre 1989 asset	\$5,549	0.0%	\$0
Narromine	7100000496	Mains	Town Reticulation Gravity Sewer Mains	1958	81.7	150	Exclude	Pre 1989 asset	\$16,710	0.0%	\$0
Narromine	7100000497	Mains	Town Reticulation Gravity Sewer Mains	1958	37.0	150	Exclude	Pre 1989 asset	\$7.568	0.0%	\$0
									4.,000	******	
Narromine	7100000094	Mains	Town Reticulation Gravity Sewer Mains	1958	80.2	150	Exclude	Pre 1989 asset	\$16,395	0.0%	\$0
Narromine	7100000095	Mains	Town Reticulation Gravity Sewer Mains	1958	91.1	150	Exclude	Pre 1989 asset	\$18,641	0.0%	\$0
Narromine	7100000096	Mains	Town Reticulation Gravity Sewer Mains	1958	76.5	150	Exclude	Pre 1989 asset	\$15,646	0.0%	\$0
Narromine	7100000180	Mains	Town Reticulation Gravity Sewer Mains	1958	70.1	150	Exclude	Pre 1989 asset	\$30,973	0.0%	\$0
Narromine	7100000181	Mains	Town Reticulation Gravity Sewer Mains	1958	66.5	150	Exclude	Pre 1989 asset	\$29,360	0.0%	\$0
Narromine	7100000182	Mains	Town Reticulation Gravity Sewer Mains	1958	20.1	150	Exclude	Pre 1989 asset	\$8,890	0.0%	\$0
Narromine	7100000182	Mains	Town Reticulation Gravity Sewer Mains Town Reticulation Gravity Sewer Mains	1958	61.0	150	Exclude	Pre 1989 asset	\$26.935	0.0%	\$0
									,		
Narromine	7100000184	Mains	Town Reticulation Gravity Sewer Mains	1958	61.0	150	Exclude	Pre 1989 asset	\$20,003	0.0%	\$0
Narromine	7100000185	Mains	Town Reticulation Gravity Sewer Mains	1958	32.8	150	Exclude	Pre 1989 asset	\$6,717	0.0%	\$0
Narromine	7100000186	Mains	Town Reticulation Gravity Sewer Mains	1958	35.6	150	Exclude	Pre 1989 asset	\$7,285	0.0%	\$0
Narromine	7100000336	Mains	Town Reticulation Gravity Sewer Mains	1958	65.8	150	Exclude	Pre 1989 asset	\$13,466	0.0%	\$0
Narromine	7100000337	Mains	Town Reticulation Gravity Sewer Mains	1958	72.9	150	Exclude	Pre 1989 asset	\$14.900	0.0%	\$0
Narromine	7100000338	Mains	Town Reticulation Gravity Sewer Mains	1958	58.4	150	Exclude	Pre 1989 asset	\$11,938	0.0%	\$0
Narromine	7100000339	Mains	Town Reticulation Gravity Sewer Mains	1958	38.2	150	Exclude	Pre 1989 asset	\$7.819	0.0%	\$0
Narromine	7100000339	Mains	Town Reticulation Gravity Sewer Mains Town Reticulation Gravity Sewer Mains	1958	43.8	150	Exclude	Pre 1989 asset	\$8.958	0.0%	\$0
									,		
Narromine	7100000341	Mains	Town Reticulation Gravity Sewer Mains	1958	91.8	150	Exclude	Pre 1989 asset	\$18,776	0.0%	\$0
Narromine	7100000342	Mains	Town Reticulation Gravity Sewer Mains	1958	27.2	150	Exclude	Pre 1989 asset	\$5,563	0.0%	\$0
Narromine	7100000343	Mains	Town Reticulation Gravity Sewer Mains	1958	88.5	150	Exclude	Pre 1989 asset	\$18,101	0.0%	\$0
Narromine	7100000344	Mains	Town Reticulation Gravity Sewer Mains	1958	90.3	150	Exclude	Pre 1989 asset	\$18,469	0.0%	\$0
Narromine	7100000345	Mains	Town Reticulation Gravity Sewer Mains	1958	101.9	150	Exclude	Pre 1989 asset	\$20.843	0.0%	\$0
Narromine	7100000346	Mains	Town Reticulation Gravity Sewer Mains	1958	79.6	150	Exclude	Pre 1989 asset	\$16,272	0.0%	\$0
Narromine	7100000347	Mains	Town Reticulation Gravity Sewer Mains	1958	79.8	150	Exclude	Pre 1989 asset	\$16,321	0.0%	\$0
											\$0
Narromine	7100000348	Mains	Town Reticulation Gravity Sewer Mains	1958	77.9	150	Exclude	Pre 1989 asset	\$15,933	0.0%	
Narromine	7100000355	Mains	Town Reticulation Gravity Sewer Mains	1958	62.5	150	Exclude	Pre 1989 asset	\$12,783	0.0%	\$0
Narromine	7100000356	Mains	Town Reticulation Gravity Sewer Mains	1958	41.6	150	Exclude	Pre 1989 asset	\$8,510	0.0%	\$0
Narromine	7100000357	Mains	Town Reticulation Gravity Sewer Mains	1958	32.0	150	Exclude	Pre 1989 asset	\$6,553	0.0%	\$0
Narromine	7100000358	Mains	Town Reticulation Gravity Sewer Mains	1958	19.0	150	Exclude	Pre 1989 asset	\$3.886	0.0%	\$0
Narromine	7100000359	Mains	Town Reticulation Gravity Sewer Mains	1958	48.8	150	Exclude	Pre 1989 asset	\$9.983	0.0%	\$0
Narromine	7100000360	Mains	Town Reticulation Gravity Sewer Mains	1958	52.7	150	Exclude	Pre 1989 asset	\$10.785	0.0%	\$0
Narromine	7100000360	Mains	Town Reticulation Gravity Sewer Mains Town Reticulation Gravity Sewer Mains	1958	87.0	150	Exclude	Pre 1989 asset	\$10,783	0.0%	\$0
									. ,		
Narromine	7100000402	Mains	Town Reticulation Gravity Sewer Mains	1958	78.9	150	Exclude	Pre 1989 asset	\$16,145	0.0%	\$0
Narromine	7100000362	Mains	Town Reticulation Gravity Sewer Mains	1958	103.6	150	Exclude	Pre 1989 asset	\$21,195	0.0%	\$0
Narromine	7100000363	Mains	Town Reticulation Gravity Sewer Mains	1958	80.2	150	Exclude	Pre 1989 asset	\$16,395	0.0%	\$0
Narromine	7100000417	Mains	Town Reticulation Gravity Sewer Mains	1958	52.0	150	Exclude	Pre 1989 asset	\$10,640	0.0%	\$0
Narromine	7100000431	Mains	Town Reticulation Gravity Sewer Mains	1958	3.0	150	Exclude	Pre 1989 asset	\$614	0.0%	\$0
Narromine	7100000403	Mains	Town Reticulation Gravity Sewer Mains	1958	36.3	150	Exclude	Pre 1989 asset	\$7,418	0.0%	\$0
Narromine	7100000403	Mains		1958	82.0	150	Exclude	Pre 1989 asset	\$16.769	0.0%	\$0
			Town Reticulation Gravity Sewer Mains								
Narromine	7100000405	Mains	Town Reticulation Gravity Sewer Mains	1958	74.7	150	Exclude	Pre 1989 asset	\$15,274	0.0%	\$0
Narromine	7100000406	Mains	Town Reticulation Gravity Sewer Mains	1958	84.9	150	Exclude	Pre 1989 asset	\$17,362	0.0%	\$0
Narromine	7100000418	Mains	Town Reticulation Gravity Sewer Mains	1958	39.6	150	Exclude	Pre 1989 asset	\$8,103	0.0%	\$0
Narromine	7100000419	Mains	Town Reticulation Gravity Sewer Mains	1958	68.9	150	Exclude	Pre 1989 asset	\$14,084	0.0%	\$0
Narromine	7100000420	Mains	Town Reticulation Gravity Sewer Mains	1958	39.6	150	Exclude	Pre 1989 asset	\$8,103	0.0%	\$0
Narromine	7100000421	Mains	Town Reticulation Gravity Sewer Mains	1958	20.7	150	Exclude	Pre 1989 asset	\$4.230	0.0%	\$0
Narromine	7100000421	Mains	Town Reticulation Gravity Sewer Mains Town Reticulation Gravity Sewer Mains	1958	33.5	150	Exclude	Pre 1989 asset	\$6,852	0.0%	\$0
Narromine	7100000423	Mains	Town Reticulation Gravity Sewer Mains	1958	53.0	150	Exclude	Pre 1989 asset	\$10,848	0.0%	\$0
Narromine	7100000424	Mains	Town Reticulation Gravity Sewer Mains	1958	68.0	150	Exclude	Pre 1989 asset	\$13,908	0.0%	\$0
Narromine	7100000425	Mains	Town Reticulation Gravity Sewer Mains	1958	49.4	150	Exclude	Pre 1989 asset	\$10,104	0.0%	\$0
Narromine	7100000426	Mains	Town Reticulation Gravity Sewer Mains	1958	57.0	150	Exclude	Pre 1989 asset	\$11,658	0.0%	\$0
Narromine	7100000427	Mains	Town Reticulation Gravity Sewer Mains	1958	16.8	150	Exclude	Pre 1989 asset	\$3,436	0.0%	\$0
Narromine	7100000428	Mains	Town Reticulation Gravity Sewer Mains	1958	17.0	150	Exclude	Pre 1989 asset	\$3,477	0.0%	\$0
	7100000428	Mains		1958	53.4	150	Exclude			0.0%	\$0
Narromine			Town Reticulation Gravity Sewer Mains					Pre 1989 asset	\$10,928		
Narromine	7100000430	Mains	Town Reticulation Gravity Sewer Mains	1958	54.9	150	Exclude	Pre 1989 asset	\$11,220	0.0%	\$0
Narromine	7100000432	Mains	Town Reticulation Gravity Sewer Mains	1958	82.3	150	Exclude	Pre 1989 asset	\$16,833	0.0%	\$0
Narromine	7100000433	Mains	Town Reticulation Gravity Sewer Mains	1958	79.6	150	Exclude	Pre 1989 asset	\$16,270	0.0%	\$0
Narromine	7100000434	Mains	Town Reticulation Gravity Sewer Mains	1958	79.3	150	Exclude	Pre 1989 asset	\$16.209	0.0%	\$0
Narromine	7100000434	Mains	Town Reticulation Gravity Sewer Mains	1958	73.0	150	Exclude	Pre 1989 asset	\$14,931	0.0%	\$0
Narromine	7100000471	Mains	Town Reticulation Gravity Sewer Mains	1958	76.0	150 150	Exclude Exclude	Pre 1989 asset	\$33,580 \$22,969	0.0%	\$0
Narromine	7100000491	Mains	Town Reticulation Gravity Sewer Mains	1958	70.0			Pre 1989 asset		0.0%	\$0

Aleiting / teeste	Sewerage										
Asset Service Area(s)	Asset No.	Asset Type	Asset Details	Commissioning Date	Asset Des	cription Dia (mm)	Inloude in DSP?	Justification	MEERA Value	Recoverable Proportion	Recoverable MEERA
Narromine	7100000472	Mains	Town Reticulation Gravity Sewer Mains	1958	Length (m) 55.0	150	Exclude	Pre 1989 asset	\$18,047	0.0%	\$0
Narromine	7100000473	Mains	Town Reticulation Gravity Sewer Mains	1958	74.0	150	Exclude	Pre 1989 asset	\$24,281	0.0%	\$0
Narromine	7100000474	Mains	Town Reticulation Gravity Sewer Mains	1958	26.0	150	Exclude	Pre 1989 asset	\$8,531	0.0%	\$0
Narromine	7100000481	Mains	Town Reticulation Gravity Sewer Mains	1958	100.0	150	Exclude	Pre 1989 asset	\$20,453	0.0%	\$0
Narromine	7100000475	Mains	Town Reticulation Gravity Sewer Mains	1958	59.0	150	Exclude	Pre 1989 asset	\$19,360	0.0%	\$0
Narromine	7100000486	Mains	Town Reticulation Gravity Sewer Mains	1958	49.0	150	Exclude	Pre 1989 asset	\$10,022	0.0%	\$0
Narromine	7100000476	Mains	Town Reticulation Gravity Sewer Mains	1958	52.0	150	Exclude	Pre 1989 asset	\$10,635	0.0%	\$0
Narromine	7100000477	Mains	Town Reticulation Gravity Sewer Mains	1958	100.0	150	Exclude	Pre 1989 asset	\$20,453	0.0%	\$0
Narromine	7100000480	Mains	Town Reticulation Gravity Sewer Mains	1958	67.0	150	Exclude	Pre 1989 asset	\$13,703	0.0%	\$0
Narromine	7100000478	Mains	Town Reticulation Gravity Sewer Mains	1958	100.0	150	Exclude	Pre 1989 asset	\$20,453	0.0%	\$0
Narromine	7100000479	Mains	Town Reticulation Gravity Sewer Mains	1958	98.0	150	Exclude	Pre 1989 asset	\$20,044	0.0%	\$0
Narromine	7100000482	Mains	Town Reticulation Gravity Sewer Mains	1958	101.0	150	Exclude	Pre 1989 asset	\$20,657	0.0%	\$0
Narromine	7100000483	Mains	Town Reticulation Gravity Sewer Mains	1958	93.0	150	Exclude	Pre 1989 asset	\$19,021	0.0%	\$0
Narromine Narromine	7100000484 7100000485	Mains Mains	Town Reticulation Gravity Sewer Mains Town Reticulation Gravity Sewer Mains	1958 1958	36.0 98.0	150 150	Exclude Exclude	Pre 1989 asset Pre 1989 asset	\$7,363 \$11,201	0.0%	\$0 \$0
Narromine Narromine	710000485	Mains Mains	Town Reticulation Gravity Sewer Mains Town Reticulation Gravity Sewer Mains	1958	98.0 81.0	150	Exclude	Pre 1989 asset Pre 1989 asset	\$11,201 \$16,567	0.0%	\$0 \$0
Narromine	7100000487	Mains	Town Reticulation Gravity Sewer Mains Town Reticulation Gravity Sewer Mains	1958	53.0	150	Exclude	Pre 1969 asset	\$10,567	0.0%	\$0 \$0
Narromine	7100000489	Mains	Town Reticulation Gravity Sewer Mains	1958	60.0	150	Exclude	Pre 1989 asset	\$12,272	0.0%	\$0
Narromine	7100000488	Mains	Town Reticulation Gravity Sewer Mains	1958	65.0	150	Exclude	Pre 1989 asset	\$7.430	0.0%	\$0
Narromine	7100000492	Mains	Town Reticulation Gravity Sewer Mains	1958	68.0	150	Exclude	Pre 1989 asset	\$22.313	0.0%	\$0
Narromine	7100000461	Mains	Town Reticulation Gravity Sewer Mains	1958	160.0	150	Exclude	Pre 1989 asset	\$32,724	0.0%	\$0
Narromine	7100000464	Mains	Town Reticulation Gravity Sewer Mains	1958	150.0	150	Exclude	Pre 1989 asset	\$30,679	0.0%	\$0
Narromine	7100000462	Mains	Town Reticulation Gravity Sewer Mains	1958	215.0	150	Exclude	Pre 1989 asset	\$43,974	0.0%	\$0
Narromine	7100000463	Mains	Town Reticulation Gravity Sewer Mains	1958	51.0	150	Exclude	Pre 1989 asset	\$10,431	0.0%	\$0
Narromine	7100000465	Mains	Town Reticulation Gravity Sewer Mains	1958	61.0	150	Exclude	Pre 1989 asset	\$12,476	0.0%	\$0
Narromine	7100000466	Mains	Town Reticulation Gravity Sewer Mains	1958	69.0	150	Exclude	Pre 1989 asset	\$14,112	0.0%	\$0
Narromine	7100000467	Mains	Town Reticulation Gravity Sewer Mains	1958	66.5	150	Exclude	Pre 1989 asset	\$13,601	0.0%	\$0
Narromine	7100000468	Mains	Town Reticulation Gravity Sewer Mains	1958	26.0	150	Exclude	Pre 1989 asset	\$5,318	0.0%	\$0
Narromine	7100000260	Mains	Town Reticulation Gravity Sewer Mains	1958	45.0	150	Exclude	Pre 1989 asset	\$9,204	0.0%	\$0
Narromine	7100000261	Mains	Town Reticulation Gravity Sewer Mains	1958	44.5	150	Exclude	Pre 1989 asset	\$9,101	0.0%	\$0
Narromine	7100000262	Mains	Town Reticulation Gravity Sewer Mains	1958	42.0	150	Exclude	Pre 1989 asset	\$8,590	0.0%	\$0
Narromine	7100000263	Mains	Town Reticulation Gravity Sewer Mains	1958	21.5	150	Exclude	Pre 1989 asset	\$4,397	0.0%	\$0
Narromine	7100000264	Mains	Town Reticulation Gravity Sewer Mains	1958	108.6	150	Exclude	Pre 1989 asset	\$22,212	0.0%	\$0
Narromine	7100000265	Mains	Town Reticulation Gravity Sewer Mains	1958	90.0	150	Exclude	Pre 1989 asset	\$18,408	0.0%	\$0
Narromine Narromine	7100000498 7100000460	Mains Mains	Town Reticulation Gravity Sewer Mains	1958 1958	4.5 10.0	150 150	Exclude Exclude	Pre 1989 asset	\$920	0.0%	\$0
Narromine Narromine	7100000460	Mains Mains	Town Reticulation Gravity Sewer Mains Town Reticulation Gravity Sewer Mains	1958	900.0	150	Exclude	Pre 1989 asset Pre 1989 asset	\$2,045 \$184,075	0.0%	\$0 \$0
Narromine	7100000470	Mains	Town Reticulation Gravity Sewer Main's Town Reticulation Gravity Sewer Main 3	1958	4.0	150	Exclude	Pre 1989 asset	\$164,075	0.0%	\$0 \$0
Narromine	7100000439	Mains	Town Reticulation Rising Sewer Main 4	1958	682.0	150	Exclude	Pre 1989 asset	\$77,953	0.0%	\$0
Narromine	7100000409	Mains	Town Reticulation Rising Sewer Main 5	1958	850.0	150	Exclude	Pre 1989 asset	\$97.155	0.0%	\$0
Narromine	7100000493	Mains	Town Reticulation Gravity Sewer Mains	1958	4.0	150	Exclude	Pre 1989 asset	\$818	0.0%	\$0
Narromine	7100000456	Mains	Town Reticulation Gravity Sewer Mains	1958	19.6	150	Exclude	Pre 1989 asset	\$4,009	0.0%	\$0
Narromine	7100000457	Mains	Town Reticulation Gravity Sewer Mains	1958	19.6	150	Exclude	Pre 1989 asset	\$4,009	0.0%	\$0
Narromine	7100000458	Mains	Town Reticulation Gravity Sewer Mains	1958	88.4	150	Exclude	Pre 1989 asset	\$18,080	0.0%	\$0
Narromine	7100000296	Mains	Town Reticulation Gravity Sewer Mains	1958	44.0	150	Exclude	Pre 1989 asset	\$8,999	0.0%	\$0
Narromine	7100000297	Mains	Town Reticulation Gravity Sewer Mains	1958	43.5	150	Exclude	Pre 1989 asset	\$8,897	0.0%	\$0
Narromine	7100000247	Mains	Town Reticulation Gravity Sewer Mains	1958	54.9	225	Exclude	Pre 1989 asset	\$29,394	0.0%	\$0
Narromine	7100000107	Mains	Town Reticulation Gravity Sewer Mains	1958	76.9	225	Exclude	Pre 1989 asset	\$19,344	0.0%	\$0
Narromine	7100000059	Mains	Town Reticulation Gravity Sewer Mains	1958	79.0	225	Exclude	Pre 1989 asset	\$19,870	0.0%	\$0
Narromine	7100000178	Mains	Town Reticulation Gravity Sewer Mains	1958	71.0	225	Exclude	Pre 1989 asset	\$38,053	0.0%	\$0
Narromine	7100000108	Mains	Town Reticulation Gravity Sewer Mains	1958	79.3	225	Exclude	Pre 1989 asset	\$19,933	0.0%	\$0
Narromine	7100000132	Mains	Town Reticulation Gravity Sewer Mains	1958	82.0	225	Exclude	Pre 1989 asset	\$43,930	0.0%	\$0
Narromine	7100000148	Mains	Town Reticulation Gravity Sewer Mains	1958	78.1	225	Exclude	Pre 1989 asset	\$41,819	0.0%	\$0
Narromine	7100000071	Mains	Town Reticulation Gravity Sewer Mains	1958	67.7	225	Exclude	Pre 1989 asset	\$36,274	0.0%	\$0
Narromine	7100000072	Mains	Town Reticulation Gravity Sewer Mains	1958	64.7	225	Exclude	Pre 1989 asset	\$34,666	0.0%	\$0
Narromine	7100000073	Mains	Town Reticulation Gravity Sewer Mains	1958	68.0	225	Exclude	Pre 1989 asset	\$36,434	0.0%	\$0
Narromine	7100000074	Mains	Town Reticulation Gravity Sewer Mains Town Reticulation Gravity Sewer Mains	1958 1958	67.1	225 225	Exclude Exclude	Pre 1989 asset Pre 1989 asset	\$35,952 \$24,606	0.0%	\$0 \$0
Narromine	7100000075 7100000076	Mains Mains		1958 1958	63.1 51.2	225 225	Exclude Exclude	Pre 1989 asset Pre 1989 asset	\$24,606 \$19.966	0.0%	\$0 \$0
Narromine Narromine	7100000076	Mains Mains	Town Reticulation Gravity Sewer Mains Town Reticulation Gravity Sewer Mains	1958 1958	51.2 63.7	225 225	Exclude Exclude	Pre 1989 asset Pre 1989 asset	\$19,966 \$24.840	0.0%	\$0 \$0
Narromine	7100000077	Mains	Town Reticulation Gravity Sewer Mains Town Reticulation Gravity Sewer Mains	1958	65.0	225	Exclude	Pre 1989 asset	\$24,640 \$25.347	0.0%	\$0 \$0
Narromine Narromine	710000078	Mains Mains	Town Reticulation Gravity Sewer Mains Town Reticulation Gravity Sewer Mains	1958	80.6	225	Exclude	Pre 1989 asset Pre 1989 asset	\$25,347 \$31,430	0.0%	\$0 \$0
Narromine	7100000079	Mains	Town Reticulation Gravity Sewer Mains Town Reticulation Gravity Sewer Mains	1958	75.9	225	Exclude	Pre 1989 asset	\$29.597	0.0%	\$0
Narromine	7100000133	Mains	Town Reticulation Gravity Sewer Mains Town Reticulation Gravity Sewer Mains	1958	74.4	225	Exclude	Pre 1989 asset	\$39,847	0.0%	\$0
Narromine	7100000110	Mains	Town Reticulation Gravity Sewer Mains	1958	84.4	225	Exclude	Pre 1989 asset	\$45,238	0.0%	\$0
Narromine	7100000306	Mains	Town Reticulation Gravity Sewer Mains	1958	58.4	225	Exclude	Pre 1989 asset	\$31,275	0.0%	\$0
Narromine	7100000307	Mains	Town Reticulation Gravity Sewer Mains	1958	80.6	225	Exclude	Pre 1989 asset	\$43,196	0.0%	\$0
Narromine	7100000308	Mains	Town Reticulation Gravity Sewer Mains	1958	79.6	225	Exclude	Pre 1989 asset	\$42,623	0.0%	\$0
Narromine	7100000305	Mains	Town Reticulation Gravity Sewer Mains	1958	14.3	225	Exclude	Pre 1989 asset	\$7,678	0.0%	\$0
Narromine	7100000364	Mains	Town Reticulation Gravity Sewer Mains	1958	53.1	225	Exclude	Pre 1989 asset	\$28,424	0.0%	\$0
Narromine	7100000365	Mains	Town Reticulation Gravity Sewer Mains	1958	75.3	225	Exclude	Pre 1989 asset	\$40,340	0.0%	\$0
Narromine	7100000366	Mains	Town Reticulation Gravity Sewer Mains	1958	80.2	225	Exclude	Pre 1989 asset	\$42,950	0.0%	\$0
Narromine	7100000248	Mains	Town Reticulation Gravity Sewer Mains	1958	54.0	225	Exclude	Pre 1989 asset	\$28,906	0.0%	\$0
Narromine	7100000249	Mains	Town Reticulation Gravity Sewer Mains	1958	52.4	225	Exclude	Pre 1989 asset	\$28,092	0.0%	\$0
Narromine	7100000250	Mains	Town Reticulation Gravity Sewer Mains	1958	74.4	225	Exclude	Pre 1989 asset	\$29,001	0.0%	\$0
Narromine	7100000251	Mains	Town Reticulation Gravity Sewer Mains	1958	59.4	225	Exclude	Pre 1989 asset	\$23,179	0.0%	\$0
Narromine	7100000252	Mains	Town Reticulation Gravity Sewer Mains	1958	45.0	225	Exclude	Pre 1989 asset	\$17,532	0.0%	\$0
Narromine	7100000253	Mains	Town Reticulation Gravity Sewer Mains	1958	30.5	225	Exclude	Pre 1989 asset	\$11,886	0.0%	\$0

Exisiting Assets - S	Sewerage										
Asset Service Area(s)	Asset No.	Asset Type	Asset Details	Commissioning Date	Asset De		Inlcude in DSP?	Justification	MEERA Value	Recoverable Proportion	Recoverable MEERA
Narromine	7100000304	Mains	Town Reticulation Gravity Sewer Mains	1958	Length (m) 14.3	Dia (mm) 225	Exclude	Pre 1989 asset	\$3,604	0.0%	\$0
Narromine	7100000028	Mains	Town Reticulation Gravity Sewer Mains	1958	50.3	300	Exclude	Pre 1989 asset	\$32,911	0.0%	\$0
Narromine	7100000029	Mains	Town Reticulation Gravity Sewer Mains	1958	25.5	300	Exclude	Pre 1989 asset	\$16,685	0.0%	\$0
Narromine	7100000030	Mains	Town Reticulation Gravity Sewer Mains	1958	69.7	300	Exclude	Pre 1989 asset	\$45,605	0.0%	\$0
Narromine	7100000031	Mains	Town Reticulation Gravity Sewer Mains	1958	69.4	300	Exclude	Pre 1989 asset	\$45,408	0.0%	\$0
Narromine	7100000032	Mains	Town Reticulation Gravity Sewer Mains	1958	66.3	300	Exclude	Pre 1989 asset	\$43,380	0.0%	\$0
Narromine	7100000033	Mains	Town Reticulation Gravity Sewer Mains	1958	48.2	300	Exclude	Pre 1989 asset	\$31,537	0.0%	\$0
Narromine	7100000034	Mains	Town Reticulation Gravity Sewer Mains	1958	49.2	300	Exclude	Pre 1989 asset	\$32,192	0.0%	\$0
Narromine	7100000035	Mains	Town Reticulation Gravity Sewer Mains	1958	69.8	300	Exclude	Pre 1989 asset	\$45,657	0.0%	\$0
Narromine	7100000036	Mains	Town Reticulation Gravity Sewer Mains	1958	51.8	300	Exclude	Pre 1989 asset	\$33,860	0.0%	\$0
Narromine	7100000037	Mains	Town Reticulation Gravity Sewer Mains	1958	68.2	300	Exclude	Pre 1989 asset	\$44,604	0.0%	\$0
Narromine	7100000038	Mains	Town Reticulation Gravity Sewer Mains	1958	74.0	300	Exclude	Pre 1989 asset	\$48,412	0.0%	\$0
Narromine	7100000039	Mains	Town Reticulation Gravity Sewer Mains	1958	68.5	300	Exclude	Pre 1989 asset	\$35,924	0.0%	\$0
Narromine	7100000040	Mains	Town Reticulation Gravity Sewer Mains	1958	71.9	300	Exclude	Pre 1989 asset	\$37,723	0.0%	\$0
Narromine	7100000041 7100000042	Mains Mains	Town Reticulation Gravity Sewer Mains	1958 1958	78.2	300 300	Exclude	Pre 1989 asset	\$40,996	0.0% 0.0%	\$0 \$0
Narromine Narromine	7100000042	Mains Mains	Town Reticulation Gravity Sewer Mains Town Reticulation Gravity Sewer Mains	1958	79.2 66.9	300	Exclude Exclude	Pre 1989 asset Pre 1989 asset	\$41,552 \$35.096	0.0%	\$0 \$0
Narromine	7100000043	Mains		1958	65.6	300	Exclude	Pre 1989 asset	\$35,096	0.0%	\$0
Narromine	7100000045	Mains	Town Reticulation Gravity Sewer Mains Town Reticulation Gravity Sewer Mains	1958	66.7	300	Exclude	Pre 1989 asset	\$34,366 \$34.965	0.0%	\$0 \$0
Narromine	7100000046	Mains	Town Reticulation Gravity Sewer Mains Town Reticulation Gravity Sewer Mains	1958	65.3	300	Exclude	Pre 1989 asset	\$34,965 \$34.225	0.0%	\$0 \$0
Narromine	7100000047	Mains	Town Reticulation Gravity Sewer Mains Town Reticulation Gravity Sewer Mains	1958	77.1	300	Exclude	Pre 1989 asset	\$40,425	0.0%	\$0
Narromine Narromine	7100000048	Mains Mains	Town Reticulation Gravity Sewer Mains Town Reticulation Gravity Sewer Mains	1958	77.1 88.5	300	Exclude	Pre 1989 asset Pre 1989 asset	\$40,425 \$46,420	0.0%	\$0 \$0
Narromine Narromine	7100000049	Mains Mains	Town Reticulation Gravity Sewer Mains Town Reticulation Gravity Sewer Mains	1958	88.5 71.7	300	Exclude	Pre 1989 asset	\$46,420 \$37.592	0.0%	\$0 \$0
Narromine Narromine	7100000051	Mains Mains	Town Reticulation Gravity Sewer Mains Town Reticulation Gravity Sewer Mains	1958	71.7	300	Exclude	Pre 1989 asset Pre 1989 asset	\$37,592 \$27,644	0.0%	\$0 \$0
Narromine Narromine	7100000052	Mains Mains	Town Reticulation Gravity Sewer Mains Town Reticulation Gravity Sewer Mains	1958	78.7 81.8	300	Exclude Exclude	Pre 1989 asset	\$27,644 \$28,741	0.0%	\$0 \$0
Narromine	7100000053	Mains	Town Reticulation Gravity Sewer Mains Town Reticulation Gravity Sewer Mains	1958	28.3	300	Exclude	Pre 1989 asset	\$9,947	0.0%	\$0
Narromine Narromine	7100000054	Mains Mains	Town Reticulation Gravity Sewer Mains Town Reticulation Gravity Sewer Mains	1958	28.3 61.2	300	Exclude	Pre 1989 asset Pre 1989 asset	\$9,947 \$21.511	0.0%	\$0 \$0
Narromine Narromine	7100000055	Mains	Town Reticulation Gravity Sewer Mains Town Reticulation Gravity Sewer Mains	1958	31.7	300	Exclude	Pre 1969 asset	\$21,511 \$11.142	0.0%	\$0 \$0
Narromine Narromine	7100000056	Mains Mains	Town Reticulation Gravity Sewer Mains Town Reticulation Gravity Sewer Mains	1958	58.8	300	Exclude	Pre 1989 asset Pre 1989 asset	\$11,142 \$20.667	0.0%	\$0 \$0
Narromine	710000003	Mains	Town Reticulation Gravity Sewer Mains	1958	70.0	300	Exclude	Pre 1989 asset	\$45,801	0.0%	\$0
Narromine	7100000063	Mains	Town Reticulation Gravity Sewer Mains	1958	46.9	300	Exclude	Pre 1989 asset	\$30,687	0.0%	\$0
Narromine	7100000005	Mains	Town Reticulation Gravity Sewer Mains	1958	53.8	300	Exclude	Pre 1989 asset	\$35,201	0.0%	\$0
Narromine	7100000005	Mains	Town Reticulation Gravity Sewer Mains	1958	50.1	300	Exclude	Pre 1989 asset	\$32.780	0.0%	\$0
Narromine	7100000067	Mains	Town Reticulation Gravity Sewer Mains	1958	53.0	300	Exclude	Pre 1989 asset	\$34,678	0.0%	\$0
Narromine	7100000007	Mains	Town Reticulation Gravity Sewer Mains	1958	36.9	300	Exclude	Pre 1989 asset	\$24,144	0.0%	\$0
Narromine	7100000069	Mains	Town Reticulation Gravity Sewer Mains	1958	44.7	300	Exclude	Pre 1989 asset	\$29.247	0.0%	\$0
Narromine	7100000000	Mains	Town Reticulation Gravity Sewer Mains	1958	67.5	300	Exclude	Pre 1989 asset	\$44.165	0.0%	\$0
Narromine	7100000512	Mains	Town Reticulation Gravity Sewer Mains	1958	10.0	300	Exclude	Pre 1989 asset	\$3,515	0.0%	\$0
Narromine	7100000027	Mains	Town Reticulation Gravity Sewer Mains	1958	30.1	375	Exclude	Pre 1989 asset	\$22.568	0.0%	\$0
Narromine	7100000027	Mains	Town Reticulation Gravity Sewer Mains	1958	63.7	375	Exclude	Pre 1989 asset	\$47.707	0.0%	\$0
Narromine	7100000061	Mains	Town Reticulation Gravity Sewer Mains	1958	14.0	375	Exclude	Pre 1989 asset	\$10.508	0.0%	\$0
Narromine	7100000317	Mains	Town Reticulation Gravity Sewer Mains	1960	75.6	150	Exclude	Pre 1989 asset	\$15,460	0.0%	\$0
Narromine	7100000318	Mains	Town Reticulation Gravity Sewer Mains	1960	57.9	150	Exclude	Pre 1989 asset	\$6,619	0.0%	\$0
Narromine	7100000381	Mains	Town Reticulation Gravity Sewer Mains	1960	63.4	150	Exclude	Pre 1989 asset	\$20,803	0.0%	\$0
Narromine	7100000382	Mains	Town Reticulation Gravity Sewer Mains	1960	65.5	150	Exclude	Pre 1989 asset	\$13,403	0.0%	\$0
Narromine	7100000206	Mains	Town Reticulation Gravity Sewer Mains	1962	43.6	150	Exclude	Pre 1989 asset	\$4,980	0.0%	\$0
Narromine	7100000044	Mains	Town Reticulation Gravity Sewer Mains	1962	26.7	150	Exclude	Pre 1989 asset	\$3,048	0.0%	\$0
Narromine	7100000300	Mains	Town Reticulation Gravity Sewer Mains	1962	77.4	150	Exclude	Pre 1989 asset	\$25,404	0.0%	\$0
Narromine	7100000050	Mains	Town Reticulation Gravity Sewer Mains	1962	32.8	150	Exclude	Pre 1989 asset	\$3,745	0.0%	\$0
Narromine	7100000204	Mains	Town Reticulation Gravity Sewer Mains	1962	37.5	150	Exclude	Pre 1989 asset	\$7,664	0.0%	\$0
Narromine	7100000057	Mains	Town Reticulation Gravity Sewer Mains	1962	11.9	150	Exclude	Pre 1989 asset	\$2,432	0.0%	\$0
Narromine	7100000207	Mains	Town Reticulation Gravity Sewer Mains	1962	51.2	150	Exclude	Pre 1989 asset	\$10,474	0.0%	\$0
Narromine	7100000226	Mains	Town Reticulation Gravity Sewer Mains	1962	52.3	150	Exclude	Pre 1989 asset	\$23,095	0.0%	\$0
Narromine	7100000110	Mains	Town Reticulation Gravity Sewer Mains	1962	75.0	150	Exclude	Pre 1989 asset	\$15,336	0.0%	\$0
Narromine	7100000115	Mains	Town Reticulation Gravity Sewer Mains	1962	20.0	150	Exclude	Pre 1989 asset	\$4,091	0.0%	\$0
Narromine	7100000112	Mains	Town Reticulation Gravity Sewer Mains	1962	17.5	150	Exclude	Pre 1989 asset	\$2,004	0.0%	\$0
Narromine	7100000116	Mains	Town Reticulation Gravity Sewer Mains	1962	41.5	150	Exclude	Pre 1989 asset	\$4,738	0.0%	\$0
Narromine	7100000117	Mains	Town Reticulation Gravity Sewer Mains	1962	30.5	150	Exclude	Pre 1989 asset	\$6,234	0.0%	\$0
Narromine	7100000163	Mains	Town Reticulation Gravity Sewer Mains	1962	66.1	150	Exclude	Pre 1989 asset	\$21,702	0.0%	\$0
Narromine	7100000092	Mains	Town Reticulation Gravity Sewer Mains	1962	53.2	150	Exclude	Pre 1989 asset	\$17,456	0.0%	\$0
Narromine	7100000084	Mains	Town Reticulation Gravity Sewer Mains	1962	82.6	150	Exclude	Pre 1989 asset	\$16,894	0.0%	\$0
Narromine	7100000085	Mains	Town Reticulation Gravity Sewer Mains	1962	18.3	150	Exclude	Pre 1989 asset	\$3,741	0.0%	\$0
Narromine	7100000172	Mains	Town Reticulation Gravity Sewer Mains	1962	80.2	150	Exclude	Pre 1989 asset	\$16,395	0.0%	\$0
Narromine	7100000176	Mains	Town Reticulation Gravity Sewer Mains	1962	52.1	150	Exclude	Pre 1989 asset	\$10,660	0.0%	\$0
Narromine	7100000174	Mains	Town Reticulation Gravity Sewer Mains	1962	48.6	150	Exclude	Pre 1989 asset	\$9,940	0.0%	\$0
Narromine	7100000083	Mains	Town Reticulation Gravity Sewer Mains	1962	75.5	150	Exclude	Pre 1989 asset	\$24,774	0.0%	\$0
Narromine	7100000209	Mains	Town Reticulation Gravity Sewer Mains	1962	37.2	150	Exclude	Pre 1989 asset	\$7,606	0.0%	\$0
Narromine	7100000118	Mains	Town Reticulation Gravity Sewer Mains	1962	74.2	150	Exclude	Pre 1989 asset	\$32,785	0.0%	\$0
Narromine	7100000129	Mains	Town Reticulation Gravity Sewer Mains	1962	43.5	150	Exclude	Pre 1989 asset	\$14,274	0.0%	\$0
Narromine	7100000125	Mains	Town Reticulation Gravity Sewer Mains	1962	89.3	150	Exclude	Pre 1989 asset	\$18,266	0.0%	\$0
Narromine	7100000128	Mains	Town Reticulation Gravity Sewer Mains	1962	11.6	150	Exclude	Pre 1989 asset	\$1,326	0.0%	\$0
Narromine	7100000122	Mains	Town Reticulation Gravity Sewer Mains	1962	10.4	150	Exclude	Pre 1989 asset	\$1,184	0.0%	\$0
Narromine	7100000198	Mains	Town Reticulation Gravity Sewer Mains	1962	29.9	150	Exclude	Pre 1989 asset	\$3,414	0.0%	\$0
Narromine	7100000126	Mains	Town Reticulation Gravity Sewer Mains	1962	55.7	150	Exclude	Pre 1989 asset	\$11,392	0.0%	\$0
Narromine	7100000127	Mains	Town Reticulation Gravity Sewer Mains	1962	55.7	150	Exclude	Pre 1989 asset	\$6,367	0.0%	\$0
Narromine	7100000130	Mains	Town Reticulation Gravity Sewer Mains	1962	46.0	150	Exclude	Pre 1989 asset	\$9,412	0.0%	\$0
	7100000131	Mains	Town Reticulation Gravity Sewer Mains	1962	52.6	150	Exclude	Pre 1989 asset	\$10,754	0.0%	\$0
Narromine Narromine	7100000134	Mains	Town Reticulation Gravity Sewer Mains	1962	81.7	150	Exclude	Pre 1989 asset	\$26,801	0.0%	\$0

Ass	Narromine	Asset No.  7100000140 7100000135 7100000136 7100000144 7100000137 7100000138 7100000139 7100000141 7100000142 7100000143 7100000147 7100000150 7100000155 7100000155 7100000155 7100000156 7100000156 7100000156 7100000158 7100000158 7100000158 7100000158 7100000158 7100000158 7100000158	Asset Type  Mains	Town Reticulation Gravity Sewer Mains	Commissioning Date 1962 1962 1962 1962 1962 1962 1962 1962	Asset De: Length (m) 56.7 76.2 80.8 65.5 30.5 82.0 25.6 23.5 69.8 71.6 13.1 64.3 68.6 81.2	Dia (mm)  150  150  150  150  150  150  150  15	Inloude in DSP?  Exclude	Justification  Pre 1989 asset	\$18,602 \$25,003 \$16,520 \$21,502 \$3,484 \$16,769 \$5,236 \$4,800 \$14,276 \$14,650 \$1,498	Recoverable Proportion  0.0% 0.0% 0.0% 0.0% 0.0% 0.0% 0.0% 0.	Recoverable MEERA  \$0 \$0 \$0 \$0 \$0 \$0 \$0 \$0 \$0 \$0 \$0 \$0 \$0
	Narromine	710000135 710000136 710000144 710000144 710000137 710000137 710000139 710000141 710000142 710000143 710000143 710000150 710000157 710000157 710000151 710000152 710000152 710000155 710000155 710000155 710000155 710000155 710000155 710000155 710000155 710000155 710000155	Mains	Town Reticulation Gravity Sewer Mains	1962 1962 1962 1962 1962 1962 1962 1962	56.7 76.2 80.8 65.5 30.5 82.0 25.6 23.5 69.8 71.6 13.1 64.3 68.6 81.2	150 150 150 150 150 150 150 150 150 150	Exclude	Pre 1989 asset	\$25,003 \$16,520 \$21,502 \$3,484 \$16,769 \$5,236 \$4,800 \$14,276 \$14,650	0.0% 0.0% 0.0% 0.0% 0.0% 0.0% 0.0% 0.0%	\$0 \$0 \$0 \$0 \$0 \$0 \$0 \$0 \$0 \$0
	Narromine	710000135 710000136 710000144 710000144 710000137 710000137 710000139 710000141 710000142 710000143 710000143 710000150 710000157 710000157 710000151 710000152 710000152 710000155 710000155 710000155 710000155 710000155 710000155 710000155 710000155 710000155 710000155	Mains	Town Reticulation Gravity Sewer Mains	1962 1962 1962 1962 1962 1962 1962 1962	76.2 80.8 65.5 30.5 82.0 25.6 23.5 69.8 71.6 13.1 64.3 68.6 81.2	150 150 150 150 150 150 150 150 150 150	Exclude	Pre 1989 asset	\$25,003 \$16,520 \$21,502 \$3,484 \$16,769 \$5,236 \$4,800 \$14,276 \$14,650	0.0% 0.0% 0.0% 0.0% 0.0% 0.0% 0.0% 0.0%	\$0 \$0 \$0 \$0 \$0 \$0 \$0 \$0 \$0 \$0
	Narromine	7100000136 710000144 7100000145 7100000137 7100000139 7100000139 7100000142 7100000142 7100000143 7100000146 7100000150 710000157 7100000155 7100000155 7100000155 7100000155 7100000156 710000156 710000156 710000157	Mains	Town Reticulation Gravity Sewer Mains	1962 1962 1962 1962 1962 1962 1962 1962	80.8 65.5 30.5 82.0 25.6 23.5 69.8 71.6 13.1 64.3 68.6 81.2	150 150 150 150 150 150 150 150 150	Exclude	Pre 1989 asset	\$16,520 \$21,502 \$3,484 \$16,769 \$5,236 \$4,800 \$14,276 \$14,650	0.0% 0.0% 0.0% 0.0% 0.0% 0.0% 0.0%	\$0 \$0 \$0 \$0 \$0 \$0 \$0 \$0 \$0
	Narromine	7100000145 7100000137 7100000138 7100000139 7100000141 7100000142 7100000143 7100000146 7100000150 7100000150 7100000157 7100000151 7100000151 7100000152 7100000153 7100000155 7100000155 7100000155 7100000155 7100000155 7100000155 7100000155	Mains	Town Reticulation Gravity Sewer Mains	1962 1962 1962 1962 1962 1962 1962 1962	30.5 82.0 25.6 23.5 69.8 71.6 13.1 64.3 68.6 81.2	150 150 150 150 150 150 150	Exclude Exclude Exclude Exclude Exclude Exclude Exclude Exclude	Pre 1989 asset Pre 1989 asset Pre 1989 asset Pre 1989 asset Pre 1989 asset Pre 1989 asset	\$3,484 \$16,769 \$5,236 \$4,800 \$14,276 \$14,650	0.0% 0.0% 0.0% 0.0% 0.0% 0.0%	\$0 \$0 \$0 \$0 \$0 \$0 \$0
	Narromine	7100000137 7100000138 7100000139 7100000141 7100000142 7100000143 7100000147 7100000150 7100000155 7100000157 7100000157 7100000151 7100000152 7100000154 7100000155 7100000155 7100000156 7100000156 7100000156 7100000158	Mains	Town Reticulation Gravity Sewer Mains	1962 1962 1962 1962 1962 1962 1962 1962	82.0 25.6 23.5 69.8 71.6 13.1 64.3 68.6 81.2	150 150 150 150 150 150	Exclude Exclude Exclude Exclude Exclude Exclude Exclude	Pre 1989 asset Pre 1989 asset Pre 1989 asset Pre 1989 asset Pre 1989 asset	\$16,769 \$5,236 \$4,800 \$14,276 \$14,650	0.0% 0.0% 0.0% 0.0% 0.0%	\$0 \$0 \$0 \$0 \$0 \$0 \$0
	Narromine	710000138 710000139 710000141 710000142 710000143 710000146 710000150 710000155 710000157 710000157 710000151 710000161 710000161 710000161 710000165 710000165 710000165 710000166	Mains	Town Reticulation Gravity Sewer Mains	1962 1962 1962 1962 1962 1962 1962 1962	25.6 23.5 69.8 71.6 13.1 64.3 68.6 81.2	150 150 150 150 150 150	Exclude Exclude Exclude Exclude Exclude	Pre 1989 asset Pre 1989 asset Pre 1989 asset Pre 1989 asset Pre 1989 asset	\$5,236 \$4,800 \$14,276 \$14,650	0.0% 0.0% 0.0% 0.0%	\$0 \$0 \$0 \$0 \$0 \$0
	Narromine	7100000139 710000141 710000142 710000143 710000144 710000147 710000150 710000157 710000157 710000157 710000157 710000157 710000158 710000158 710000158 710000158	Mains	Town Reticulation Gravity Sewer Mains	1962 1962 1962 1962 1962 1962 1962 1962	23.5 69.8 71.6 13.1 64.3 68.6 81.2	150 150 150 150 150	Exclude Exclude Exclude Exclude	Pre 1989 asset Pre 1989 asset Pre 1989 asset	\$4,800 \$14,276 \$14,650	0.0% 0.0% 0.0%	\$0 \$0 \$0 \$0
	Narromine	7100000141 7100000142 7100000143 7100000148 7100000146 7100000150 7100000157 7100000157 7100000151 7100000151 7100000153 7100000154 7100000156 7100000158 7100000158	Mains	Town Reticulation Gravity Sewer Mains	1962 1962 1962 1962 1962 1962 1962	69.8 71.6 13.1 64.3 68.6 81.2	150 150 150 150	Exclude Exclude Exclude	Pre 1989 asset Pre 1989 asset	\$14,276 \$14,650	0.0% 0.0%	\$0 \$0 \$0
	Narromine	7100000142 7100000143 7100000146 7100000147 7100000155 7100000155 7100000151 7100000152 7100000154 7100000154 7100000156 7100000158 7100000158	Mains	Town Reticulation Gravity Sewer Mains	1962 1962 1962 1962 1962 1962	71.6 13.1 64.3 68.6 81.2	150 150 150	Exclude Exclude	Pre 1989 asset	\$14,650	0.0%	\$0 \$0
	Narromine	710000143 710000146 710000147 710000150 710000155 710000157 710000151 710000152 710000153 710000154 710000156 710000158 710000158	Mains	Town Reticulation Gravity Sewer Mains	1962 1962 1962 1962 1962	13.1 64.3 68.6 81.2	150 150	Exclude		. ,		\$0
	Narromine	7100000146 7100000147 7100000150 7100000155 7100000157 7100000157 7100000151 7100000152 7100000153 7100000154 7100000158 7100000158 7100000159	Mains	Town Reticulation Gravity Sewer Mains	1962 1962 1962 1962	64.3 68.6 81.2	150		Pre 1989 asset	\$1,498	0.0%	
	Narromine	7100000147 7100000150 7100000155 7100000157 7100000151 7100000152 7100000163 7100000153 7100000156 7100000158 7100000159	Mains Mains Mains Mains Mains Mains Mains Mains	Town Reticulation Gravity Sewer Mains	1962 1962 1962	68.6 81.2						
	Narromine	710000150 710000155 710000157 710000151 710000152 710000161 710000153 710000154 710000156 710000158 710000159	Mains Mains Mains Mains Mains Mains Mains Mains	Town Reticulation Gravify Sewer Mains	1962 1962	81.2		Exclude	Pre 1989 asset	\$13,153	0.0%	\$0
	Narromine	710000155 710000157 710000151 710000151 710000161 710000153 710000154 710000156 710000158 710000159	Mains Mains Mains Mains Mains Mains Mains	Town Reticulation Gravify Sewer Mains Town Reticulation Gravify Sewer Mains Town Reticulation Gravify Sewer Mains Town Reticulation Gravify Sewer Mains	1962		150	Exclude	Pre 1989 asset	\$14,027	0.0%	\$0
	Narromine	710000157 710000151 710000152 710000161 710000153 710000154 710000156 710000158 710000159	Mains Mains Mains Mains Mains Mains	Town Reticulation Gravity Sewer Mains Town Reticulation Gravity Sewer Mains Town Reticulation Gravity Sewer Mains			150	Exclude	Pre 1989 asset	\$26,655	0.0%	\$0
	Narromine	710000151 710000152 710000161 710000153 710000154 710000156 710000158 710000159	Mains Mains Mains Mains Mains	Town Reticulation Gravity Sewer Mains Town Reticulation Gravity Sewer Mains	1962	80.5 78.9	150 150	Exclude	Pre 1989 asset	\$16,458	0.0%	\$0
	Narromine	710000152 710000161 710000153 710000154 710000156 710000158 710000159	Mains Mains Mains Mains	Town Reticulation Gravity Sewer Mains	1962	78.9 54.0	150	Exclude Exclude	Pre 1989 asset Pre 1989 asset	\$16,145 \$17,703	0.0%	\$0 \$0
	Narromine Narromine Narromine Narromine Narromine Narromine Narromine Narromine Narromine	710000161 710000153 710000154 710000156 710000158 710000159	Mains Mains Mains		1962	80.5	150	Exclude	Pre 1989 asset	\$17,703	0.0%	\$0
	Narromine Narromine Narromine Narromine Narromine Narromine Narromine Narromine	7100000153 7100000154 7100000156 7100000158 7100000159	Mains Mains		1962	80.5	150	Exclude	Pre 1989 asset	\$16,458	0.0%	\$0
	Narromine Narromine Narromine Narromine Narromine Narromine Narromine Narromine	7100000154 7100000156 7100000158 7100000159	Mains	Town Reticulation Gravity Sewer Mains	1962	64.9	150	Exclude	Pre 1989 asset	\$13,278	0.0%	\$0
	Narromine Narromine Narromine Narromine Narromine	710000156 710000158 710000159		Town Reticulation Gravity Sewer Mains Town Reticulation Gravity Sewer Mains	1962	28.4	150	Exclude	Pre 1989 asset	\$3,240	0.0%	\$0
	Narromine Narromine Narromine Narromine Narromine	7100000158 7100000159		Town Reticulation Gravity Sewer Mains Town Reticulation Gravity Sewer Mains	1962	74.7	150	Exclude	Pre 1989 asset	\$15.274	0.0%	\$0
	Narromine Narromine Narromine Narromine	7100000159	Mains	Town Reticulation Gravity Sewer Mains	1962	56.4	150	Exclude	Pre 1989 asset	\$11,533	0.0%	\$0
	Narromine Narromine Narromine		Mains	Town Reticulation Gravity Sewer Mains	1962	25.3	150	Exclude	Pre 1989 asset	\$5,175	0.0%	\$0
	Narromine Narromine		Mains	Town Reticulation Gravity Sewer Mains Town Reticulation Gravity Sewer Mains	1962	23.2	150	Exclude	Pre 1989 asset	\$2,647	0.0%	\$0
	Narromine	7100000162	Mains	Town Reticulation Gravity Sewer Mains	1962	81.7	150	Exclude	Pre 1989 asset	\$16,708	0.0%	\$0
		7100000164	Mains	Town Reticulation Gravity Sewer Mains	1962	39.9	150	Exclude	Pre 1989 asset	\$13,102	0.0%	\$0
	1 TOTAL OTTER	7100000165	Mains	Town Reticulation Gravity Sewer Mains	1962	61.0	150	Exclude	Pre 1989 asset	\$20,003	0.0%	\$0
	Narromine	7100000166	Mains	Town Reticulation Gravity Sewer Mains	1962	59.7	150	Exclude	Pre 1989 asset	\$19,602	0.0%	\$0
	Narromine	7100000193	Mains	Town Reticulation Gravity Sewer Mains	1962	79.9	150	Exclude	Pre 1989 asset	\$16,334	0.0%	\$0
	Narromine	7100000167	Mains	Town Reticulation Gravity Sewer Mains	1962	48.8	150	Exclude	Pre 1989 asset	\$9,975	0.0%	\$0
	Narromine	7100000168	Mains	Town Reticulation Gravity Sewer Mains	1962	80.5	150	Exclude	Pre 1989 asset	\$16,458	0.0%	\$0
	Narromine	7100000169	Mains	Town Reticulation Gravity Sewer Mains	1962	70.0	150	Exclude	Pre 1989 asset	\$14,317	0.0%	\$0
	Narromine	7100000170	Mains	Town Reticulation Gravity Sewer Mains	1962	80.5	150	Exclude	Pre 1989 asset	\$9,198	0.0%	\$0
	Narromine	7100000171	Mains	Town Reticulation Gravity Sewer Mains	1962	8.5	150	Exclude	Pre 1989 asset	\$975	0.0%	\$0
	Narromine	7100000093	Mains	Town Reticulation Gravity Sewer Mains	1962	54.0	150	Exclude	Pre 1989 asset	\$17,703	0.0%	\$0
	Narromine	7100000173	Mains	Town Reticulation Gravity Sewer Mains	1962	21.6	150	Exclude	Pre 1989 asset	\$2,473	0.0%	\$0
	Narromine	7100000175	Mains	Town Reticulation Gravity Sewer Mains	1962	29.3	150	Exclude	Pre 1989 asset	\$3,344	0.0%	\$0
	Narromine	7100000177	Mains	Town Reticulation Gravity Sewer Mains	1962	42.1	150	Exclude	Pre 1989 asset	\$4,807	0.0%	\$0
	Narromine	7100000199	Mains	Town Reticulation Gravity Sewer Mains	1962	64.9	150	Exclude	Pre 1989 asset	\$21,302	0.0%	\$0
	Narromine	7100000214	Mains Mains	Town Reticulation Gravity Sewer Mains	1962 1962	57.0 61.9	150 150	Exclude Exclude	Pre 1989 asset Pre 1989 asset	\$11,658	0.0%	\$0
	Narromine	7100000221		Town Reticulation Gravity Sewer Mains						\$12,654		\$0
	Narromine Narromine	7100000309 7100000310	Mains Mains	Town Reticulation Gravity Sewer Mains Town Reticulation Gravity Sewer Mains	1962 1962	78.3 76.5	150 150	Exclude Exclude	Pre 1989 asset Pre 1989 asset	\$25,702 \$25,102	0.0%	\$0 \$0
	Narromine	7100000310	Mains	Town Reticulation Gravity Sewer Mains Town Reticulation Gravity Sewer Mains	1962	70.3	150	Exclude	Pre 1989 asset	\$23,753	0.0%	\$0
	Narromine	7100000311	Mains	Town Reticulation Gravity Sewer Mains Town Reticulation Gravity Sewer Mains	1962	73.5	150	Exclude	Pre 1989 asset	\$24,104	0.0%	\$0
	Narromine	7100000313	Mains	Town Reticulation Gravity Sewer Mains	1962	5.1	150	Exclude	Pre 1989 asset	\$1.043	0.0%	\$0
	Narromine	7100000314	Mains	Town Reticulation Gravity Sewer Mains	1962	70.0	150	Exclude	Pre 1989 asset	\$22.953	0.0%	\$0
	Narromine	7100000332	Mains	Town Reticulation Gravity Sewer Mains	1962	72.9	150	Exclude	Pre 1989 asset	\$32,188	0.0%	\$0
1	Narromine	7100000332	Mains	Town Reticulation Gravity Sewer Mains	1962	63.4	150	Exclude	Pre 1989 asset	\$12,967	0.0%	\$0
	Narromine	7100000316	Mains	Town Reticulation Gravity Sewer Mains	1962	76.8	150	Exclude	Pre 1989 asset	\$15,708	0.0%	\$0
	Narromine	7100000349	Mains	Town Reticulation Gravity Sewer Mains	1962	79.6	150	Exclude	Pre 1989 asset	\$35,148	0.0%	\$0
	Narromine	7100000330	Mains	Town Reticulation Gravity Sewer Mains	1962	79.9	150	Exclude	Pre 1989 asset	\$9,128	0.0%	\$0
1	Narromine	7100000331	Mains	Town Reticulation Gravity Sewer Mains	1962	14.9	150	Exclude	Pre 1989 asset	\$1,706	0.0%	\$0
	Narromine	7100000333	Mains	Town Reticulation Gravity Sewer Mains	1962	73.6	150	Exclude	Pre 1989 asset	\$32,519	0.0%	\$0
1	Narromine	7100000334	Mains	Town Reticulation Gravity Sewer Mains	1962	72.9	150	Exclude	Pre 1989 asset	\$32,188	0.0%	\$0
1	Narromine	7100000335	Mains	Town Reticulation Gravity Sewer Mains	1962	75.9	150	Exclude	Pre 1989 asset	\$24,902	0.0%	\$0
	Narromine	7100000350	Mains	Town Reticulation Gravity Sewer Mains	1962	79.6	150	Exclude	Pre 1989 asset	\$35,148	0.0%	\$0
	Narromine	7100000351	Mains	Town Reticulation Gravity Sewer Mains	1962	73.2	150	Exclude	Pre 1989 asset	\$32,321	0.0%	\$0
	Narromine	7100000352	Mains	Town Reticulation Gravity Sewer Mains	1962	64.9	150	Exclude	Pre 1989 asset	\$21,302	0.0%	\$0
1	Narromine	7100000353	Mains	Town Reticulation Gravity Sewer Mains	1962	65.5	150	Exclude	Pre 1989 asset	\$21,502	0.0%	\$0
	Narromine	7100000354	Mains	Town Reticulation Gravity Sewer Mains	1962	66.1	150	Exclude	Pre 1989 asset	\$13,527	0.0%	\$0
	Narromine	7100000376	Mains	Town Reticulation Gravity Sewer Mains	1962 1962	59.4 72.9	150	Exclude Exclude	Pre 1989 asset	\$26,263	0.0%	\$0
1	Narromine	7100000367	Mains	Town Reticulation Gravity Sewer Mains			150		Pre 1989 asset	\$32,188		\$0
	Manager	7100000368 7100000369	Mains Mains	Town Reticulation Gravity Sewer Mains Town Reticulation Gravity Sewer Mains	1962 1962	71.3 74.7	150 150	Exclude Exclude	Pre 1989 asset Pre 1989 asset	\$31,512 \$24,505	0.0%	\$0 \$0
	Narromine	7100000369	Mains Mains	Town Reticulation Gravity Sewer Mains Town Reticulation Gravity Sewer Mains	1962 1962	74.7	150 150	Exclude Exclude	Pre 1989 asset Pre 1989 asset	\$24,505 \$24.154	0.0%	\$0 \$0
	Narromine	7100000370	Mains Mains	Town Reticulation Gravity Sewer Mains Town Reticulation Gravity Sewer Mains	1962	73.6 66.1	150	Exclude	Pre 1989 asset Pre 1989 asset	\$24,154 \$21,702	0.0%	\$0 \$0
	Narromine Narromine	7100000371	Mains Mains	Town Reticulation Gravity Sewer Mains Town Reticulation Gravity Sewer Mains	1962	63.7	150	Exclude	Pre 1989 asset Pre 1989 asset	\$21,702 \$13.028	0.0%	\$0 \$0
	Narromine Narromine Narromine	11000000312	Mains	Town Reticulation Gravity Sewer Mains Town Reticulation Gravity Sewer Mains	1962	64.0	150	Exclude	Pre 1989 asset	\$13,026	0.0%	\$0
1	Narromine Narromine Narromine Narromine	7100000373	Mains	Town Reticulation Gravity Sewer Mains Town Reticulation Gravity Sewer Mains	1962	70.1	150	Exclude	Pre 1989 asset	\$13,092	0.0%	\$0
	Narromine Narromine Narromine Narromine Narromine	7100000373 710000374	Mains	Town Reticulation Gravity Sewer Mains Town Reticulation Gravity Sewer Mains	1962	1.0	150	Exclude	Pre 1989 asset	\$115	0.0%	\$0
1	Narromine Narromine Narromine Narromine Narromine Narromine	7100000374	Mains	Town Reticulation Gravity Sewer Mains	1962	68.0	150	Exclude	Pre 1989 asset	\$13,902	0.0%	\$0
1	Narromine Narromine Narromine Narromine Narromine			Town Reticulation Gravity Sewer Mains	1962	59.4	150	Exclude	Pre 1989 asset	\$26,263	0.0%	\$0
	Narromine Narromine Narromine Narromine Narromine Narromine Narromine	7100000374 7100000375	Mains	Town Reticulation Gravity Sewer Mains	1962	64.0	150	Exclude				\$0
1	Narromine Narromine Narromine Narromine Narromine Narromine Narromine Narromine	710000374 710000375 710000394	Mains Mains						Pre 1989 asset	\$28 282	0.0%	
	Narromine Narromine Narromine Narromine Narromine Narromine Narromine Narromine Narromine	710000374 710000375 710000394 710000377 710000378		Town Reticulation Gravity Sewer Mains	1962	61.9	150			\$28,282 \$20,301		
1	Narromine	7100000374 7100000375 7100000394 7100000377	Mains	Town Reticulation Gravity Sewer Mains Town Reticulation Gravity Sewer Mains	1962 1962	61.9 39.6	150 150	Exclude Exclude	Pre 1989 asset Pre 1989 asset Pre 1989 asset	\$28,282 \$20,301 \$13,000	0.0% 0.0% 0.0%	\$0 \$0 \$0

Exisiting Assets -	Sewerage										
Asset Service Area(s)	Asset No.	Asset Type	Asset Details	Commissioning Date	Asset De		Inlcude in DSP?	Justification	MEERA Value	Recoverable Proportion	Recoverable MEERA
Narromine	7100000396	Mains	Town Reticulation Gravity Sewer Mains	1962	Length (m) 28.0	Dia (mm) 150	Exclude	Pre 1989 asset	\$3,205	0.0%	\$0
Narromine	7100000390	Mains	Town Reticulation Gravity Sewer Mains	1962	52.1	150	Exclude	Pre 1989 asset	\$10,660	0.0%	\$0
Narromine	7100000191	Mains	Town Reticulation Gravity Sewer Mains	1962	42.2	150	Exclude	Pre 1989 asset	\$8,623	0.0%	\$0
Narromine	7100000188	Mains	Town Reticulation Gravity Sewer Mains	1962	49.1	150	Exclude	Pre 1989 asset	\$10,036	0.0%	\$0
Narromine	7100000189	Mains	Town Reticulation Gravity Sewer Mains	1962	26.4	150	Exclude	Pre 1989 asset	\$3,014	0.0%	\$0
Narromine	7100000192	Mains	Town Reticulation Gravity Sewer Mains	1962	42.2	150	Exclude	Pre 1989 asset	\$8,623	0.0%	\$0
Narromine	7100000194	Mains	Town Reticulation Gravity Sewer Mains	1962	77.4	150	Exclude	Pre 1989 asset	\$15,835	0.0%	\$0
Narromine	7100000195	Mains	Town Reticulation Gravity Sewer Mains	1962	27.7	150	Exclude	Pre 1989 asset	\$3,171	0.0%	\$0
Narromine	7100000200	Mains	Town Reticulation Gravity Sewer Mains	1962	56.0	150	Exclude	Pre 1989 asset	\$11,454	0.0%	\$0
Narromine	7100000201	Mains	Town Reticulation Gravity Sewer Mains	1962	57.5	150	Exclude	Pre 1989 asset	\$11,766	0.0%	\$0
Narromine	7100000202	Mains	Town Reticulation Gravity Sewer Mains	1962	36.0	150	Exclude	Pre 1989 asset	\$4,111	0.0%	\$0
Narromine	7100000213	Mains	Town Reticulation Gravity Sewer Mains	1962	19.2	150	Exclude	Pre 1989 asset	\$2,195	0.0%	\$0
Narromine	7100000203	Mains	Town Reticulation Gravity Sewer Mains	1962	9.3	150	Exclude	Pre 1989 asset	\$1,063	0.0%	\$0
Narromine	7100000208	Mains	Town Reticulation Gravity Sewer Mains	1962	37.6	150	Exclude	Pre 1989 asset	\$4,302	0.0%	\$0
Narromine	7100000210	Mains	Town Reticulation Gravity Sewer Mains	1962	11.6	150	Exclude	Pre 1989 asset	\$1,324	0.0%	\$0
Narromine	7100000211 7100000215	Mains	Town Reticulation Gravity Sewer Mains	1962 1962	17.1 20.1	150 150	Exclude Exclude	Pre 1989 asset	\$1,951	0.0%	\$0 \$0
Narromine Narromine	7100000215	Mains Mains	Town Reticulation Gravity Sewer Mains	1962	34.8	150	Exclude	Pre 1989 asset Pre 1989 asset	\$4,115 \$7.107	0.0%	\$0 \$0
Narromine Narromine	7100000218	Mains Mains	Town Reticulation Gravity Sewer Mains Town Reticulation Gravity Sewer Mains	1962	34.8 47.2	150	Exclude	Pre 1989 asset Pre 1989 asset	\$7,107 \$5,400	0.0%	\$0 \$0
	7100000220		Town Reticulation Gravity Sewer Mains Town Reticulation Gravity Sewer Mains	1962	15.4	150	Exclude	Pre 1989 asset	\$5,400 \$1,759	0.0%	\$0
Narromine Narromine	7100000196 7100000216	Mains Mains	Town Reticulation Gravity Sewer Mains Town Reticulation Gravity Sewer Mains	1962 1962	15.4 34.1	150 150	Exclude Exclude	Pre 1989 asset Pre 1989 asset	\$1,759 \$3,902	0.0%	\$0 \$0
Narromine Narromine	7100000216	Mains Mains	Town Reticulation Gravity Sewer Mains Town Reticulation Gravity Sewer Mains	1962	34.1 29.7	150	Exclude	Pre 1989 asset Pre 1989 asset	\$3,902 \$3.396	0.0%	\$0 \$0
Narromine Narromine	7100000217	Mains Mains	Town Reticulation Gravity Sewer Mains Town Reticulation Gravity Sewer Mains	1962	30.8	150	Exclude	Pre 1989 asset Pre 1989 asset	\$3,396 \$6,295	0.0%	\$0 \$0
Narromine	7100000219	Mains	Town Reticulation Gravity Sewer Mains Town Reticulation Gravity Sewer Mains	1962	20.7	150	Exclude	Pre 1989 asset	\$2,369	0.0%	\$0
Narromine	7100000225	Mains	Town Reticulation Gravity Sewer Mains Town Reticulation Gravity Sewer Mains	1962	59.4	150	Exclude	Pre 1989 asset	\$2,369 \$12,157	0.0%	\$0
Narromine	7100000222	Mains	Town Reticulation Gravity Sewer Mains	1962	65.2	150	Exclude	Pre 1989 asset	\$13,341	0.0%	\$0
Narromine	7100000223	Mains	Town Reticulation Gravity Sewer Mains Town Reticulation Gravity Sewer Mains	1962	80.5	150	Exclude	Pre 1989 asset	\$15,541	0.0%	\$0
Narromine	7100000228	Mains	Town Reticulation Gravity Sewer Mains	1962	62.5	150	Exclude	Pre 1989 asset	\$20,501	0.0%	\$0
Narromine	7100000228	Mains	Town Reticulation Gravity Sewer Mains Town Reticulation Gravity Sewer Mains	1962	80.5	150	Exclude	Pre 1989 asset	\$26,404	0.0%	\$0
Narromine	7100000229	Mains	Town Reticulation Gravity Sewer Mains	1962	74.7	150	Exclude	Pre 1989 asset	\$24.505	0.0%	\$0
Narromine	7100000223	Mains	Town Reticulation Gravity Sewer Mains	1962	80.5	150	Exclude	Pre 1989 asset	\$16,458	0.0%	\$0
Narromine	7100000232	Mains	Town Reticulation Gravity Sewer Mains	1962	86.9	150	Exclude	Pre 1989 asset	\$17.767	0.0%	\$0
Narromine	7100000245	Mains	Town Reticulation Gravity Sewer Mains	1962	72.3	150	Exclude	Pre 1989 asset	\$14,781	0.0%	\$0
Narromine	7100000231	Mains	Town Reticulation Gravity Sewer Mains	1962	87.8	150	Exclude	Pre 1989 asset	\$10,033	0.0%	\$0
Narromine	7100000233	Mains	Town Reticulation Gravity Sewer Mains	1962	54.9	150	Exclude	Pre 1989 asset	\$11,220	0.0%	\$0
Narromine	7100000235	Mains	Town Reticulation Gravity Sewer Mains	1962	30.5	150	Exclude	Pre 1989 asset	\$6.234	0.0%	\$0
Narromine	7100000234	Mains	Town Reticulation Gravity Sewer Mains	1962	45.7	150	Exclude	Pre 1989 asset	\$5,226	0.0%	\$0
Narromine	7100000236	Mains	Town Reticulation Gravity Sewer Mains	1962	45.7	150	Exclude	Pre 1989 asset	\$9,351	0.0%	\$0
Narromine	7100000239	Mains	Town Reticulation Gravity Sewer Mains	1962	25.9	150	Exclude	Pre 1989 asset	\$5,299	0.0%	\$0
Narromine	7100000237	Mains	Town Reticulation Gravity Sewer Mains	1962	45.7	150	Exclude	Pre 1989 asset	\$5,226	0.0%	\$0
Narromine	7100000238	Mains	Town Reticulation Gravity Sewer Mains	1962	12.8	150	Exclude	Pre 1989 asset	\$1,463	0.0%	\$0
Narromine	7100000241	Mains	Town Reticulation Gravity Sewer Mains	1962	76.2	150	Exclude	Pre 1989 asset	\$15,585	0.0%	\$0
Narromine	7100000242	Mains	Town Reticulation Gravity Sewer Mains	1962	29.4	150	Exclude	Pre 1989 asset	\$6,015	0.0%	\$0
Narromine	7100000244	Mains	Town Reticulation Gravity Sewer Mains	1962	67.1	150	Exclude	Pre 1989 asset	\$13,730	0.0%	\$0
Narromine	7100000246	Mains	Town Reticulation Gravity Sewer Mains	1962	64.3	150	Exclude	Pre 1989 asset	\$7,351	0.0%	\$0
Narromine	7100000254	Mains	Town Reticulation Gravity Sewer Mains	1962	61.0	150	Exclude	Pre 1989 asset	\$20,003	0.0%	\$0
Narromine	7100000255	Mains	Town Reticulation Gravity Sewer Mains	1962	76.1	150	Exclude	Pre 1989 asset	\$15,554	0.0%	\$0
Narromine	7100000256	Mains	Town Reticulation Gravity Sewer Mains	1962	63.4	150	Exclude	Pre 1989 asset	\$12,967	0.0%	\$0
Narromine	7100000257	Mains	Town Reticulation Gravity Sewer Mains	1962	52.4	150	Exclude	Pre 1989 asset	\$23,166	0.0%	\$0
Narromine	7100000258	Mains	Town Reticulation Gravity Sewer Mains	1962	21.3	150	Exclude	Pre 1989 asset	\$2,439	0.0%	\$0
Narromine	7100000259	Mains	Town Reticulation Gravity Sewer Mains	1962	27.4	150	Exclude	Pre 1989 asset	\$3,135	0.0%	\$0
Narromine	7100000266	Mains	Town Reticulation Gravity Sewer Mains	1962	89.3	150	Exclude	Pre 1989 asset	\$29,305	0.0%	\$0
Narromine	7100000270	Mains	Town Reticulation Gravity Sewer Mains	1962	65.5	150	Exclude	Pre 1989 asset	\$21,502	0.0%	\$0
Narromine	7100000271	Mains	Town Reticulation Gravity Sewer Mains	1962	26.2	150	Exclude	Pre 1989 asset	\$2,996	0.0%	\$0
Narromine Narromine	7100000280 7100000283	Mains Mains	Town Reticulation Gravity Sewer Mains	1962 1962	53.2 63.1	150 150	Exclude Exclude	Pre 1989 asset Pre 1989 asset	\$10,879 \$12.904	0.0%	\$0
		Mains Mains	Town Reticulation Gravity Sewer Mains						. ,		\$0 \$0
Narromine Narromine	7100000190 7100000284	Mains Mains	Town Reticulation Gravity Sewer Mains Town Reticulation Gravity Sewer Mains	1962 1962	80.8 64.6	150 150	Exclude Exclude	Pre 1989 asset Pre 1989 asset	\$16,520 \$13.217	0.0%	\$0 \$0
Narromine Narromine	7100000284	Mains Mains	Town Reticulation Gravity Sewer Mains Town Reticulation Gravity Sewer Mains	1962	24.7	150	Exclude	Pre 1989 asset Pre 1989 asset	\$13,217 \$2,822	0.0%	\$0 \$0
Narromine	7100000267	Mains	Town Reticulation Gravity Sewer Mains Town Reticulation Gravity Sewer Mains	1962	52.0	150	Exclude	Pre 1989 asset	\$2,022	0.0%	\$0
Narromine	7100000268	Mains	Town Reticulation Gravity Sewer Mains Town Reticulation Gravity Sewer Mains	1962	62.9	150	Exclude	Pre 1989 asset	\$17,053 \$12.873	0.0%	\$0 \$0
Narromine Narromine	7100000269	Mains Mains	Town Reticulation Gravity Sewer Mains Town Reticulation Rising Sewer Main 6	1962	278.1	150	Exclude	Pre 1989 asset Pre 1989 asset	\$12,873 \$56,879	0.0%	\$0 \$0
Narromine	7100000303	Mains	Town Reticulation Gravity Sewer Mains	1962	53.1	150	Exclude	Pre 1989 asset	\$10,854	0.0%	\$0
Narromine	7100000272	Mains	Town Reticulation Gravity Sewer Mains Town Reticulation Gravity Sewer Mains	1962	80.8	150	Exclude	Pre 1989 asset	\$9,232	0.0%	\$0
Narromine	7100000273	Mains	Town Reticulation Gravity Sewer Mains	1962	8.1	150	Exclude	Pre 1989 asset	\$1,661	0.0%	\$0
Narromine	7100000274	Mains	Town Reticulation Gravity Sewer Mains	1962	58.5	150	Exclude	Pre 1989 asset	\$11.969	0.0%	\$0
Narromine	7100000281	Mains	Town Reticulation Gravity Sewer Mains	1962	27.7	150	Exclude	Pre 1989 asset	\$3.171	0.0%	\$0
Narromine	7100000298	Mains	Town Reticulation Gravity Sewer Mains	1962	57.6	150	Exclude	Pre 1989 asset	\$11.783	0.0%	\$0
Narromine	7100000289	Mains	Town Reticulation Gravity Sewer Mains	1962	68.0	150	Exclude	Pre 1989 asset	\$13,902	0.0%	\$0
Narromine	7100000294	Mains	Town Reticulation Gravity Sewer Mains	1962	55.2	150	Exclude	Pre 1989 asset	\$11,284	0.0%	\$0
Narromine	7100000234	Mains	Town Reticulation Gravity Sewer Mains	1962	25.0	150	Exclude	Pre 1989 asset	\$2,856	0.0%	\$0
Narromine	7100000212	Mains	Town Reticulation Gravity Sewer Mains	1962	49.1	150	Exclude	Pre 1989 asset	\$10,036	0.0%	\$0
Narromine	7100000295	Mains	Town Reticulation Gravity Sewer Mains	1962	54.3	150	Exclude	Pre 1989 asset	\$11,096	0.0%	\$0
Narromine	7100000299	Mains	Town Reticulation Gravity Sewer Mains	1962	57.3	150	Exclude	Pre 1989 asset	\$11,719	0.0%	\$0
Narromine	7100000233	Mains	Town Reticulation Gravity Sewer Mains	1962	77.4	150	Exclude	Pre 1989 asset	\$15,835	0.0%	\$0
Narromine	7100000302	Mains	Town Reticulation Gravity Sewer Mains	1962	68.9	150	Exclude	Pre 1989 asset	\$14,088	0.0%	\$0
Narromine	7100000302	Mains	Town Reticulation Gravity Sewer Mains	1962	64.3	150	Exclude	Pre 1989 asset	\$13,153	0.0%	\$0
Narromine	7100000100	Mains	Town Reticulation Gravity Sewer Mains	1962	68.4	225	Exclude	Pre 1989 asset	\$26,684	0.0%	\$0
									1	1 2.070	+-

Exisiting Assets -	Sewerage										
Asset Service Area(s)	Asset No.	Asset Type	Asset Details	Commissioning Date	Asset De		Inlcude in DSP?	Justification	MEERA Value	Recoverable Proportion	Recoverable MEERA
Narromine	7100000080	Mains	Town Reticulation Gravity Sewer Mains	1962	Length (m) 70.0	Dia (mm) 225	Exclude	Pre 1989 asset	\$17.606	0.0%	\$0
Narromine	7100000080	Mains	Town Reticulation Gravity Sewer Mains Town Reticulation Gravity Sewer Mains	1962	4.0	225	Exclude	Pre 1989 asset	\$1,006	0.0%	\$0
Narromine	7100000243	Mains	Town Reticulation Gravity Sewer Mains	1962	68.3	225	Exclude	Pre 1989 asset	\$17,174	0.0%	\$0
Narromine	7100000286	Mains	Town Reticulation Gravity Sewer Mains	1962	56.4	225	Exclude	Pre 1989 asset	\$21,989	0.0%	\$0
Narromine	7100000287	Mains	Town Reticulation Gravity Sewer Mains	1962	54.9	225	Exclude	Pre 1989 asset	\$21,393	0.0%	\$0
Narromine	7100000288	Mains	Town Reticulation Gravity Sewer Mains	1962	56.4	225	Exclude	Pre 1989 asset	\$14,183	0.0%	\$0
Narromine	7100000060	Mains	Town Reticulation Gravity Sewer Mains	1962	33.3	300	Exclude	Pre 1989 asset	\$8,823	0.0%	\$0
Narromine	7100000097	Mains	Town Reticulation Gravity Sewer Mains	1966	38.9	150	Exclude	Pre 1989 asset	\$12,764	0.0%	\$0
Narromine	7100000438	Mains	Town Reticulation Gravity Sewer Mains	1971	46.3	150	Exclude	Pre 1989 asset	\$5,296	0.0%	\$0
Narromine	7100000439	Mains	Town Reticulation Gravity Sewer Mains	1971	15.2	150	Exclude	Pre 1989 asset	\$1,742	0.0%	\$0
Narromine	7100000440	Mains	Town Reticulation Gravity Sewer Mains	1971	15.2	150	Exclude	Pre 1989 asset	\$3,117	0.0%	\$0
Narromine	7100000442	Mains	Town Reticulation Gravity Sewer Mains	1971	24.4	150	Exclude	Pre 1989 asset	\$2,787	0.0%	\$0
Narromine	7100000443	Mains	Town Reticulation Gravity Sewer Mains	1971	25.0	150	Exclude	Pre 1989 asset	\$2,856	0.0%	\$0
Narromine	7100000446	Mains	Town Reticulation Gravity Sewer Mains	1971	103.1	150	Exclude	Pre 1989 asset	\$21,087	0.0%	\$0
Narromine	7100000441	Mains	Town Reticulation Gravity Sewer Mains	1971	51.5	150	Exclude	Pre 1989 asset	\$10,535	0.0%	\$0
Narromine	7100000444	Mains	Town Reticulation Gravity Sewer Mains	1971	70.0	150 150	Exclude	Pre 1989 asset	\$7,995	0.0%	\$0 \$0
Narromine	7100000447 7100000445	Mains	Town Reticulation Gravity Sewer Mains	1971 1971	96.3 59.3		Exclude Exclude	Pre 1989 asset	\$19,700 \$6,776	0.0%	
Narromine Narromine	7100000445	Mains Mains	Town Reticulation Gravity Sewer Mains	1971	59.3 95.0	150 150	Exclude Exclude	Pre 1989 asset Pre 1989 asset	+-,	0.0%	\$0
			Town Reticulation Gravity Sewer Mains						\$10,853 \$1,568		\$0
Narromine Narromine	7100000449 7100000450	Mains Mains	Town Reticulation Gravity Sewer Mains Town Reticulation Gravity Sewer Mains	1971 1971	13.7 4.0	150 150	Exclude Exclude	Pre 1989 asset Pre 1989 asset	\$1,568 \$1.313	0.0%	\$0 \$0
Narromine Narromine	7100000450	Mains Mains	Town Reticulation Gravity Sewer Mains Town Reticulation Gravity Sewer Mains	1971	4.0 89.6	150	Exclude	Pre 1989 asset Pre 1989 asset	\$1,313 \$18.328	0.0%	\$0 \$0
Narromine Narromine	7100000451	Mains Mains	Town Reticulation Gravity Sewer Mains Town Reticulation Gravity Sewer Mains	1971	21.6	150	Exclude	Pre 1989 asset Pre 1989 asset	\$18,328 \$2,473	0.0%	\$0 \$0
Narromine	7100000452	Mains	Town Reticulation Gravity Sewer Mains Town Reticulation Gravity Sewer Mains	1971	21.0	150	Exclude	Pre 1989 asset	\$2,473	0.0%	\$0 \$0
Narromine Narromine	7100000453	Mains Mains	Town Reticulation Gravity Sewer Mains Town Reticulation Gravity Sewer Mains	1971	2.0 84.1	150	Exclude	Pre 1989 asset Pre 1989 asset	\$229 \$17.201	0.0%	\$0 \$0
Narromine	7100000454	Mains	Town Reticulation Gravity Sewer Mains Town Reticulation Gravity Sewer Mains	1971	28.4	150	Exclude	Pre 1989 asset	\$5,809	0.0%	\$0 \$0
Narromine	7200000433	Mains	Town Reticulation Gravity Sewer Mains Town Reticulation Gravity Sewer Mains	1980	50.3	150	Exclude	Pre 1989 asset	\$10,288	0.0%	\$0 \$0
Narromine	7200000523	Mains	Town Reticulation Gravity Sewer Mains Town Reticulation Gravity Sewer Mains	1980	74.8	150	Exclude	Pre 1989 asset	\$15,299	0.0%	\$0
Narromine	7200000538	Mains	Town Reticulation Gravity Sewer Mains	1980	5.1	150	Exclude	Pre 1989 asset	\$1.043	0.0%	\$0
Narromine	7200000519	Mains	Town Reticulation Gravity Sewer Mains	1980	84.9	150	Exclude	Pre 1989 asset	\$17,364	0.0%	\$0
Narromine	7200000515	Mains	Town Reticulation Gravity Sewer Mains	1980	13.9	150	Exclude	Pre 1989 asset	\$2,843	0.0%	\$0
Narromine	7200000568	Mains	Town Reticulation Gravity Sewer Mains	1980	37.3	150	Exclude	Pre 1989 asset	\$7,629	0.0%	\$0
Narromine	7200000521	Mains	Town Reticulation Gravity Sewer Mains	1980	87.3	150	Exclude	Pre 1989 asset	\$17,855	0.0%	\$0
Narromine	7200000571	Mains	Town Reticulation Gravity Sewer Mains	1980	50.9	150	Exclude	Pre 1989 asset	\$10,410	0.0%	\$0
Narromine	7200000522	Mains	Town Reticulation Gravity Sewer Mains	1980	75.6	150	Exclude	Pre 1989 asset	\$15,462	0.0%	\$0
Narromine	7200000572	Mains	Town Reticulation Gravity Sewer Mains	1980	75.4	150	Exclude	Pre 1989 asset	\$15,421	0.0%	\$0
Narromine	7100000086	Mains	Town Reticulation Gravity Sewer Mains	1980	63.6	150	Exclude	Pre 1989 asset	\$13,008	0.0%	\$0
Narromine	7200000595	Mains	Town Reticulation Gravity Sewer Mains	1980	113.0	150	Exclude	Pre 1989 asset	\$23,112	0.0%	\$0
Narromine	7200000596	Mains	Town Reticulation Gravity Sewer Mains	1980	82.5	150	Exclude	Pre 1989 asset	\$16,874	0.0%	\$0
Narromine	7200000597	Mains	Town Reticulation Gravity Sewer Mains	1980	84.4	150	Exclude	Pre 1989 asset	\$17,262	0.0%	\$0
Narromine	7200000599	Mains	Town Reticulation Gravity Sewer Mains	1980	72.0	150	Exclude	Pre 1989 asset	\$14,726	0.0%	\$0
Narromine	7200000600	Mains	Town Reticulation Gravity Sewer Mains	1980	26.1	150	Exclude	Pre 1989 asset	\$5,338	0.0%	\$0
Narromine	7200000602	Mains	Town Reticulation Gravity Sewer Mains	1980	56.3	150	Exclude	Pre 1989 asset	\$11,515	0.0%	\$0
Narromine	7200000604	Mains	Town Reticulation Gravity Sewer Mains	1980	12.8	150	Exclude	Pre 1989 asset	\$2,618	0.0%	\$0
Narromine	7200000631	Mains	Town Reticulation Gravity Sewer Mains	1980	27.8	150	Exclude	Pre 1989 asset	\$5,686	0.0%	\$0
Narromine	7200000655	Mains	Town Reticulation Gravity Sewer Mains	1980	2.5	150	Exclude	Pre 1989 asset	\$511	0.0%	\$0
Narromine Narromine	7200000632 7200000640	Mains Mains	Town Reticulation Gravity Sewer Mains Town Reticulation Gravity Sewer Mains	1980 1980	84.6 70.0	150 150	Exclude Exclude	Pre 1989 asset Pre 1989 asset	\$17,303 \$14,317	0.0% 0.0%	\$0 \$0
Narromine	7200000640	Mains		1980	74.2	150	Exclude	Pre 1989 asset	\$14,317 \$15.176	0.0%	\$0 \$0
Narromine Narromine	7200000648	Mains Mains	Town Reticulation Gravity Sewer Mains Town Reticulation Gravity Sewer Mains	1980	74.2 43.8	150	Exclude	Pre 1989 asset	\$15,176 \$8,958	0.0%	\$0 \$0
Narromine	7200000633	Mains	Town Reticulation Gravity Sewer Mains Town Reticulation Gravity Sewer Mains	1980	43.6 86.8	150	Exclude	Pre 1989 asset	\$17,753	0.0%	\$0 \$0
Narromine	7200000634	Mains	Town Reticulation Gravity Sewer Mains Town Reticulation Gravity Sewer Mains	1980	84.6	150	Exclude	Pre 1969 asset	\$17,753	0.0%	\$0 \$0
Narromine	7200000645	Mains	Town Reticulation Gravity Sewer Mains  Town Reticulation Gravity Sewer Mains	1980	51.6	150	Exclude	Pre 1989 asset	\$10.554	0.0%	\$0
Narromine	7200000636	Mains	Town Reticulation Gravity Sewer Mains	1980	73.7	150	Exclude	Pre 1989 asset	\$15,074	0.0%	\$0
Narromine	7200000656	Mains	Town Reticulation Gravity Sewer Mains	1980	75.7	150	Exclude	Pre 1989 asset	\$15,483	0.0%	\$0
Narromine	7200000637	Mains	Town Reticulation Gravity Sewer Mains	1980	58.7	150	Exclude	Pre 1989 asset	\$12,006	0.0%	\$0
Narromine	7200000638	Mains	Town Reticulation Gravity Sewer Mains	1980	47.7	150	Exclude	Pre 1989 asset	\$9,756	0.0%	\$0
Narromine	7200000647	Mains	Town Reticulation Gravity Sewer Mains	1980	14.2	150	Exclude	Pre 1989 asset	\$2,904	0.0%	\$0
Narromine	7200000641	Mains	Town Reticulation Gravity Sewer Mains	1980	65.7	150	Exclude	Pre 1989 asset	\$13,437	0.0%	\$0
Narromine	7200000642	Mains	Town Reticulation Gravity Sewer Mains	1980	31.8	150	Exclude	Pre 1989 asset	\$6,504	0.0%	\$0
Narromine	7200000644	Mains	Town Reticulation Gravity Sewer Mains	1980	37.2	150	Exclude	Pre 1989 asset	\$7,608	0.0%	\$0
Narromine	7200000645	Mains	Town Reticulation Gravity Sewer Mains	1980	32.0	150	Exclude	Pre 1989 asset	\$6,545	0.0%	\$0
Narromine	7200000646	Mains	Town Reticulation Gravity Sewer Mains	1980	22.8	150	Exclude	Pre 1989 asset	\$4,663	0.0%	\$0
Narromine	7100000087	Mains	Town Reticulation Gravity Sewer Mains	1980	26.0	150	Exclude	Pre 1989 asset	\$5,318	0.0%	\$0
Narromine	7100000088	Mains	Town Reticulation Gravity Sewer Mains	1980	86.9	150	Exclude	Pre 1989 asset	\$17,773	0.0%	\$0
Narromine	7100000089	Mains	Town Reticulation Gravity Sewer Mains	1980	133.5	150	Exclude	Pre 1989 asset	\$27,304	0.0%	\$0
Narromine	7100000090	Mains	Town Reticulation Gravity Sewer Mains	1980	22.6	150	Exclude	Pre 1989 asset	\$4,622	0.0%	\$0
Narromine	7100000091	Mains	Town Reticulation Gravity Sewer Mains	1980	73.8	150	Exclude	Pre 1989 asset	\$15,094	0.0%	\$0
Narromine	7200000649 7200000654	Mains	Town Reticulation Gravity Sewer Mains	1980 1980	69.0 62.0	150 150	Exclude Exclude	Pre 1989 asset Pre 1989 asset	\$14,112 \$12.681	0.0%	\$0 \$0
Narromine		Mains	Town Reticulation Gravity Sewer Mains								
Narromine Narromine	7200000650 7200000651	Mains Mains	Town Reticulation Gravity Sewer Mains	1980 1980	81.0 46.9	150 150	Exclude Exclude	Pre 1989 asset	\$16,567	0.0%	\$0 \$0
Narromine Narromine	7200000651 7200000652	Mains Mains	Town Reticulation Gravity Sewer Mains Town Reticulation Gravity Sewer Mains	1980 1980	46.9 49.6	150 150	Exclude Exclude	Pre 1989 asset Pre 1989 asset	\$9,592 \$10,145	0.0%	\$0 \$0
Narromine	7200000652	Mains Mains	Town Reticulation Gravity Sewer Mains Town Reticulation Gravity Sewer Mains	1980	49.6 72.4	150	Exclude	Pre 1989 asset Pre 1989 asset	\$10,145 \$14,808	0.0%	\$0 \$0
Narromine Narromine	7200000653	Mains Mains	Town Reticulation Gravity Sewer Mains Town Reticulation Gravity Sewer Mains	1980	72.4 88.9	150	Exclude	Pre 1989 asset	\$14,808 \$18,183	0.0%	\$0 \$0
Narromine	720000061	Mains	Town Reticulation Gravity Sewer Mains Town Reticulation Gravity Sewer Mains	1980	53.2	150	Exclude	Pre 1989 asset	\$10,881	0.0%	\$0 \$0
Narromine	7200000674	Mains	Town Reticulation Gravity Sewer Mains Town Reticulation Gravity Sewer Mains	1980	86.8	150	Exclude	Pre 1989 asset	\$10,001	0.0%	\$0 \$0
Narromine	7200000667	Mains	Town Reticulation Gravity Sewer Mains  Town Reticulation Gravity Sewer Mains	1980	78.8	150	Exclude	Pre 1989 asset	\$16,117	0.0%	\$0
. vaoniine	. 20000001	I maile	I Sam residuation Gravity Gener mains	.300		.50	LAGIGGE		¥10,117	0.070	90

<b>Exisiting Assets -</b>	Sewerage										
Asset Service Area(s)	Asset No.	Asset Type	Asset Details	Commissioning Date	Asset De	scription Dia (mm)	Inloude in DSP?	Justification	MEERA Value	Recoverable Proportion	Recoverable MEERA
Narromine	7200000663	Mains	Town Reticulation Gravity Sewer Mains	1980	75.8	150	Exclude	Pre 1989 asset	\$15,503	0.0%	\$0
Narromine	7200000664	Mains	Town Reticulation Gravity Sewer Mains	1980	79.8	150	Exclude	Pre 1989 asset	\$16,321	0.0%	\$0
Narromine	7200000672	Mains	Town Reticulation Gravity Sewer Mains	1980	31.2	150	Exclude	Pre 1989 asset	\$6,381	0.0%	\$0
Narromine	7200000673	Mains	Town Reticulation Gravity Sewer Mains	1980	30.9	150	Exclude	Pre 1989 asset	\$6,320	0.0%	\$0
Narromine	7200000665	Mains	Town Reticulation Gravity Sewer Mains	1980	50.5	150	Exclude	Pre 1989 asset	\$10,329	0.0%	\$0
Narromine	7200000668	Mains	Town Reticulation Gravity Sewer Mains	1980	81.4	150	Exclude	Pre 1989 asset	\$16,649	0.0%	\$0
Narromine	7200000708	Mains	Town Reticulation Gravity Sewer Mains	1980	91.5	150	Exclude	Pre 1989 asset	\$18,714	0.0%	\$0
Narromine	7200000669	Mains	Town Reticulation Gravity Sewer Mains	1980	33.3	150	Exclude	Pre 1989 asset	\$6,811	0.0%	\$0
Narromine	7200000670	Mains	Town Reticulation Gravity Sewer Mains	1980	70.0	150	Exclude	Pre 1989 asset	\$14,317	0.0%	\$0
Narromine	7200000671	Mains	Town Reticulation Gravity Sewer Mains	1980	13.9	150	Exclude	Pre 1989 asset	\$2,843	0.0%	\$0
Narromine	7200000675	Mains	Town Reticulation Gravity Sewer Mains	1980	88.4	150	Exclude	Pre 1989 asset	\$18,080	0.0%	\$0
Narromine	7200000684	Mains	Town Reticulation Gravity Sewer Mains	1980	54.3	150	Exclude	Pre 1989 asset	\$11,106	0.0%	\$0
Narromine Narromine	7200000693 7200000676	Mains Mains	Town Reticulation Gravity Sewer Mains	1980 1980	92.0 69.1	150 150	Exclude Exclude	Pre 1989 asset Pre 1989 asset	\$18,817 \$14,133	0.0%	\$0 \$0
Narromine	7200000676	Mains	Town Reticulation Gravity Sewer Mains Town Reticulation Gravity Sewer Mains	1980	22.9	150	Exclude	Pre 1989 asset	\$14,133 \$4,684	0.0%	\$0
Narromine	7200000677	Mains	Town Reticulation Gravity Sewer Mains Town Reticulation Gravity Sewer Mains	1980	25.9	150	Exclude	Pre 1969 asset	\$4,664 \$5,297	0.0%	\$0
Narromine	720000063	Mains	Town Reticulation Gravity Sewer Mains	1980	28.9	150	Exclude	Pre 1989 asset	\$5,297	0.0%	\$0
Narromine	7200000679	Mains	Town Reticulation Gravity Sewer Mains	1980	9.8	150	Exclude	Pre 1989 asset	\$2,004	0.0%	\$0
Narromine	7200000073	Mains	Town Reticulation Gravity Sewer Mains	1980	64.3	150	Exclude	Pre 1989 asset	\$13,151	0.0%	\$0
Narromine	7200000681	Mains	Town Reticulation Gravity Sewer Mains	1980	58.6	150	Exclude	Pre 1989 asset	\$11,985	0.0%	\$0
Narromine	7200000682	Mains	Town Reticulation Gravity Sewer Mains	1980	19.0	150	Exclude	Pre 1989 asset	\$3.886	0.0%	\$0
Narromine	7200000685	Mains	Town Reticulation Gravity Sewer Mains	1980	83.6	150	Exclude	Pre 1989 asset	\$17,099	0.0%	\$0
Narromine	7200000686	Mains	Town Reticulation Gravity Sewer Mains	1980	13.4	150	Exclude	Pre 1989 asset	\$2.741	0.0%	\$0
Narromine	7200000690	Mains	Town Reticulation Gravity Sewer Mains	1980	30.1	150	Exclude	Pre 1989 asset	\$6,156	0.0%	\$0
Narromine	7200000687	Mains	Town Reticulation Gravity Sewer Mains	1980	41.5	150	Exclude	Pre 1989 asset	\$8,488	0.0%	\$0
Narromine	7200000688	Mains	Town Reticulation Gravity Sewer Mains	1980	75.8	150	Exclude	Pre 1989 asset	\$15,503	0.0%	\$0
Narromine	7200000689	Mains	Town Reticulation Gravity Sewer Mains	1980	74.1	150	Exclude	Pre 1989 asset	\$15,156	0.0%	\$0
Narromine	7200000691	Mains	Town Reticulation Gravity Sewer Mains	1980	37.0	150	Exclude	Pre 1989 asset	\$7,568	0.0%	\$0
Narromine	7200000692	Mains	Town Reticulation Gravity Sewer Mains	1980	28.1	150	Exclude	Pre 1989 asset	\$5,747	0.0%	\$0
Narromine	7200000694	Mains	Town Reticulation Gravity Sewer Mains	1980	76.3	150	Exclude	Pre 1989 asset	\$15,605	0.0%	\$0
Narromine	7200000697	Mains	Town Reticulation Gravity Sewer Mains	1980	63.2	150	Exclude	Pre 1989 asset	\$12,926	0.0%	\$0
Narromine	7200000695	Mains	Town Reticulation Gravity Sewer Mains	1980	81.2	150	Exclude	Pre 1989 asset	\$16,608	0.0%	\$0
Narromine	7200000707	Mains	Town Reticulation Gravity Sewer Mains	1980	41.0	150	Exclude	Pre 1989 asset	\$8,386	0.0%	\$0
Narromine	7200000696	Mains	Town Reticulation Gravity Sewer Mains	1980	50.1	150	Exclude	Pre 1989 asset	\$10,247	0.0%	\$0
Narromine	7200000698	Mains	Town Reticulation Gravity Sewer Mains	1980	34.6	150	Exclude	Pre 1989 asset	\$7,077	0.0%	\$0
Narromine	7200000699	Mains	Town Reticulation Gravity Sewer Mains	1980	63.0	150	Exclude	Pre 1989 asset	\$12,885	0.0%	\$0
Narromine	7200000702	Mains	Town Reticulation Gravity Sewer Mains	1980	78.2	150	Exclude	Pre 1989 asset	\$15,994	0.0%	\$0
Narromine	7200000700	Mains	Town Reticulation Gravity Sewer Mains	1980	38.4	150	Exclude	Pre 1989 asset	\$7,854	0.0%	\$0
Narromine	7200000701	Mains	Town Reticulation Gravity Sewer Mains	1980	43.5	150	Exclude	Pre 1989 asset	\$8,897	0.0%	\$0
Narromine	7200000703	Mains	Town Reticulation Gravity Sewer Mains	1980	62.9	150	Exclude	Pre 1989 asset	\$12,865	0.0%	\$0
Narromine	7200000705	Mains	Town Reticulation Gravity Sewer Mains	1980	40.0	150	Exclude	Pre 1989 asset	\$8,181	0.0%	\$0
Narromine	7200000704	Mains	Town Reticulation Gravity Sewer Mains	1980	22.1	150	Exclude	Pre 1989 asset	\$4,520	0.0%	\$0
Narromine	7200000706	Mains	Town Reticulation Gravity Sewer Mains	1980	17.6	150	Exclude	Pre 1989 asset	\$3,600	0.0%	\$0
Narromine	7200000524	Mains	Town Reticulation Gravity Sewer Mains	1980	71.5	150	Exclude	Pre 1989 asset	\$14,624	0.0%	\$0
Narromine	7200000525	Mains	Town Reticulation Gravity Sewer Mains	1980	60.3	150	Exclude	Pre 1989 asset	\$12,333	0.0%	\$0
Narromine	7200000536	Mains	Town Reticulation Gravity Sewer Mains	1980	25.7	150	Exclude	Pre 1989 asset	\$5,256	0.0%	\$0
Narromine	7200000526	Mains	Town Reticulation Gravity Sewer Mains	1980	85.0	150	Exclude	Pre 1989 asset	\$17,385	0.0%	\$0
Narromine	7200000537	Mains	Town Reticulation Gravity Sewer Mains	1980	21.1	150	Exclude	Pre 1989 asset	\$4,316	0.0%	\$0
Narromine	7200000527	Mains	Town Reticulation Gravity Sewer Mains	1980	77.5	150	Exclude	Pre 1989 asset	\$15,851	0.0%	\$0
Narromine	7200000528	Mains	Town Reticulation Gravity Sewer Mains	1980	45.2	150	Exclude	Pre 1989 asset	\$9,245	0.0%	\$0
Narromine	7200000535	Mains	Town Reticulation Gravity Sewer Mains	1980	28.6	150	Exclude	Pre 1989 asset	\$5,850	0.0%	\$0
Narromine	7200000657	Mains	Town Reticulation Gravity Sewer Mains	1980	63.8	150	Exclude	Pre 1989 asset	\$13,049	0.0%	\$0
Narromine	7200000658	Mains	Town Reticulation Gravity Sewer Mains	1980	44.1	150	Exclude	Pre 1989 asset	\$9,020	0.0%	\$0
Narromine	7200000659	Mains	Town Reticulation Gravity Sewer Mains	1980	70.4	150	Exclude	Pre 1989 asset	\$14,399	0.0%	\$0
Narromine	7100000383	Mains	Town Reticulation Gravity Sewer Mains	1980	65.5	150	Exclude	Pre 1989 asset	\$13,403	0.0%	\$0
Narromine	7100000384	Mains	Town Reticulation Gravity Sewer Mains	1980	23.8	150	Exclude	Pre 1989 asset	\$4,862	0.0%	\$0
Narromine	7100000385	Mains	Town Reticulation Gravity Sewer Mains	1980	77.9	150	Exclude	Pre 1989 asset	\$15,929	0.0%	\$0
Narromine	7100000386	Mains	Town Reticulation Gravity Sewer Mains	1980	78.9	150	Exclude	Pre 1989 asset	\$16,145	0.0%	\$0
Narromine	7100000387	Mains	Town Reticulation Gravity Sewer Mains	1980	87.8	150	Exclude	Pre 1989 asset	\$10,033	0.0%	\$0
Narromine	7100000388	Mains	Town Reticulation Gravity Sewer Mains	1980	57.3	150	Exclude	Pre 1989 asset	\$11,719	0.0%	\$0
Narromine	7100000389	Mains	Town Reticulation Gravity Sewer Mains	1980	50.6	150	Exclude	Pre 1989 asset	\$10,349	0.0%	\$0
Narromine	7100000390	Mains	Town Reticulation Gravity Sewer Mains	1980	88.1	150	Exclude	Pre 1989 asset	\$18,015	0.0%	\$0
Narromine	7100000391	Mains	Town Reticulation Gravity Sewer Mains	1980	80.8	150	Exclude	Pre 1989 asset	\$9,232	0.0%	\$0
Narromine	7100000392	Mains	Town Reticulation Gravity Sewer Mains	1980 1980	38.7	150	Exclude	Pre 1989 asset	\$4,425		\$0
Narromine	7100000393	Mains	Town Reticulation Gravity Sewer Mains	1980 1980	14.3	150	Exclude	Pre 1989 asset	\$1,638	0.0%	\$0 \$0
Narromine	7200000539 7200000540	Mains	Town Reticulation Gravity Sewer Mains Town Reticulation Gravity Sewer Mains	1980 1980	79.4 56.7	150 150	Exclude Exclude	Pre 1989 asset Pre 1989 asset	\$16,240 \$11,597	0.0% 0.0%	\$0 \$0
Narromine		Mains			56.7 36.5	150 150					\$0 \$0
Narromine Narromine	7200000544	Mains Mains	Town Reticulation Gravity Sewer Mains	1980			Exclude Exclude	Pre 1989 asset	\$7,465	0.0%	
Narromine Narromine	7200000541 7200000545	Mains Mains	Town Reticulation Gravity Sewer Mains Town Reticulation Gravity Sewer Mains	1980 1980	82.6 19.8	150 150	Exclude Exclude	Pre 1989 asset Pre 1989 asset	\$16,894 \$4,050	0.0%	\$0 \$0
Narromine Narromine	7200000545 7200000542	Mains Mains	Town Reticulation Gravity Sewer Mains Town Reticulation Gravity Sewer Mains	1980 1980	19.8 40.3	150 150	Exclude Exclude	Pre 1989 asset Pre 1989 asset	\$4,050 \$8,242	0.0%	\$0 \$0
				1980 1980							\$0 \$0
Narromine	7200000543 7200000559	Mains Mains	Town Reticulation Gravity Sewer Mains Town Reticulation Gravity Sewer Mains	1980 1980	40.3 58.5	150 150	Exclude	Pre 1989 asset Pre 1989 asset	\$8,242 \$11,965	0.0% 0.0%	\$0 \$0
Narromine							Exclude				
Narromine Narromine	7200000560	Mains Mains	Town Reticulation Gravity Sewer Mains	1980 1980	84.7	150	Exclude	Pre 1989 asset	\$17,324	0.0%	\$0 \$0
	7200000561 7200000564		Town Reticulation Gravity Sewer Mains Town Reticulation Gravity Sewer Mains	1980 1980	85.8 21.5	150 150	Exclude Exclude	Pre 1989 asset Pre 1989 asset	\$17,549 \$4.397	0.0%	\$0 \$0
Narromine Narromine	7200000564 7200000567	Mains Mains	Town Reticulation Gravity Sewer Mains Town Reticulation Gravity Sewer Mains	1980 1980	21.5 80.3	150 150	Exclude Exclude	Pre 1989 asset Pre 1989 asset	\$4,397 \$16.424	0.0%	\$0 \$0
Narromine Narromine	7200000567	Mains Mains	Town Reticulation Gravity Sewer Mains Town Reticulation Gravity Sewer Mains	1980	22.0	150	Exclude	Pre 1989 asset Pre 1989 asset	\$16,424 \$4.500	0.0%	\$0 \$0
Narromine	/200000558	Mains	I own Reticulation Gravity Sewer Mains	1980	22.0	150	Exclude	Pre 1989 asset	\$4,500	0.0%	\$U

Exisiting Assets -	Sewerage										
Asset Service Area(s)	Asset No.	Asset Type	Asset Details	Commissioning	Asset De		Inlcude in	Justification	MEERA Value	Recoverable Proportion	Recoverable MEERA
1.		,		Date	Length (m)	Dia (mm)	DSP?				
Narromine Narromine	7200000562 7200000563	Mains Mains	Town Reticulation Gravity Sewer Mains Town Reticulation Gravity Sewer Mains	1980 1980	83.5 19.3	150 150	Exclude Exclude	Pre 1989 asset Pre 1989 asset	\$17,078 \$3,947	0.0%	\$0 \$0
				1980 1980					V = 1 = · ·		**
Narromine	7200000565	Mains	Town Reticulation Gravity Sewer Mains		48.3	150	Exclude	Pre 1989 asset	\$9,879	0.0%	\$0
Narromine	7200000566	Mains	Town Reticulation Gravity Sewer Mains	1980	32.0	150	Exclude	Pre 1989 asset	\$6,545	0.0%	\$0
Narromine	7200000530	Mains	Town Reticulation Gravity Sewer Mains	1980	38.7	150	Exclude	Pre 1989 asset	\$7,915	0.0%	\$0
Narromine	7200000569	Mains	Town Reticulation Gravity Sewer Mains	1980	48.4	150	Exclude	Pre 1989 asset	\$9,899	0.0%	\$0
Narromine	7200000570	Mains	Town Reticulation Gravity Sewer Mains	1980	35.4	150	Exclude	Pre 1989 asset	\$7,240	0.0%	\$0
Narromine	7200000639	Mains	Town Reticulation Gravity Sewer Mains	1980	4.0	150	Exclude	Pre 1989 asset	\$818	0.0%	\$0
Narromine	7200000666	Mains	Town Reticulation Gravity Sewer Mains	1980	1.2	150	Exclude	Pre 1989 asset	\$245	0.0%	\$0
Narromine	7200000529	Mains	Town Reticulation Gravity Sewer Mains	1980	31.5	150	Exclude	Pre 1989 asset	\$6,443	0.0%	\$0
Narromine	7200000573	Mains	Town Reticulation Gravity Sewer Mains	1980	49.9	150	Exclude	Pre 1989 asset	\$10,206	0.0%	\$0
Narromine	7200000581	Mains	Town Reticulation Gravity Sewer Mains	1980	66.5	150	Exclude	Pre 1989 asset	\$13,601	0.0%	\$0
Narromine	7200000531	Mains	Town Reticulation Gravity Sewer Mains	1980	26.8	150	Exclude	Pre 1989 asset	\$5,481	0.0%	\$0
Narromine	7200000584	Mains	Town Reticulation Gravity Sewer Mains	1980	78.3	150	Exclude	Pre 1989 asset	\$16,015	0.0%	\$0
Narromine	7200000587	Mains	Town Reticulation Gravity Sewer Mains	1980	89.6	150	Exclude	Pre 1989 asset	\$18,326	0.0%	\$0
Narromine	7200000590	Mains	Town Reticulation Gravity Sewer Mains	1980	79.7	150	Exclude	Pre 1989 asset	\$16,301	0.0%	\$0
Narromine	7200000582	Mains	Town Reticulation Gravity Sewer Mains	1980	87.8	150	Exclude	Pre 1989 asset	\$17,958	0.0%	\$0
Narromine	7200000532	Mains	Town Reticulation Gravity Sewer Mains	1980	29.6	150	Exclude	Pre 1989 asset	\$6,054	0.0%	\$0
Narromine	7200000583	Mains	Town Reticulation Gravity Sewer Mains	1980	65.5	150	Exclude	Pre 1989 asset	\$13,397	0.0%	\$0
Narromine	7200000585	Mains	Town Reticulation Gravity Sewer Mains	1980	42.6	150	Exclude	Pre 1989 asset	\$8,713	0.0%	\$0
Narromine	7200000586	Mains	Town Reticulation Gravity Sewer Mains	1980	67.5	150	Exclude	Pre 1989 asset	\$13,806	0.0%	\$0
Narromine	7200000588	Mains	Town Reticulation Gravity Sewer Mains	1980	79.2	150	Exclude	Pre 1989 asset	\$16,199	0.0%	\$0
Narromine	7200000589	Mains	Town Reticulation Gravity Sewer Mains	1980	25.7	150	Exclude	Pre 1989 asset	\$5,256	0.0%	\$0
Narromine	7200000591	Mains	Town Reticulation Gravity Sewer Mains	1980	60.9	150	Exclude	Pre 1989 asset	\$12,456	0.0%	\$0
Narromine	7200000591	Mains	Town Reticulation Gravity Sewer Mains Town Reticulation Gravity Sewer Mains	1980	75.0	150	Exclude	Pre 1989 asset	\$12,456 \$15,340	0.0%	\$0
Narromine	7200000592	Mains	Town Reticulation Gravity Sewer Mains Town Reticulation Gravity Sewer Mains	1980	26.3	150	Exclude	Pre 1969 asset	\$5,340	0.0%	\$0 \$0
Narromine Narromine	7200000593	Mains Mains	Town Reticulation Gravity Sewer Mains Town Reticulation Gravity Sewer Mains	1980	26.3 46.9	150	Exclude	Pre 1989 asset Pre 1989 asset	\$5,379 \$9,592	0.0%	\$0 \$0
Narromine	7200000598	Mains	Town Reticulation Gravity Sewer Mains	1980 1980	50.8	150 150	Exclude	Pre 1989 asset	\$10,390	0.0%	\$0 \$0
Narromine	7200000601	Mains	Town Reticulation Gravity Sewer Mains		70.8		Exclude	Pre 1989 asset	\$14,481	0.0%	
Narromine	7200000603	Mains	Town Reticulation Gravity Sewer Mains	1980	82.4	150	Exclude	Pre 1989 asset	\$16,853	0.0%	\$0
Narromine	7200000605	Mains	Town Reticulation Gravity Sewer Mains	1980	71.7	150	Exclude	Pre 1989 asset	\$14,665	0.0%	\$0
Narromine	7200000626	Mains	Town Reticulation Gravity Sewer Mains	1980	28.7	150	Exclude	Pre 1989 asset	\$5,870	0.0%	\$0
Narromine	7200000627	Mains	Town Reticulation Gravity Sewer Mains	1980	55.5	150	Exclude	Pre 1989 asset	\$11,351	0.0%	\$0
Narromine	7200000628	Mains	Town Reticulation Gravity Sewer Mains	1980	40.6	150	Exclude	Pre 1989 asset	\$8,304	0.0%	\$0
Narromine	7200000629	Mains	Town Reticulation Gravity Sewer Mains	1980	79.0	150	Exclude	Pre 1989 asset	\$16,158	0.0%	\$0
Narromine	7200000546	Mains	Town Reticulation Gravity Sewer Mains	1980	5.9	225	Exclude	Pre 1989 asset	\$1,484	0.0%	\$0
Narromine	7200000547	Mains	Town Reticulation Gravity Sewer Mains	1980	76.3	225	Exclude	Pre 1989 asset	\$19,191	0.0%	\$0
Narromine	7200000548	Mains	Town Reticulation Gravity Sewer Mains	1980	34.5	225	Exclude	Pre 1989 asset	\$8,677	0.0%	\$0
Narromine	7200000549	Mains	Town Reticulation Gravity Sewer Mains	1980	87.5	225	Exclude	Pre 1989 asset	\$22,008	0.0%	\$0
Narromine	7200000550	Mains	Town Reticulation Gravity Sewer Mains	1980	38.7	225	Exclude	Pre 1989 asset	\$9,734	0.0%	\$0
Narromine	7200000551	Mains	Town Reticulation Gravity Sewer Mains	1980	80.1	225	Exclude	Pre 1989 asset	\$20,147	0.0%	\$0
Narromine	7200000552	Mains	Town Reticulation Gravity Sewer Mains	1980	62.5	225	Exclude	Pre 1989 asset	\$15,720	0.0%	\$0
Narromine	7200000553	Mains	Town Reticulation Gravity Sewer Mains	1980	88.2	225	Exclude	Pre 1989 asset	\$22,184	0.0%	\$0
Narromine	7200000554	Mains	Town Reticulation Gravity Sewer Mains	1980	108.8	225	Exclude	Pre 1989 asset	\$27,365	0.0%	\$0
Narromine	7200000555	Mains	Town Reticulation Gravity Sewer Mains	1980	80.2	225	Exclude	Pre 1989 asset	\$20,172	0.0%	\$0
Narromine	7200000556	Mains	Town Reticulation Gravity Sewer Mains	1980	45.2	225	Exclude	Pre 1989 asset	\$11.369	0.0%	\$0
Narromine	7200000557	Mains	Town Reticulation Gravity Sewer Mains	1980	30.7	225	Exclude	Pre 1989 asset	\$7,722	0.0%	\$0
Narromine	7200000537	Mains	Town Reticulation Rising Sewer Main 1	1980	1199.4	225	Exclude	Pre 1989 asset	\$183,076	0.0%	\$0
Narromine	7200000594	Mains	Town Reticulation Gravity Sewer Main 1	1980	4.8	225	Exclude	Pre 1969 asset	\$103,076	0.0%	\$0 \$0
Narromine	7200000606	Mains	Town Reticulation Gravity Sewer Mains Town Reticulation Gravity Sewer Mains	1980	5.7	225	Exclude	Pre 1969 asset	\$1,207	0.0%	\$0 \$0
											• •
Narromine	7200000608	Mains	Town Reticulation Gravity Sewer Mains	1980	44.8	225	Exclude	Pre 1989 asset	\$11,268	0.0%	\$0
Narromine	7200000609	Mains	Town Reticulation Gravity Sewer Mains	1980	82.6	225	Exclude	Pre 1989 asset	\$20,776	0.0%	\$0
Narromine	7200000610	Mains	Town Reticulation Gravity Sewer Mains	1980	53.5	225	Exclude	Pre 1989 asset	\$13,456	0.0%	\$0
Narromine	7200000611	Mains	Town Reticulation Gravity Sewer Mains	1980	83.4	225	Exclude	Pre 1989 asset	\$20,977	0.0%	\$0
Narromine	7200000612	Mains	Town Reticulation Gravity Sewer Mains	1980	52.9	225	Exclude	Pre 1989 asset	\$13,305	0.0%	\$0
Narromine	7200000613	Mains	Town Reticulation Gravity Sewer Mains	1980	84.8	225	Exclude	Pre 1989 asset	\$21,329	0.0%	\$0
Narromine	7200000614	Mains	Town Reticulation Gravity Sewer Mains	1980	56.6	225	Exclude	Pre 1989 asset	\$14,236	0.0%	\$0
Narromine	7200000615	Mains	Town Reticulation Gravity Sewer Mains	1980	100.4	225	Exclude	Pre 1989 asset	\$25,253	0.0%	\$0
Narromine	7200000616	Mains	Town Reticulation Gravity Sewer Mains	1980	113.0	225	Exclude	Pre 1989 asset	\$28,422	0.0%	\$0
Narromine	7200000617	Mains	Town Reticulation Gravity Sewer Mains	1980	84.2	225	Exclude	Pre 1989 asset	\$21,178	0.0%	\$0
Narromine	7200000618	Mains	Town Reticulation Gravity Sewer Mains	1980	56.7	225	Exclude	Pre 1989 asset	\$14,261	0.0%	\$0
Narromine	7200000619	Mains	Town Reticulation Gravity Sewer Mains	1980	86.3	225	Exclude	Pre 1989 asset	\$21,706	0.0%	\$0
Narromine	7200000620	Mains	Town Reticulation Gravity Sewer Mains	1980	38.0	225	Exclude	Pre 1989 asset	\$9,558	0.0%	\$0
Narromine	7200000621	Mains	Town Reticulation Gravity Sewer Mains	1980	48.2	225	Exclude	Pre 1989 asset	\$12,123	0.0%	\$0
Narromine	7200000622	Mains	Town Reticulation Gravity Sewer Mains	1980	62.3	225	Exclude	Pre 1989 asset	\$15,670	0.0%	\$0
Narromine	7200000623	Mains	Town Reticulation Gravity Sewer Mains	1980	84.3	225	Exclude	Pre 1989 asset	\$21,203	0.0%	\$0
Narromine	7200000623	Mains	Town Reticulation Gravity Sewer Mains	1980	52.7	225	Exclude	Pre 1989 asset	\$13.255	0.0%	\$0
Narromine	7200000513	Mains	Town Reticulation Gravity Sewer Mains	1980	53.8	300	Exclude	Pre 1989 asset	\$18,910	0.0%	\$0
Narromine	7200000513	Mains	Town Reticulation Gravity Sewer Mains Town Reticulation Gravity Sewer Mains	1980	4.3	300	Exclude	Pre 1989 asset	\$10,910	0.0%	\$0 \$0
Narromine	7200000574	Mains	Town Reticulation Gravity Sewer Mains Town Reticulation Gravity Sewer Mains	1980	4.3 85.0	300	Exclude	Pre 1989 asset	\$1,511	0.0%	\$0 \$0
Narromine Narromine	7200000514	Mains	Town Reticulation Gravity Sewer Mains Town Reticulation Gravity Sewer Mains	1980	54.0	300	Exclude	Pre 1989 asset Pre 1989 asset	\$29,876 \$18,980	0.0%	\$0 \$0
				1980	54.0 86.9	300					\$0 \$0
Narromine	7200000516	Mains	Town Reticulation Gravity Sewer Mains	1980 1980			Exclude	Pre 1989 asset	\$30,544	0.0%	Ψ0
Narromine	7200000517	Mains	Town Reticulation Gravity Sewer Mains		111.0	300	Exclude	Pre 1989 asset	\$39,014	0.0%	\$0
Narromine	7200000575	Mains	Town Reticulation Gravity Sewer Mains	1980	80.7	300	Exclude	Pre 1989 asset	\$28,364	0.0%	\$0
Narromine	7200000576	Mains	Town Reticulation Gravity Sewer Mains	1980	83.1	300	Exclude	Pre 1989 asset	\$29,208	0.0%	\$0
Narromine	7200000577	Mains	Town Reticulation Gravity Sewer Mains	1980	107.9	300	Exclude	Pre 1989 asset	\$37,925	0.0%	\$0
Narromine	7200000578	Mains	Town Reticulation Gravity Sewer Mains	1980	121.0	300	Exclude	Pre 1989 asset	\$42,529	0.0%	\$0
Narromine	7200000579	Mains	Town Reticulation Gravity Sewer Mains	1980	113.2	300	Exclude	Pre 1989 asset	\$39,788	0.0%	\$0

Asset Service Area(s)	Sewerage Asset No.	Asset Type	Asset Details	Commissioning	Asset De	scription	Inlcude in	Justification	MEERA Value	Recoverable Proportion	Recoverable MEERA
ASSet Service Area(S)		"		Date	Length (m)	Dia (mm)	DSP?				
Narromine	7200000580	Mains	Town Reticulation Gravity Sewer Mains	1980	111.8	300	Exclude	Pre 1989 asset	\$39,295	0.0%	\$0
Narromine	7100000224	Mains	Town Reticulation Gravity Sewer Mains	1986	45.3	150	Exclude	Pre 1989 asset	\$9,265	0.0%	\$0
Narromine	7100000275	Mains	Town Reticulation Gravity Sewer Mains	1986	90.1	150	Exclude	Pre 1989 asset	\$18,428	0.0%	\$0
Narromine	7100000276	Mains	Town Reticulation Gravity Sewer Mains	1986	102.6	150	Exclude	Pre 1989 asset	\$20,985	0.0%	\$0
Narromine	7100000277	Mains	Town Reticulation Gravity Sewer Mains	1986	102.0	150	Exclude	Pre 1989 asset	\$20,862	0.0%	\$0
Narromine	7100000278	Mains	Town Reticulation Gravity Sewer Mains	1986	103.8	150	Exclude	Pre 1989 asset	\$11,864	0.0%	\$0
Narromine	7100000279	Mains	Town Reticulation Gravity Sewer Mains	1986	102.4	150	Exclude	Pre 1989 asset	\$11,704	0.0%	\$0
Narromine	7100000098	Mains	Town Reticulation Gravity Sewer Mains	1986	71.3	150	Exclude	Pre 1989 asset	\$23,379	0.0%	\$0
Narromine	7100000099	Mains	Town Reticulation Gravity Sewer Mains	1986	62.6	150	Exclude	Pre 1989 asset	\$12,793	0.0%	\$0
Narromine	7100000100	Mains	Town Reticulation Gravity Sewer Mains	1986	50.9	150	Exclude	Pre 1989 asset	\$10,400	0.0%	\$0
Narromine	7100000101	Mains	Town Reticulation Gravity Sewer Mains	1986	72.8	150	Exclude	Pre 1989 asset	\$14,890	0.0%	\$0
Narromine	7100000102	Mains	Town Reticulation Gravity Sewer Mains	1986	73.0	150	Exclude	Pre 1989 asset	\$14,931	0.0%	\$0
Narromine	7100000103	Mains	Town Reticulation Gravity Sewer Mains	1986	48.3	150	Exclude	Pre 1989 asset	\$9,879	0.0%	\$0
Narromine	7100000104	Mains	Town Reticulation Gravity Sewer Mains	1986	47.0	150	Exclude	Pre 1989 asset	\$5,372	0.0%	\$0
Narromine	7100000291	Mains	Town Reticulation Gravity Sewer Mains	1986	22.0	150	Exclude	Pre 1989 asset	\$2,515	0.0%	\$0
Narromine	7100000292	Mains	Town Reticulation Gravity Sewer Mains	1986	58.0	150	Exclude	Pre 1989 asset	\$6,629	0.0%	\$0
Narromine	7100000293	Mains	Town Reticulation Gravity Sewer Mains	1986	42.0	150	Exclude	Pre 1989 asset	\$4,801	0.0%	\$0
Narromine	7100000494	Mains	Town Reticulation Gravity Sewer Mains	1989	39.0	150	Exclude	Reticulation Asset	\$4,458	0.0%	\$0
Narromine	7100000499	Mains	Town Reticulation Gravity Sewer Mains	1989	40.8	150	Exclude	Reticulation Asset	\$8,345	0.0%	\$0
Narromine	7100000495	Mains	Town Reticulation Gravity Sewer Mains	1989	62.0	150	Exclude	Reticulation Asset	\$12,681	0.0%	\$0
Narromine	7100000493	Mains	Town Reticulation Gravity Sewer Mains	1989	35.2	150	Exclude	Reticulation Asset	\$4,023	0.0%	\$0
Narromine	7100000500	Mains	Town Reticulation Gravity Sewer Mains	1989	29.9	150	Exclude	Reticulation Asset	\$6,117	0.0%	\$0
Narromine	7100000501	Mains	Town Reticulation Gravity Sewer Mains	1989	88.0	150	Exclude	Reticulation Asset	\$10,058	0.0%	\$0
Narromine	7100000502	Mains	Town Reticulation Gravity Sewer Mains Town Reticulation Gravity Sewer Mains	1989	6.7	150	Exclude	Reticulation Asset	\$10,056	0.0%	\$0
		Mains	Town Reticulation Gravity Sewer Mains Town Reticulation Gravity Sewer Mains	1989	40.8	150	Exclude	Reticulation Asset	\$4.658	0.0%	\$0
Narromine	7100000319								. ,		
Narromine	7100000320	Mains	Town Reticulation Gravity Sewer Mains	1989	27.0	150	Exclude	Reticulation Asset	\$3,086	0.0%	\$0
Narromine	7100000321	Mains	Town Reticulation Gravity Sewer Mains	1989	35.8	150	Exclude	Reticulation Asset	\$4,092	0.0%	\$0
Narromine	7100000322	Mains	Town Reticulation Gravity Sewer Mains	1989	25.1	150	Exclude	Reticulation Asset	\$2,869	0.0%	\$0
Narromine	7100000323	Mains	Town Reticulation Gravity Sewer Mains	1989	83.4	150	Exclude	Reticulation Asset	\$9,529	0.0%	\$0
Narromine	7100000324	Mains	Town Reticulation Gravity Sewer Mains	1989	91.0	150	Exclude	Reticulation Asset	\$10,401	0.0%	\$0
Narromine	7100000325	Mains	Town Reticulation Gravity Sewer Mains	1989	40.8	150	Exclude	Reticulation Asset	\$4,663	0.0%	\$0
Narromine	7100000326	Mains	Town Reticulation Gravity Sewer Mains	1989	33.0	150	Exclude	Reticulation Asset	\$3,772	0.0%	\$0
Narromine	7100000327	Mains	Town Reticulation Gravity Sewer Mains	1989	33.0	150	Exclude	Reticulation Asset	\$3,772	0.0%	\$0
Narromine	7100000328	Mains	Town Reticulation Gravity Sewer Mains	1989	32.6	150	Exclude	Reticulation Asset	\$3,726	0.0%	\$0
Narromine	7100000329	Mains	Town Reticulation Gravity Sewer Mains	1989	25.3	150	Exclude	Reticulation Asset	\$2,886	0.0%	\$0
Narromine	7100000411	Mains	Town Reticulation Gravity Sewer Mains	1989	54.5	150	Exclude	Reticulation Asset	\$11,147	0.0%	\$0
Narromine	7100000412	Mains	Town Reticulation Gravity Sewer Mains	1989	69.0	150	Exclude	Reticulation Asset	\$14,112	0.0%	\$0
Narromine	7100000413	Mains	Town Reticulation Gravity Sewer Mains	1989	35.8	150	Exclude	Reticulation Asset	\$7,322	0.0%	\$0
Narromine	7100000414	Mains	Town Reticulation Gravity Sewer Mains	1989	49.5	150	Exclude	Reticulation Asset	\$10,124	0.0%	\$0
Narromine	7100000415	Mains	Town Reticulation Gravity Sewer Mains	1989	32.4	150	Exclude	Reticulation Asset	\$6,627	0.0%	\$0
Narromine	7100000416	Mains	Town Reticulation Gravity Sewer Mains	1989	54.0	150	Exclude	Reticulation Asset	\$11,045	0.0%	\$0
Narromine	7100000504	Mains	Town Reticulation Gravity Sewer Mains	1989	2.2	150	Exclude	Reticulation Asset	\$450	0.0%	\$0
Narromine	7100000105	Mains	Town Reticulation Gravity Sewer Mains	1989	44.0	150	Exclude	Reticulation Asset	\$8,999	0.0%	\$0
Narromine	7100000511	Mains	Town Reticulation Rising Sewer Main 7	1993	44.5	150	Exclude	Reticulation Asset	\$4.806	0.0%	\$0
Narromine	7100000397	Mains	Town Reticulation Gravity Sewer Mains	1996	91.4	150	Exclude	Reticulation Asset	\$18.690	0.0%	\$0
Narromine	7100000397	Mains	Town Reticulation Gravity Sewer Mains	1996	74.0	150	Exclude	Reticulation Asset	\$15,133	0.0%	\$0
Narromine	7100000399	Mains	Town Reticulation Gravity Sewer Mains	1996	80.0	150	Exclude	Reticulation Asset	\$9,146	0.0%	\$0
Narromine	7100000399	Mains	Town Reticulation Gravity Sewer Mains	1996	25.4	150	Exclude	Reticulation Asset	\$2,903	0.0%	\$0
Narromine	7100000400	Mains	Town Reticulation Gravity Sewer Mains  Town Reticulation Gravity Sewer Mains	1996	30.4	150	Exclude	Reticulation Asset	\$3,475	0.0%	\$0
Narromine		Mains		1996	75.5	200	Include	Trunk Asset. Post 1989	\$17.096	7.2%	\$1,234
Narromine Narromine	7100000506		Town Reticulation Gravity Sewer Mains	1996	75.5 42.0	200 150		,	. ,	0.0%	
	7100000407	Mains	Town Reticulation Gravity Sewer Mains				Exclude	Reticulation Asset	\$8,590		\$0 *0
Narromine	7100000408	Mains	Town Reticulation Gravity Sewer Mains	1998	52.3	150	Exclude	Reticulation Asset	\$10,697	0.0%	\$0
Narromine	7100000409	Mains	Town Reticulation Gravity Sewer Mains	1998	52.2	150	Exclude	Reticulation Asset	\$5,966	0.0%	\$0
Narromine	7100000410	Mains	Town Reticulation Gravity Sewer Mains	1998	88.0	150	Exclude	Reticulation Asset	\$17,998	0.0%	\$0
Narromine	7100000507	Mains	Town Reticulation Gravity Sewer Mains	1998	72.5	200	Include	Trunk Asset, Post 1989	\$8,352	7.2%	\$603
Narromine	7100000509	Mains	Town Reticulation Gravity Sewer Mains	1998	56.0	200	Include	Trunk Asset, Post 1989	\$12,681	7.2%	\$915
Narromine	7100000510	Mains	Town Reticulation Gravity Sewer Mains	1998	45.0	200	Include	Trunk Asset, Post 1989	\$5,184	7.2%	\$374
Narromine	7100000508	Mains	Town Reticulation Gravity Sewer Mains	1998	20.5	200	Include	Trunk Asset, Post 1989	\$4,642	7.2%	\$335

# 16 Future Capital Works Program



Future Water Supply Assets Capital Works 10 year plan 18-19.3.xlsx, provided by NSC

				CATEGORY								
			New Asset	Renewal	Improved			Cost	Include in		Recoverable	Recoverable
Asset Service Area(s)	Asset Purpose	Asset Type			LOS	Year		Estimate	DSP	Justification	Proportion	Cost
Narromine	Sypark water connection to mains only	Watermain	100%	0%	0%	2019/20		\$ 10,000	Include	New works within 10 years	7.2%	\$722
Narromine	Hanger Development water connection	Watermain	100%	0%	0%	2019/20	2020	\$ 12,000	Include	New works within 10 years	7.2%	\$866
Narromine	Dappo Rd Development water connection	Watermain	100%	0%	0%	2020/21	2021	\$ 12,000	Include	New works within 10 years	7.2%	\$866
Narromine	Backflow Prevention Devices	Backflow	0%	0%	100%	2020/21	2021	\$ 33,114	Exclude	Asset is for improved LOS	0.0%	\$0
Narromine	Backflow Prevention Devices	Backflow	0%	0%	100%	2022/23	2023	\$ 34,791	Exclude	Asset is for improved LOS	0.0%	\$0
Narromine	Duffy St Reservoir Rehabilitation	Reservoir	0%	100%	0%	2019/20	2020	\$ 750,000	Include	Renewal, existing asset older than 30 years	7.2%	\$54,127
Narromine	Minor Capital Works	Undefined	0%	0%	100%	2019/20	2020	\$ 16,153	Exclude	Reticulation	0.0%	\$0
Narromine	Minor Capital Works	Undefined	0%	0%	100%	2020/21	2021	\$ 16,557	Exclude	Reticulation	0.0%	\$0
Narromine	Minor Capital Works	Undefined	100%	0%	0%	2021/22	2022	\$ 16,971	Exclude	Reticulation	7.2%	\$0
Narromine	Minor Capital Works	Undefined	0%	0%	100%	2022/23	2023	\$ 17,395	Exclude	Reticulation	0.0%	\$0
Narromine	Valve Replacement	Valve	0%	100%	0%	2019/20	2020	\$ 16,153	Exclude	Reticulation	7.2%	\$0
Narromine	Valve Replacement	Valve	0%	100%	0%	2020/21	2021	\$ 16,557	Exclude	Reticulation	7.2%	\$0
Narromine	Valve Replacement	Valve	0%	100%	0%	2021/22	2022	\$ 16,971	Exclude	Reticulation	7.2%	\$0
Narromine	Valve Replacement	Valve	0%	100%	0%	2022/23	2023	\$ 17,395	Exclude	Reticulation	7.2%	\$0
Narromine	Water mains replacement/ rehabilitation	Watermain (renewal)	0%	100%	0%	2019/20	2020	\$ 150,765	Exclude	Reticulation	7.2%	\$0
Narromine	Water mains replacement/ rehabilitation	Watermain (renewal)	0%	100%	0%	2020/21	2021	\$ 154,534	Exclude	Reticulation	7.2%	\$0
Narromine	Water mains replacement/ rehabilitation	Watermain (renewal)	0%	100%	0%	2021/22	2022	\$ 158,397	Exclude	Reticulation	7.2%	\$0
Narromine	Water mains replacement/ rehabilitation	Watermain (renewal)	0%	100%	0%	2022/23	2023	\$ 162,357	Exclude	Reticulation	7.2%	\$0
Narromine	Pumps replacement/ rehabilitation	Pump	0%	100%	0%	2019/20	2020	\$ 21,538	Exclude	Renewal, existing asset assumed to be less than 30 years	7.2%	\$0
Narromine	Pumps replacement/ rehabilitation	Pump	0%	0%	100%	2020/21	2021	\$ 22,076	Exclude	Renewal, existing asset assumed to be less than 30 years	0.0%	\$0
Narromine	Pumps replacement/ rehabilitation	Pump	0%	0%	100%	2021/22	2022	\$ 22,628	Exclude	Renewal, existing asset assumed to be less than 30 years	0.0%	\$0
Narromine	Pumps replacement/ rehabilitation	Pump	0%	100%	0%	2022/23	2023	\$ 23,194	Exclude	Renewal, existing asset assumed to be less than 30 years	7.2%	\$0
Narromine	Replace House Services	Service Line	0%	0%	100%	2019/20	2020	\$ 26,922	Exclude	Reticulation	0.0%	\$0
Narromine	Replace House Services	Service Line	0%	0%	100%	2020/21	2021	\$ 27,595	Exclude	Reticulation	0.0%	\$0
Narromine	Replace House Services	Service Line	0%	0%	100%	2021/22	2022	\$ 28,285	Exclude	Reticulation	0.0%	\$0
Narromine	Replace House Services	Service Line	0%	100%	0%	2022/23	2023	\$ 28,992	Exclude	Reticulation	7.2%	\$0
Narromine	Telemetry Upgrade	Telemetry	0%	0%	100%	2020/21	2021	\$ 100,000	Exclude	Asset is for improved LOS	0.0%	\$0
Narromine	Water Meter Replacement Program	Water Meter	0%	0%	100%	2019/20	2020	\$ 21,538	Exclude	Reticulation	0.0%	\$0
Narromine	Water Meter Replacement Program	Water Meter	0%	0%	100%	2020/21	2021	\$ 22,076	Exclude	Reticulation	0.0%	\$0
Narromine	Water Meter Replacement Program	Water Meter	0%	0%	100%	2021/22	2022	\$ 22,628	Exclude	Reticulation	0.0%	\$0
Narromine	Water Meter Replacement Program	Water Meter	0%	0%	100%	2022/23	2023	\$ 23,194	Exclude	Reticulation	0.0%	\$0
Narromine	Redevelopment of Bores	Bores (renewal)	0%	100%	0%	2019/20	2020	\$ 360,000	Exclude	Renewals, existing assets assumed to be less than 30 years	7.2%	\$0
Narromine	Redundant Bore Remediation	Bores (LOS)	0%	0%	100%	2019/20	2020	\$ 84,000	Exclude	Asset is for improved LOS	0.0%	\$0
Narromine	Highlift Backup Generator	Generator	0%	0%	100%	2019/20	2020	\$ 68,000	Exclude	Asset is for improved LOS	0.0%	\$0
Narromine	7.5 ML/d new water treatment plant	Water Treatment Plant	100%	0%	0%	2021/22	2022	\$ 13,700,000	Include	New works within 10 years	7.2%	\$988,725
Narromine	5 ML town reservoir	Reservoir	100%	0%	0%	2021/22	2022	\$3,000,000	Include	New works within 10 years	7.2%	\$216,509
Narromine	Two trunk mains associated with the new WTP and the reservoi	Trunkmains	100%	0%	0%	2021/22	2022	\$900,000	Include	New works within 10 years	7.2%	\$64.953

Future Assets - Sewerage Capital Works 10 year plan 18-19.3.xlsx, provided by NSC

				CATEGORY	,							
Asset Service Area(s)	Asset Purpose	Asset Details	New Growth Works	Renewal	Improved LOS	Year		Cost stimate	Include in DSP?	Recoverable Proportion	Recoverable Cost	Justification
Narromine		CCTV investigations	0.0%	0.0%	100.0%	2020/21	2021	\$ 220,763	Exclude	0.0%	\$0	Maintenance Item
Narromine		Minor Capital Works	0.0%	100.0%	0.0%	2019/20	2020	\$ 21,538	Exclude	7.2%	\$0	Reticulation
Narromine		Minor Capital Works	0.0%	100.0%	0.0%	2020/21	2021	\$ 22,076	Exclude	7.2%	\$0	Reticulation
Narromine		Minor Capital Works	0.0%	100.0%	0.0%	2021/22	2022	\$ 22,628	Exclude	7.2%	\$0	Reticulation
Narromine		Minor Capital Works	0.0%	100.0%	0.0%	2022/23	2023	\$ 23,194	Exclude	7.2%	\$0	Reticulation
Narromine		Narromine - Resurfacing/Relining of Manholes	0.0%	100.0%	0.0%	2021/22	2022	\$ 226,282	Exclude	7.2%	\$0	Reticulation
Narromine		Rags/Filters and Wet Well Washers	0.0%	100.0%	0.0%	2019/20	2020	\$ 26,922	Exclude	7.2%	\$0	Reticulation
Narromine		Rags/Filters and Wet Well Washers	0.0%	100.0%	0.0%	2020/21	2021	\$ 27,595	Exclude	7.2%	\$0	Reticulation
Narromine		Rags/Filters and Wet Well Washers	0.0%	100.0%	0.0%	2021/22	2022	\$ 28,285	Exclude	7.2%	\$0	Reticulation
Narromine		Rags/Filters and Wet Well Washers	0.0%	100.0%	0.0%	2022/23	2023	\$ 28,992	Exclude	7.2%	\$0	Reticulation
Narromine		Sewer mains replacement/ rehabilitation	0.0%	100.0%	0.0%	2019/20	2020	\$ 215,378	Exclude	7.2%	\$0	Reticulation
Narromine		Sewer mains replacement/ rehabilitation	0.0%	0.0%	0.0%	2020/21	2021	\$ 772,669	Exclude	0.0%	\$0	Reticulation
Narromine		Telemetry upgrade (Narromine and Trangie)	0.0%	0.0%	100.0%	2019/20	2020	\$ 100,000	Exclude	0.0%	\$0	Asset is for improved LOS
Narromine		Pump Replacements - Narromine	0.0%	0.0%	0.0%	2019/20	2020	\$ 53,845	Exclude	0.0%	\$0	Renewal, existing asset assumed to be less than 30 years
Narromine		Pump Replacements - Narromine	0.0%	0.0%	0.0%	2020/21	2021	\$ 55,191	Exclude	0.0%	\$0	Renewal, existing asset assumed to be less than 30 years
Narromine		Pump Replacements - Narromine	0.0%	0.0%	0.0%	2021/22	2022	\$ 56,570	Exclude	0.0%	\$0	Renewal, existing asset assumed to be less than 30 years
Narromine		Pump Replacements - Narromine	0.0%	0.0%	0.0%	2022/23	2023	\$ 57,985	Exclude	0.0%	\$0	Renewal, existing asset assumed to be less than 30 years
Narromine		Pump Stations Upgrades/Relining - Narromine	100.0%	0.0%	0.0%	2022/23	2023	\$ 173,954	Exclude	7.2%	\$0	Renewal, existing asset assumed to be less than 30 years
Narromine		Skypark sewer pump station	100.0%	0.0%	0.0%	2019/20	2020	\$ 200,000	Include	7.2%	\$14,434	New asset required within next 10 years
Narromine		Hanger Development sewer pump station	100.0%	0.0%	0.0%	2019/20	2020	\$ 250,000	Include	7.2%	\$18,042	New asset required within next 10 years
Narromine		Dappo Rd Development sewer pump station	100.0%	0.0%	0.0%	2020/21	2021	\$ 200,000	Include	7.2%	\$14,434	New asset required within next 10 years

## 17 Calculation of the Capital Charge



### Capital Charge Calculation - Water Supply

Year of Calculation

### Assumptions:

DISCOUNT RATE (pa) FOR ASSETS CONSTRUCTED BEFORE 1 JANUARY 1996 : DISCOUNT RATE (pa) FOR ASSETS CONSTRUCTED ON OR AFTER 1 JANUARY 1996 : DISCOUNT RATE (pa) FOR PROPOSED FUTURE ASSETS :

ı	3%
ı	5%
ı	5%

2018/19

		Narromine	
		Recoupable	Annual ET
	Year	Capital	Take-up
		Expenditure	
		(MEERA \$)	(ET)
	Pre 1996	2,396	
	1995/96	2,935	0
	1996/97	0	0
	1997/98	14,543	0
	1998/99	0	0
	1999/00	0	0
	2000/01	0	0
	2001/02	0	0
	2002/03	0	0
	2003/04 2004/05	0	0
	2004/05	0 10,509	0
	2006/07	18,545	0
	2007/08	19,607	0
	2008/09	18,920	0
	2009/10	20,079	0
	2010/11	18,133	0
	2011/12	1,873	0
	2012/13	0	0
	2013/14	0	0
	2014/15	3,753	0
	2015/16	66,097	0
	2016/17	0	0
urrent Ye	2017/18	18,042	0
urrent Ye	2018/19	0 55,715	0 9
	2019/20 2020/21	35,715 866	9
	2021/22	1,270,186	9
	2022/23	0	9
	2023/24	0	9
	2024/25	0	9
	2025/26	0	9
	2026/27	0	9
	2027/28	0	9
	2028/29	0	9
	2029/30	0	9
	2030/31	0	9
	2031/32 2032/33	0 0	9
	2032/33	0	9
	2034/35	0	9
	2035/36	0	9
	2036/37	0	9
	2037/38	0	9
	2038/39	0	9
	2039/40	0	9
	2040/41	0	9
	2041/42	0	9
	2042/43	0	9
	2043/44 2044/45	0 0	9
	2044/45 2045/46	0	9
	2046/47	0	9
	2047/48	0	9
-		-	
	NPV Capital Cost Pre 1996 Assets	2,396	
	NPV Capital Cost Post 1996 Assets	481,417	
	NPV ET Take up @ 3%	89	
	NPV ET Take up @ 5%	44.8	
l.	Capital Charge Pre 1996 Assets (\$/ET)	27	
	Capital Charge Pre 1996 Assets (\$/ET)	10,735	
	Capital Charge (\$/ET)	10,762	
	· · · · · · · · · · · · · · · · · · ·	,	1

### Capital Charge Calculation - Sewerage

#### **Year of Calculation**

#### Assumptions:

DISCOUNT RATE (pa) FOR ASSETS CONSTRUCTED BEFORE 1 JANUARY 1996 :
DISCOUNT RATE (pa) FOR ASSETS CONSTRUCTED ON OR AFTER 1 JANUARY 1996 :
DISCOUNT RATE (pa) FOR PROPOSED FUTURE ASSETS :

		Narromine			
		Recoupable	Annual ET		
	Year	Capital	Take-up		
		Expenditure			
		(MEERA \$)	(ET)		
	Pre 1996	0			
	1995/96	33,034	0		
	1996/97	0	0		
	1997/98	18,153	0		
	1998/99	0	0		
	1999/00	0	0		
	2000/01	0	0		
	2001/02	0	0		
	2002/03	0	0		
	2003/04	0	0		
	2004/05	0	0		
	2005/06	0	0		
	2006/07	380,424	0		
	2007/08	0	0		
	2008/09	4,879	0		
	2009/10	10,578	0		
	2010/11	0	0		
	2011/12	14,810	0		
	2012/13	0	0		
	2013/14	0	0		
	2014/15	0	0		
	2015/16	0	0		
	2016/17	0	0		
	2017/18	0	0		
ent Ye	2018/19	0	0		
	2019/20	32,476	4		
	2020/21	14,434	4		
	2021/22	0	4		
	2022/23	0	4		
	2023/24	0	4		
	2024/25	0	4		
	2025/26	0	4		
	2026/27	0	4		
	2027/28	0	4		
	2028/29	0	4		
	2029/30	0	4		
	2030/31	0	4		
	2031/32	0	4		
	2032/33	0	4		
	2033/34	0	4		
	2034/35	0	4		
	2035/36	0	4		
	2036/37	0	4		
	2037/38	0	4		
	2038/39	0	4		
	2039/40	0	4		
	2040/41	0	4		
	2041/42	0	4		
	2042/43	0	4		
	2043/44	0	4		
	2044/45	0	4		
	2045/46	0	4		
	2046/47	0	4		
	2047/48	0	4		
	pital Cost Pre 1996 Assets	0			
	pital Cost Post 1996 Assets	300,972			
NPV FT	Take up @ 3%	40	1		

40

20

0 15,037

15,037

NPV ET Take up @ 3%

NPV ET Take up @ 5%

Capital Charge (\$/ET)

Capital Charge Pre 1996 Assets (\$/ET) Capital Charge Post 1996 Assets (\$/ET) 2018/19

3% 5% 5%

### 18 Calculation of the Reduction Amount



### **Reduction Amount Calculation - Water Supply**

Year of Calculation 2018/19

DISCOUNT RATE (pa) FOR PROPOSED FUTURE ASSETS:

ANNUAL WATER BILL:

ANNUAL WATER OMA COST:

NET INCOME:

5% \$589 \$371 \$218

TRB and OMA cost are from TBL Water Supply Performance Report 2017-8

Year	Total	New ETs	Cumulative	Net Income from					
	ETs	per Year	New ETs	New ETs (\$/ET)					
2018/19	3,542								
2019/20	3,551	9	9	\$1,929					
2020/21	3,560	9	18	\$3,864					
2021/22	3,569	9	27	\$5,803					
2022/23	3,578	9	36	\$7,747					
2023/24	3,587	9	45	\$9,696					
2024/25	3,596	9	53	\$11,649					
2025/26	3,605	9	62	\$13,608					
2026/27	3,614	9	71	\$15,572					
2027/28	3,623	9	81	\$17,540					
2028/29	3,632	9	90	\$19,513					
2029/30	3,641	9	99	\$21,492					
2030/31	3,650	9	108	\$23,475					
2031/32	3,659	9	117	\$25,463					
2032/33	3,668	9	126	\$27,456					
2033/34	3,678	9	135	\$29,454					
2034/35	3,687	9	144	\$31,457					
2035/36	3,696	9	154	\$33,465					
2036/37	3,705	9	163	\$35,478					
2037/38	3,715	9	172	\$37,497					
2038/39	3,724	9	181	\$39,520					
2039/40	3,733	9	191	\$41,548					
2040/41	3,742	9	200	\$43,581					
2041/42	3,752	9	209	\$45,620					
2042/43	3,761	9	219	\$47,663					
2043/44	3,771	9	228	\$49,712					
2044/45	3,780	9	238	\$51,766					
2045/46	3,789	9	247	\$53,825					
2046/47	3,799	9	257	\$55,889					
2047/48	3,808	9	266	\$57,958					
2048/49	3,818	10	276	\$60,032					
2040/49	3,010	10	210	Ψ00,032					
N	PV new ETs			147					
N	\$380,629								
OTAL NPV REDUCTION AMOUNT CHARGE per ET \$2,590									

### **Reduction Amount Calculation - Sewerage**

Year of Calculation 2018/19

DISCOUNT RATE (pa) FOR PROPOSED FUTURE ASSETS:

ANNUAL SEWERAGE BILL:

ANNUAL SEWERAGE OMA COST:

NET INCOME:

5%	
\$600	
\$400	
\$200	

TRB and OMA costs are from TBL Sewerage Performance Report 2017-18

Year	Total	New ETs	Cumulative	Net Income from	
	ETs	per Year	New ETs	New ETs (\$/ET	
0040/40	4.504				
2018/19	1,581	4	4	ф704	
2019/20	1,585	4	4	\$791	
2020/21	1,589	4	8	\$1,584	
2021/22	1,593	4	12	\$2,380	
2022/23	1,597	4	16	\$3,177	
2023/24	1,601	4	20	\$3,976	
2024/25	1,605	4	24	\$4,777	
2025/26	1,609	4	28	\$5,580	
2026/27	1,613	4	32	\$6,385	
2027/28	1,617	4	36	\$7,192	
2028/29	1,621	4	40	\$8,002	
2029/30	1,625	4	44	\$8,813	
2030/31	1,629	4	48	\$9,626	
2031/32	1,633	4	52	\$10,441	
2032/33	1,637	4	56	\$11,259	
2033/34	1,641	4	60	\$12,078	
2034/35	1,645	4	64	\$12,899	
2035/36	1,650	4	69	\$13,723	
2036/37	1,654	4	73	\$14,548	
2037/38	1,658	4	77	\$15,376	
2038/39	1,662	4	81	\$16,205	
2039/40	1,666	4	85	\$17,037	
2040/41	1,670	4	89	\$17,871	
2041/42	1,675	4	93	\$18,707	
2042/43	1,679	4	98	\$19,545	
2043/44	1,683	4	102	\$20,385	
2044/45	1,687	4	106	\$21,227	
2045/46	1,691	4	110	\$22,071	
2046/47	1,696	4	114	\$22,918	
2047/48	1,700	4	119	\$23,766	
2048/49	1,704	4	123	\$24,617	
	66 \$156,080				
TAL NPV RE	DUCTION AM	OUNT CHARGE	per ET	\$2,380	

## 19 Cross-Subsidy Calculations



#### Cross-Subsidy Calculations

DSP Area	Service Area	Capital Charge for Service Area (\$ per ET)	New ETs	PV of new ETs	Proportion of PV of new ETs in each DSP area		Weighted capital charge for each DSP area (\$ per ET)	Reduction Amount (\$ per ET)	Developer Charge (\$ per ET)	Proposed Developer Charge (\$ per ET)	Weighted average cross- subsidy to developer charge (\$ per ET)
Α	Narromine	10,762	276	147	100.0%	10,762	10,762	2,590	8,172	3,000	5,172

Year	Total ETs	New ETs per year	Annual Cross-subsidy on developer charges (\$000)	PV of annual cross-subsidy on developer charges over 30 years @ 5% (\$000)	Annual bill revenue with NO CROSS SUBSIDY (\$000)	Annual bill revenue WITH CROSS SUBSIDY (\$000)	Additional amount required from annual bills to cover subsidy (\$000)	PV of additional amount from annual bills over 30 years @ 5%	Cross-subsidy from existing customers	PV of cross- subsidy from existing customers
2017/18	3,542		_							
2018/19	3,542	0	0	712	2,086	2,129	43	712	42,899	692,433
2019/20	3,551	9	46		2,091	2,134	43		42,899	
2020/21	3,560	9	46		2,096	2,140	43		42,899	
2021/22	3,569	9	46		2,102	2,145	43		42,899	
2022/23	3,578	9	46		2,107	2,150	43		42,899	
2023/24	3,587	9	46		2,112	2,156	43		42,899	
2024/25	3,596	9	46		2,118	2,161	44		42,899	
2025/26	3,605	9	46		2,123	2,166	44		42,899	
2026/27	3,614	9	47		2,128	2,172	44		42,899	
2027/28	3,623	9	47		2,133	2,177	44		42,899	
2028/29	3,632	9	47		2,139	2,183	44		42,899	
2029/30	3,641	9	47		2,144	2,188	44		42,899	
2030/31	3,650	9	47		2,149	2,194	44		42,899	
2031/32	3,659	9	47		2,155	2,199	44		42,899	
2032/33	3,668	9	47		2,160	2,205	44		42,899	
2033/34	3,678	9	47		2,166	2,210	45		42,899	
2034/35	3,687	9	48		2,171	2,216	45		42,899	
2035/36	3,696	9	48		2,176	2,221	45		42,899	
2036/37	3,705	9	48		2,182	2,227	45		42,899	
2037/38	3,715	9	48		2,187	2,232	45		42,899	
2038/39	3,724	9	48		2,193	2,238	45		42,899	
2039/40	3,733	9	48		2,198	2,244	45		42,899	
2040/41	3,742	9	48		2,204	2,249	45		42,899	
2041/42	3,752	9	48		2,209	2,255	45		42,899	
2042/43	3,761	9	49		2,215	2,260	46		42,899	
2043/44	3,771	9	49		2,220	2,266	46		42,899	
2044/45	3,780	9	49		2,226	2,272	46		42,899	
2045/46	3,789	9	49		2,232	2,277	46		42,899	
2046/47	3,799	9	49		2,237	2,283	46		42,899	
2047/48	3,808	9	49		2,243	2,289	46		42,899	
		<u> </u>							,,,,,	

#### Cross-Subsidy Calculations

		Capital Charge for Service Area (\$ per			Proportion of PV of new	Weighted component of capital charge for each DSP	Weighted capital charge for each	Reduction Amount	Developer Charge	Proposed Developer Charge (\$	Weighted average cross- subsidy to developer
DSP Area	Service Area	ET)	New ETs	PV of new ETs	ETs in each DSP area	area (\$ per ET)	DSP area (\$ per ET)	(\$ per ET)	(\$ per ET)	per ET)	charge (\$ per ET)
A	Narromine	15,037	123	66	100.0%	15,037	15,037	2,380	12,657	3,500	9,157

Annual Sewerage bill - no cross subsidy (\$ per ET)
Annual Sewerage bill - with cross subsidy (\$ per ET)

\$ 600.00 \$ 620.09 Increase in annual bill \$

20.09

3.35%

Year	Total ETs	New ETs per year	Annual Cross-subsidy on developer charges (\$000)	PV of annual cross-subsidy on developer charges over 30 years @ 5% (\$000)	Annual bill revenue with NO CROSS SUBSIDY (\$000)	Annual bill revenue WITH CROSS SUBSIDY (\$000)	Additional amount required from annual bills to cover subsidy (\$000)	PV of additional amount from annual bills over 30 years @ 5%	Cross-subsidy from existing customers	PV of cross-subsidy from existing customers
2017/18	1,581									
2018/19	1,581	0	0	527	949	980	32	527	31.761	512,654
2019/20	1,585	0	0	92.1	951	983	32	02.	31,761	012,001
2020/21	1,589	4	36		953	985			31,761	
2021/22	1,593	4	36		956	988	32		31,761	
2022/23	1,597	4	36		958	990	32		31,761	
2023/24	1,601	4	36		961	993			31,761	
2024/25	1,605	4	37		963	995			31,761	
2025/26	1,609	4	37		965	998			31,761	
2026/27	1,613	4	37		968	1,000			31,761	
2027/28	1,617	4	37		970	1,003			31,761	
2028/29	1,621	4	37		973	1,005			31,761	
2029/30	1,625	4	37		975	1,008	33		31,761	
2030/31	1,629	4	37		977	1,010	33		31,761	
2031/32	1,633	4	37		980	1,013	33		31,761	
2032/33	1,637	4	37		982	1,015	33		31,761	
2033/34	1,641	4	37		985	1,018	33		31,761	
2034/35	1,645	4	37		987	1,020	33		31,761	
2035/36	1,650	4	38		990	1,023	33		31,761	
2036/37	1,654	4	38		992	1,025	33		31,761	
2037/38	1,658	4	38		995	1,028	33		31,761	
2038/39	1,662	4	38		997	1,031	33		31,761	
2039/40	1,666	4	38		1,000	1,033			31,761	
2040/41	1,670	4	38		1,002	1,036			31,761	
2041/42	1,675	4	38		1,005	1,038			31,761	
2042/43	1,679	4	38		1,007	1,041	34		31,761	
2043/44	1,683	4	38		1,010	1,044	34		31,761	
2044/45	1,687	4	38		1,012	1,046			31,761	
2045/46	1,691	4	39		1,015	1,049			31,761	
2046/47	1,696	4	39		1,017	1,051	34		31,761	
2047/48	1,700	4	39		1,020	1,054	34		31,761	
1									l	